## **MPE/iX Intrinsics Reference Manual**

# **HP 3000 MPE/iX Computer Systems**

**Edition 7** 



Manufacturing Part Number: 32650-90875 E0300

U.S.A. March 2000

### **Notice**

The information contained in this document is subject to change without notice.

Hewlett-Packard makes no warranty of any kind with regard to this material, including, but not limited to, the implied warranties of merchantability or fitness for a particular purpose. Hewlett-Packard shall not be liable for errors contained herein or for direct, indirect, special, incidental or consequential damages in connection with the furnishing or use of this material.

Hewlett-Packard assumes no responsibility for the use or reliability of its software on equipment that is not furnished by Hewlett-Packard.

This document contains proprietary information which is protected by copyright. All rights reserved. Reproduction, adaptation, or translation without prior written permission is prohibited, except as allowed under the copyright laws.

## **Restricted Rights Legend**

Use, duplication, or disclosure by the U.S. Government is subject to restrictions as set forth in subparagraph (c) (1) (ii) of the Rights in Technical Data and Computer Software clause at DFARS 252.227-7013. Rights for non-DOD U.S. Government Departments and Agencies are as set forth in FAR 52.227-19 (c) (1,2).

## **Acknowledgments**

UNIX is a registered trademark of The Open Group.

Hewlett-Packard Company 3000 Hanover Street Palo Alto, CA 94304 U.S.A.

© Copyright 1988, 1990, 1992, 2000 by Hewlett-Packard Company

<b>1.</b> l	Introduction
	What Is an Intrinsic?
	What Is an Intrinsic Mechanism?1
2. 1	Intrinsic Use
	Parameters
	Functional Returns2
	Error Handling
	Additional Capabilities Required
3. 1	Intrinsic Tasks
4. (	Command Definitions (ABORTSESS - FCLOSE)
	ABORTSESS4
	ACTIVATE4
	ADJUSTUSLF4
	ALMANAC 5
	ALTDSEG5
	ARITRAP5
	ASCII5
	BEGINLOG5
	BINARY
	CALENDAR
	CATCLOSE
	CATOPEN
	CATREAD
	CAUSEBREAK6
	CLEANUSL
	CLOCK
	CLOSELOG
	COMMAND
	CREATE
	CREATEPROCESS
	CTRANSLATE
	DASCII
	DATELINE
	DBINARY9
	DEBUG9
	DLSIZE9
	DMOVIN9
	DMOVOUT10
	ENDLOG

FATHER. 106 FCHECK 107 FCHECK 107 FCLOSE 1118  5. Command Definitions (FCONTROL - FLOCK)  FCONTROL 124 FDELETE 143 FDEVICECONTROL 144 FERRMSG 165 FFILEINFO 166 FFINDBYKEY 188 FFINDN 190 FGETINFO 192 FGETKEYINFO 200 FINDJCW 202 FINTEXIT 204 FINTSTATE 205 FLABELINFO 207 FLOCK 219  6. Command Definitions (FLUSHLOG-GETUSERMODE)  FLUSHLOG 222 FMTCALENDAR 223 FMTCLOCK 224 FMTDATE 225 FFEADBACKWARD 255 FREADBYKEY 257 FREAD 255 FREADBYKEY 257 FREADC 259 FREADBYKEY 257 FREADC 259 FREADBYKEY 257 FREADBEK 265 FREADBEK 265 FREEDSEG 266 FREEDCGIN 268 FREELATE 269 FREEDOVE 271 FRENAME 272 FRENAME 272 FREENAME 272 FREENAME 271 FRENAME 272 FRENAME 272 FRENAME 2775		EXPANDUSLF
FCLOSE       118         5. Command Definitions (FCONTROL - FLOCK)       124         FCONTROL       124         FDELETE       143         FDEVICECONTROL       144         FERRMSG       166         FFILEINFO       166         FFILDBYKEY       188         FFINDN       190         FGETINFO       192         FGETKEYINFO       200         FINDJCW       202         FINTEXIT       204         FINTSTATE       205         FLABELINFO       207         FLOCK       219         8. Command Definitions (FLUSHLOG-GETUSERMODE)         FUSHLOG       222         FMTCALENDAR       223         FMTCALENDAR       223         FMTCALENDAR       223         FMTCALENDAR       224         FMTDATE       225         FOPEN       226         FPARSE       247         FPOINT       250         FREAD       252         FREADBACKWARD       255         FREADBACK       255         FREADDIR       261         FREADSEEK       265         FREEDSEG       266 <th></th> <th>FATHER</th>		FATHER
5. Command Definitions (FCONTROL - FLOCK)  FCONTROL 124 FDELETE 143 FDEVICECONTROL 144 FERRMSG 165 FFILEINFO 166 FFINDBYKEY 188 FFINDN 190 FGETINFO 192 FGETKEYINFO 200 FINDJCW 202 FINTEXIT 204 FINTSTATE 205 FLABELINFO 207 FLOCK 219  6. Command Definitions (FLUSHLOG-GETUSERMODE)  FUSHLOG 222 FMTCALENDAR 223 FMTCLOCK 224 FMTDATE 225 FMTCALENDAR 225 FFREADBACKWARD 225 FFREAD 255 FREAD 255 FREAD 255 FREAD 255 FREAD 255 FREADBACKWARD 255 FREADBA		FCHECK
FCONTROL       124         FDELETE       143         FDEVICECONTROL       1144         FERRMSG       165         FFILEINFO       166         FFILEINFO       188         FFINDN       190         FGETINFO       192         FGETKEYINFO       200         FINDJCW       202         FINTEXIT       204         FINTSTATE       205         FLABELINFO       207         FLOCK       219         6. Command Definitions (FLUSHLOG-GETUSERMODE)       222         FUSHLOG       222         FMTCALENDAR       223         FMTCLOCK       224         FMTDATE       225         FOPEN       226         FPARSE       247         FPOINT       250         FREAD       252         FREAD       252         FREAD       255         FREAD       255         FREADBEK       265         FREADBEEK       263         FREADBEEK       263         FREEDSEG       266         FREEDOCN       268         FREELOCRIN       268         F		FCLOSE
FCONTROL       124         FDELETE       143         FDEVICECONTROL       1144         FERRMSG       165         FFILEINFO       166         FFILEINFO       188         FFINDN       190         FGETINFO       192         FGETKEYINFO       200         FINDJCW       202         FINTEXIT       204         FINTSTATE       205         FLABELINFO       207         FLOCK       219         6. Command Definitions (FLUSHLOG-GETUSERMODE)       222         FUSHLOG       222         FMTCALENDAR       223         FMTCLOCK       224         FMTDATE       225         FOPEN       226         FPARSE       247         FPOINT       250         FREAD       252         FREAD       252         FREAD       255         FREAD       255         FREADBEK       265         FREADBEEK       263         FREADBEEK       263         FREEDSEG       266         FREEDOCN       268         FREELOCRIN       268         F		
FDELETE       143         FDEVICECONTROL       144         FERRMSG       165         FFILEINFO       166         FFINDBYKEY       188         FFINDN       190         FGETINFO       192         FGETKEYINFO       200         FINDJCW       202         FINTEXIT       204         FINTSTATE       205         FLABELINFO       207         FLOCK       219         6. Command Definitions (FLUSHLOG-GETUSERMODE)       2         FLUSHLOG       222         FMTCALENDAR       223         FMTCLOCK       224         FMTDATE       225         FOPEN       226         FPARSE       247         FPOINT       250         FREAD       252         FREADC       255         FREADBYKEY       257         FREADDIR       261         FREADLABEL       263         FREADSEEK       265         FREEDSEG       266         FREELATE       269         FREMOVE       271         FRENAME       272	5. C	ommand Definitions (FCONTROL - FLOCK)
FDEVICECONTROL       144         FERRMSG       165         FFILEINFO       166         FFINDBYKEY       188         FFINDN       190         FGETINFO       192         FGETKEYINFO       200         FINDJCW       202         FINTEXIT       204         FINTSTATE       205         FLABELINFO       207         FLOCK       219         6. Command Definitions (FLUSHLOG-GETUSERMODE)         FUSHLOG       222         FMTCALENDAR       223         FMTCALENDAR       223         FMTCLOCK       224         FMTDATE       225         FOPEN       226         FPARSE       247         FPOINT       250         FREAD       252         FREADBYKEY       255         FREADBYKEY       255         FREADDIR       261         FREADSEEK       263         FREADSEEK       265         FREEDSEG       266         FREELATE       269         FREELOCRIN       268         FRELOCK       271         FREMOVE       271         FRENA		FCONTROL
FERRMSG       165         FFILEINFO       166         FFINDBYKEY       188         FFINDN       190         FGETINFO       192         FGETKEYINFO       200         FINDJCW       202         FINTEXIT       204         FINTSTATE       205         FLABELINFO       207         FLOCK       219         6. Command Definitions (FLUSHLOG-GETUSERMODE)         FLUSHLOG       222         FMTCALENDAR       223         FMTCLOCK       224         FMTDATE       225         FOPEN       226         FPARSE       247         FPOINT       250         FREAD       252         FREADBACKWARD       255         FREADBL       255         FREADC       259         FREADL       259         FREADL       261         FREADSEEK       263         FREADSEEK       265         FREEDSEG       266         FRELATE       269         FREMOVE       271         FRENAME       272		FDELETE
FFILEINFO       166         FFINDBYKEY       188         FFINDN       190         FGETINFO       192         FGETKEYINFO       200         FINDJCW       202         FINTEXIT       204         FINTSTATE       205         FLABELINFO       207         FLOCK       219         6. Command Definitions (FLUSHLOG-GETUSERMODE)         FUSHLOG       222         FMTCALENDAR       223         FMTCLOCK       224         FMTDATE       225         FOPEN       226         FPARSE       247         FPOINT       250         FREAD       252         FREADBACKWARD       255         FREADBYKEY       255         FREADBLABEL       263         FREADLABEL       263         FREADSEEK       265         FREEDSEG       266         FREELOCRIN       268         FRELATE       269         FREMOVE       271         FRENAME       272		FDEVICECONTROL144
FFINDBYKEY       188         FFINDN       190         FGETINFO       192         FGETKEYINFO       200         FINDJCW       202         FINTEXIT       204         FINTSTATE       205         FLABELINFO       207         FLOCK       219         8. Command Definitions (FLUSHLOG-GETUSERMODE)         FUSHLOG       222         FMTCALENDAR       223         FMTCLOCK       224         FMTDATE       225         FOPEN       226         FPARSE       247         FPOINT       250         FREAD       255         FREADBACKWARD       255         FREADBACKWARD       255         FREADBLABEL       263         FREADLABEL       263         FREADLABEL       263         FREADSEG       266         FREELOCRIN       268         FRELOCRIN       268         FREMOVE       271         FRENAME       272		FERRMSG
FFINDN       190         FGETINFO       192         FGETKEYINFO       200         FINDJCW       202         FINTEXIT       204         FINTSTATE       205         FLABELINFO       207         FLOCK       219         6. Command Definitions (FLUSHLOG-GETUSERMODE)         FLUSHLOG       222         FMTCALENDAR       223         FMTCLOCK       224         FMTDATE       225         FOPEN       226         FPARSE       247         FPOINT       250         FREAD       252         FREADBACKWARD       255         FREADBYKEY       257         FREADLABEL       261         FREADSEEK       265         FREEDSEG       266         FREELOCRIN       268         FRELOTEN       268         FRELOTEN       268         FREMOVE       271         FRENAME       272		FFILEINFO
FGETINFO       192         FGETKEYINFO       200         FINDJCW       202         FINTEXIT       204         FINTSTATE       205         FLABELINFO       207         FLOCK       219         6. Command Definitions (FLUSHLOG-GETUSERMODE)         FLUSHLOG       222         FMTCALENDAR       223         FMTCLOCK       224         FMTDATE       225         FOPEN       226         FPARSE       247         FPOINT       250         FREAD       252         FREADBACKWARD       255         FREADBYKEY       257         FREADC       259         FREADLABEL       261         FREADSEEK       263         FREEDSEG       266         FREEDSEG       266         FREELOCRIN       268         FRELATE       269         FREMOVE       271         FRENAME       272		FFINDBYKEY
FGETKEYINFO       200         FINDJCW       202         FINTEXIT       204         FINTSTATE       205         FLABELINFO       207         FLOCK       219         6. Command Definitions (FLUSHLOG-GETUSERMODE)         FLUSHLOG       222         FMTCALENDAR       223         FMTCLOCK       224         FMTDATE       225         FOPEN       226         FPARSE       247         FPOINT       250         FREAD       252         FREADBACKWARD       255         FREADBACKWARD       255         FREADDIR       261         FREADLABEL       263         FREADLABEL       263         FREEDSEG       266         FREEDSEG       266         FREEDSEG       266         FREELOCRIN       268         FREMOVE       271         FRENAME       272		FFINDN
FINDJCW       202         FINTEXIT       204         FINTSTATE       205         FLABELINFO       207         FLOCK       219         6. Command Definitions (FLUSHLOG-GETUSERMODE)         FLUSHLOG       222         FMTCALENDAR       223         FMTCLOCK       224         FMTDATE       225         FOPEN       226         FPARSE       247         FPOINT       250         FREAD       252         FREADBACKWARD       255         FREADBYKEY       257         FREADDIR       261         FREADLABEL       263         FREADSEEK       263         FREEDSEG       266         FREEDSEG       266         FREELOCRIN       268         FRELATE       269         FREMOVE       271         FRENAME       272		FGETINFO
FINTEXIT       204         FINTSTATE       205         FLABELINFO       207         FLOCK       219         6. Command Definitions (FLUSHLOG-GETUSERMODE)         FLUSHLOG       222         FMTCALENDAR       223         FMTCLOCK       224         FMTDATE       225         FOPEN       226         FPARSE       247         FPOINT       250         FREAD       252         FREADBACKWARD       255         FREADBYKEY       257         FREADL       259         FREADLABEL       261         FREADSEEK       263         FREEDSEG       266         FREELOCRIN       268         FRELATE       269         FREMOVE       271         FRENAME       272		FGETKEYINFO
FINTSTATE       205         FLABELINFO       207         FLOCK       219         6. Command Definitions (FLUSHLOG-GETUSERMODE)         FLUSHLOG       222         FMTCALENDAR       223         FMTCLOCK       224         FMTDATE       225         FOPEN       226         FPARSE       247         FPOINT       250         FREAD       252         FREADBACKWARD       255         FREADBYKEY       257         FREADC       259         FREADLABEL       263         FREADSEEK       263         FREEDSEG       266         FREELOCRIN       268         FRELATE       269         FREMOVE       271         FRENAME       272		FINDJCW
FLABELINFO       207         FLOCK       219         6. Command Definitions (FLUSHLOG-GETUSERMODE)       222         FUSHLOG       222         FMTCALENDAR       223         FMTCLOCK       224         FMTDATE       225         FOPEN       226         FPARSE       247         FPOINT       250         FREAD       252         FREADBACKWARD       255         FREADBYKEY       257         FREADC       259         FREADLABEL       263         FREADSEEK       263         FREEDSEG       266         FREELOCRIN       268         FRELATE       269         FREMOVE       271         FRENAME       272		FINTEXIT
FLOCK       219         6. Command Definitions (FLUSHLOG-GETUSERMODE)       222         FUSHLOG       222         FMTCALENDAR       223         FMTCLOCK       224         FMTDATE       225         FOPEN       226         FPARSE       247         FPOINT       250         FREAD       252         FREADBACKWARD       255         FREADBYKEY       257         FREADC       259         FREADLABEL       263         FREADSEEK       265         FREEDSEG       266         FREELOCRIN       268         FRELATE       269         FREMOVE       271         FRENAME       272		FINTSTATE
6. Command Definitions (FLUSHLOG-GETUSERMODE)         FLUSHLOG       222         FMTCALENDAR       223         FMTCLOCK       224         FMTDATE       225         FOPEN       226         FPARSE       247         FPOINT       250         FREAD       252         FREADBACKWARD       255         FREADBYKEY       257         FREADC       259         FREADLABEL       263         FREADSEEK       265         FREEDSEG       266         FREELOCRIN       268         FRELATE       269         FREMOVE       271         FRENAME       272		FLABELINFO
FLUSHLOG       222         FMTCALENDAR       223         FMTCLOCK       224         FMTDATE       225         FOPEN       226         FPARSE       247         FPOINT       250         FREAD       252         FREADBACKWARD       255         FREADC       259         FREADLABEL       261         FREADLABEL       263         FREEDSEG       266         FREELOCRIN       268         FRELATE       269         FREMOVE       271         FRENAME       272		FLOCK
FLUSHLOG       222         FMTCALENDAR       223         FMTCLOCK       224         FMTDATE       225         FOPEN       226         FPARSE       247         FPOINT       250         FREAD       252         FREADBACKWARD       255         FREADC       259         FREADLABEL       261         FREADLABEL       263         FREEDSEG       266         FREELOCRIN       268         FRELATE       269         FREMOVE       271         FRENAME       272		
FMTCALENDAR       223         FMTCLOCK       224         FMTDATE       225         FOPEN       226         FPARSE       247         FPOINT       250         FREAD       252         FREADBACKWARD       255         FREADBYKEY       257         FREADC       259         FREADDIR       261         FREADLABEL       263         FREADSEEK       265         FREEDSEG       266         FRELOCRIN       268         FRELATE       269         FREMOVE       271         FRENAME       272	6. C	ommand Definitions (FLUSHLOG-GETUSERMODE)
FMTCLOCK       224         FMTDATE       225         FOPEN       226         FPARSE       247         FPOINT       250         FREAD       252         FREADBACKWARD       255         FREADBYKEY       257         FREADC       259         FREADDIR       261         FREADLABEL       263         FREADSEEK       265         FREEDSEG       266         FRELOCRIN       268         FRELATE       269         FREMOVE       271         FRENAME       272		FLUSHLOG
FMTDATE       225         FOPEN       226         FPARSE       247         FPOINT       250         FREAD       252         FREADBACKWARD       255         FREADBYKEY       257         FREADC       259         FREADDIR       261         FREADLABEL       263         FREADSEEK       265         FREEDSEG       266         FREELOCRIN       268         FRELATE       269         FREMOVE       271         FRENAME       272		FMTCALENDAR
FOPEN       226         FPARSE       247         FPOINT       250         FREAD       252         FREADBACKWARD       255         FREADBYKEY       257         FREADC       259         FREADDIR       261         FREADLABEL       263         FREADSEEK       265         FREEDSEG       266         FREELOCRIN       268         FRELATE       269         FREMOVE       271         FRENAME       272		FMTCLOCK
FPARSE       247         FPOINT       250         FREAD       252         FREADBACKWARD       255         FREADBYKEY       257         FREADC       259         FREADDIR       261         FREADLABEL       263         FREADSEEK       265         FREEDSEG       266         FRELATE       268         FRELATE       269         FREMOVE       271         FRENAME       272		FMTDATE
FPOINT       250         FREAD       252         FREADBACKWARD       255         FREADBYKEY       257         FREADC       259         FREADDIR       261         FREADLABEL       263         FREADSEEK       265         FREEDSEG       266         FRELOCRIN       268         FRELATE       269         FREMOVE       271         FRENAME       272		FOPEN
FREAD       252         FREADBACKWARD       255         FREADBYKEY       257         FREADC       259         FREADDIR       261         FREADLABEL       263         FREADSEEK       265         FREEDSEG       266         FRELOCRIN       268         FRELATE       269         FREMOVE       271         FRENAME       272		FPARSE
FREADBACKWARD       255         FREADBYKEY       257         FREADC       259         FREADDIR       261         FREADLABEL       263         FREADSEEK       265         FREEDSEG       266         FRELOCRIN       268         FRELATE       269         FREMOVE       271         FRENAME       272		FPOINT
FREADBYKEY       257         FREADC.       259         FREADDIR       261         FREADLABEL       263         FREADSEEK       265         FREEDSEG       266         FRELOCRIN       268         FRELATE       269         FREMOVE       271         FRENAME       272		FREAD
FREADC.       259         FREADDIR       261         FREADLABEL.       263         FREADSEEK       265         FREEDSEG       266         FRELOCRIN       268         FRELATE.       269         FREMOVE       271         FRENAME       272		FREADBACKWARD
FREADDIR       261         FREADLABEL       263         FREADSEEK       265         FREEDSEG       266         FRELOCRIN       268         FRELATE       269         FREMOVE       271         FRENAME       272		FREADBYKEY
FREADLABEL       263         FREADSEEK       265         FREEDSEG       266         FREELOCRIN       268         FRELATE       269         FREMOVE       271         FRENAME       272		FREADC
FREADSEEK       265         FREEDSEG       266         FREELOCRIN       268         FRELATE       269         FREMOVE       271         FRENAME       272		FREADDIR
FREEDSEG       266         FREELOCRIN       268         FRELATE       269         FREMOVE       271         FRENAME       272		FREADLABEL
FREELOCRIN       268         FRELATE.       269         FREMOVE       271         FRENAME       272		FREADSEEK
FRELATE.       269         FREMOVE       271         FRENAME       272		FREEDSEG
FREMOVE		FREELOCRIN
FRENAME		FRELATE
		FREMOVE
FSETMODE		FRENAME
		FSETMODE

	FSPACE	278
	FUNLOCK	280
	FUPDATE	281
	FWRITE	283
	FWRITEDIR	289
	FWRITELABEL	291
	GENMESSAGE	293
	GETDSEG	297
	GETINFO	299
	GETJCW	301
	GETLOCRIN	302
	GETORIGIN	303
	GETPRIORITY	304
	GETPRIVMODE	306
	GETPROCID	307
	GETPROCINFO	308
	GETUSERMODE	310
7. C	ommand Definitions (HP32208-HPLOACNMPROC)	
	HP32208	312
	HPACDINFO	313
	HPACDPUT	317
	HPCALENDAR	321
	HPCICOMMAND	322
	HPCIDELETEVAR	324
	HPCIGETVAR	325
	HPCIPUTVAR	328
	HPDATECONVERT	331
	HPDATEDIFF	334
	HPDATEFORMAT	335
	HPDATEOFFSET	338
	HPDATEVALIDATE	339
	HPDEBUG	340
	HPDEVCONTROL	342
	HPDEVCREATE	344
	HPENBLTRAP	348
	HPERRDEPTH	351
	HPERRMSG	353
	HPERREAD	356
	HPFADDTOPOINTER	358
	HPFFILLDATA	359
	HPFMOVEDATA	360

	HPFMOVEDATALTOR	62
	HPFMOVEDATARTOL3	64
	HPFIRSTLIBRARY3	66
	HPFMTCALENDAR 3	68
	HPFOPEN	69
	HPFPCONVERT3	98
	HPGETPROCPLABEL	01
	HPLOADCMPROCEDURE 4	03
	HPLOADNMPROC	05
8. (	Command Definitions (HPMERGEEND-LOGSTATUS)	
	HPMERGEEND 4	08
	HPMERGEERRORMESS4	09
	HPMERGEINIT4	11
	HPMERGEOUTPUT4	15
	HPMERGESTAT4	16
	HPMERGETITLE	18
	HPMYFILE	19
	HPMYPROGRAM	21
	HPPIPE	23
	HPRESETDUMP4	25
	HPSELECT	
	HPSETCCODE4	30
	HPSETDUMP	
	HPSORTEND 4	33
	HPSORTERRORMESS4	35
	HPSORTINIT 4	36
	HPSORTINPUT4	40
	HPSORTOUTPUT4	41
	HPSORTSTAT4	42
	HPSORTTITLE	44
	HPSWITCHTOCM	45
	HPSWTONMNAME	
	HPSWTONMPLABEL	
	HPUNLOADCMPROCEDURE	51
	HPVOLINFO4	
	INITUSLF	71
	IODONTWAIT4	73
	IOWAIT	
	JOBINFO4	
	KILL4	
		21

	LOCKGLORIN	6
	LOCKLOCRIN	8
	LOCRINOWNER	0
	LOGINFO49	1
	LOGSTATUS49	13
9.	Command Definitions (MAIL-PUTJCW)	
	MAIL49	
	MERGEEND	
	MERGEERRORMESS	
	MERGEINIT50	
	MERGEOUTPUT50	
	MERGESTAT50	15
	MERGETITLE50	16
	MYCOMMAND50	17
	NLAPPEND51	. 1
	NLCOLLATE51	2
	NLCOLLATE251	4
	NLCONVCLOCK	6
	NLCONVCUSTDATE51	8
	NLCONVNUM	20
	NLFINDSTR52	23
	NLFMTCALENDAR52	25
	NLFMTCLOCK52	27
	NLFMTCUSTDATE52	29
	NLFMTDATE53	31
	NLFMTLONGCAL53	3
	NLFMTNUM	35
	NLGETLANG53	39
	NLINFO54	1
	NLJUDGE54	18
	NLKEYCOMPARE55	60
	NLMATCH	2
	NLMATCHINIT	63
	NLNUMSPEC55	6
	NLREPCHAR55	8
	NLSCANMOVE56	60
	NLSUBSTR56	
	NLSWITCHBUF56	
	NLTRANSLATE56	
	OPENLOG57	0
	PAUSE 57	

	PRINT	573
	PRINTFILEINFO	574
	PRINTOP	575
	PRINTOPREPLY	576
	PROCINFO	578
	PROCTIME	584
	PUTJCW	585
10.	Command Definitions (QUIT-ZSIZE)	
	QUIT	588
	QUITPROG	589
	READ	590
	READX	592
	RECEIVEMAIL	594
	RESETCONTROL	596
	RESETDUMP	597
	SEARCH	598
	SENDMAIL	600
	SETDUMP	602
	SETJCW	604
	SORTEND	605
	SORTERRORMESS	606
	SORTINIT	607
	SORTINPUT	611
	SORTOUTPUT	612
	SORTSTAT	613
	SORTTITLE	614
	STACKDUMP	615
	STARTSESS	617
	SUSPEND	621
	SWITCHDB	623
	TERMINATE	624
	TIMER	625
	UNLOADPROC	626
	UNLOCKGLORIN	627
	UNLOCKLOCRIN	628
	WHO	629
	WRITELOG	632
	XARITRAP	634
	XCONTRAP	638
	XLIBTRAP	640
	XSYSTRAP	641

ZSIZE																												ß	1	9
	 	 •	 •	 •	 •		•	 	•	•		•	 		•	•		•	 •			•	•	 		 •	•	. υ	4	۵

Contents			
Contents			

## **Tables**

Table 2-1 Mnemonic Descriptions	21
Table 2-2 Data Type Mappings	22
Table 2-3 Condition Code Descriptions	25
Table 2-4 Status.subsys Parameter Identifiers	26
Table 2-5 Status.info Parameter Identifiers	28
Table 2-6 Additional Capabilities Required	
Table 3-1 Accessing Files	33
Table 3-2 Accessing Command Interpreter Features	35
Table 3-3 Managing Processes	35
Table 3-4 Managing Resources	36
Table 3-5 Programming for Localization	36
Table 3-6 Managing Message Catalogs	37
Table 3-7 Converting Data Types	38
Table 3-8 Sorting and Merging Data	38
Table 3-9 Handling Traps	
Table 3-10 Managing Logging Facilities	39
Table 3-11 Debugging Applications	39
Table 3-12 Obtaining Device Information	39
Table 3-13 Programming in Privileged mode	40
Table 3-14 Managing USL Files	40
Table 3-15 Managing Data Segments	40
Table 3-16 Changing Stack Size	40
Table 3-17 Programming Switch	40
Table 3-18 Controlling Asynchronous Devices	41
Table 5-1 FDEVICECONTROL Control Code 192 Values	162
Table 5-2 FFILEINFO Itemnum/Item Values	166
Table 5-3 FFILEINFO File Codes	
Table 5-4 Foption Bit Summary FOPEN FOPTIONS	185
Table 5-5 Aoption Bit Summary FOPEN AOPTIONS	186
Table 5-6 FLABELINFO Itemnum/Item Values	
Table 6-1 FOPEN/HPFOPEN Parameter Equivalents	244
Table 6-2 Carriage Control Directives	284
Table 7-1 HPACDINFO Itemnum1/Item1 Values	314
Table 7-2 HPACDINFO Itemnum2/Item2 Values	314
Table 7-3 HPACDPUT Itemnum1/Item1 Values	318
Table 7-4 HPACDPUT Itemnum2/Item2 Values	319
Table 7-5 HPCIGETVAR Itemnum/Item Values	326
Table 7-6 HPCIPUTVAR Itemnum/Item Values	329
Table 7-7 HPCIPUTVAR itemnum 14 with item values	330

## **Tables**

Table 7-8 Supported Date Formats	332
Table 7-9 Format Specification Strings	335
Table 7-10 Valid Characters for Punctuation	336
Table 7-11 HPDEBUG Itemnum/Item Value	341
Table 7-12 HPDEVCREATE Keywords/keyvalues	345
Table 8-1 Information Returned	459
Table 8-2 Variable Conventions	468
Table 9-1 PROCINFO Error1, Error2 Values	578
Table 9-2 PROCINFO Itemnum/Item Values	579

## **Preface**

MPE/iX, Multiprogramming Executive with Integrated POSIX, is the latest in a series of forward-compatible operating systems for the HP 3000 line of computers.

In HP documentation and in talking with HP 3000 users, you will encounter references to MPE XL, the direct predecessor of MPE/iX. MPE/iX is a superset of MPE XL. All programs written for MPE XL will run without change under MPE/iX You can continue to use MPE XL system documentation, although it may not refer to features added to the operating system to support POSIX (for example, hierarchical directories).

Finally, you may encounter references to MPE V, which is the operating system for HP 3000s, not based on PA-RISC architecture. MPE V software can be run on the PA-RISC (Series 900) HP 3000s in what is known as <code>compatibility mode</code>.

## 1 Introduction

Many programs use procedures or subroutines to handle recurring tasks. In the MPE/iX operating system many of these tasks are performed by a set of system procedures called intrinsics. Intrinsics are available to any process which has the capabilities required to call the intrinsic.

The tasks that intrinsics handle include:

- Accessing and altering files
- Requesting various utility functions
- Accessing system resources
- Manipulating and managing processes and system resources
- Returning values to a caller through the use of parameters or functional returns

Intrinsics are no different from procedures that you would write for yourself, except that the details of performing a task are invisible.

Chapter 1 15

### What Is an Intrinsic?

The term intrinsic refers to any external system or subsystem. However, under MPE/iX this term has a more specific meaning. To qualify as a true Hewlett-Packard documented and user-callable intrinsic, it must meet the following criteria:

- An intrinsic is a Hewlett-Packard supported external interface to an operating system or subsystem service.
- An intrinsic performs type and bounds checks on parameter values before it uses them, thus protecting the operating system and the user from one another.
- An intrinsic is documented in a Hewlett-Packard manual.
- If an intrinsic is enhanced, its interface, capabilities, and feature set remain backward compatible.
- A process may call an intrinsic from any Hewlett-Packard supported programming language.
- An intrinsic differs from other system library procedures

Hewlett-Packard subsystems and applications can also provide interfaces that meet the definition of an intrinsic. Refer to the *MPE/iX Documentation Guide* for further information.

**NOTE** You can define routines for access as if they were intrinsics and place them in new or existing intrinsic files and libraries.

#### What Is an Intrinsic Mechanism?

The MPE/iX intrinsics mechanism provides flexible and convenient access to intrinsic routines from various languages. When an external routine is designated as an intrinsic, the compiler uses the intrinsics mechanism to determine how to invoke the routine correctly. For example, a compiler receives information about the number of parameters, the type of each parameter, and the functional return type (if applicable) and does the following:

- · Provides a consistent intrinsic interface
- Reduces the burden and error potential of coding multiple external procedure declarations with all the parameters and type declarations required in some languages
- Ensures proper data type conversion
- Verifies proper data alignment
- · Provides proper indirect address references to data
- Generates proper reference parameter addresses
- Assigns values to default parameters and correctly resolves optional parameters omitted at the end of an intrinsic call
- Provides parameter checking for languages that have no mechanism for detailed external declarations
- Permits inter-language calls that may not be possible within a particular programming language
- Provides name translation for case-insensitive languages
- Allows future extension without requiring source code changes

For example, Pascal/XL requires a detailed routine header for all external routines, and all calls to a routine must adhere to strict typing constraints. However, by designating a routine as an intrinsic, the compiler uses the intrinsics mechanism to determine how to call the routine which permits removal of the detailed routine header and relaxes the strict typing constraints.

Since the type information, stored in the intrinsic mechanism, is in language-independent form, you can pass parameters of any type that conform functionally to the types expected by the intrinsic. This allows convenient and flexible access to system intrinsics through the intrinsics mechanism.

NOTE You can define routines for access as if they were intrinsics and place them in new or existing intrinsic files and libraries.

Chapter 1 17

### Introduction

What Is an Intrinsic Mechanism?

## 2 Intrinsic Use

You invoke an intrinsic by calling it explicitly from within a program, subprogram, or procedure. All system intrinsics are treated as external procedures by user programs and the intrinsics mechanism facilitates the declaration.

To call an intrinsic, you must know the following information:

- · The number of parameters and whether any are optional
- The data type of each parameter and whether parameters are passed by value or reference
- The calling sequence or order of the parameters
- The functional return value, if applicable

#### **Parameters**

Intrinsic parameters can be input, output, or input/output (I/O) parameters:

- Input parameters pass values into the intrinsic routine.
- Output parameters return values from the intrinsic routine to the calling routine.
- I/O parameters pass values into and return values from the intrinsic routine.

#### **Parameter Declarations**

Parameters are passed to an intrinsic either by value or by reference, depending on how the parameter is declared. When a parameter is passed by reference, its address in the caller's data area is made available to the called procedure. When a parameter is passed by value, the called procedure receives a private copy of the actual data value. If the called procedure changes the private copy, the corresponding value in the calling routine remains unchanged.

Parameters can be either a literal value or a variable; however, only variables can be passed to reference parameters.

A process must call intrinsic parameters in the exact calling sequence (order) specified in the syntax statement and must separate them by commas. For example, write a call to the CLOSELOG intrinsic as follows:

```
CLOSELOG(ACCESS, 0, 0);
```

You must represent optional intrinsic parameters if they are missing. To indicate a missing parameter within the parameter list, omit the parameter, but retain the preceding commas. For example, write a call to the FOPEN intrinsic and omit the second (optional) parameter as follows:

```
FILENUM:=FOPEN(MYFILE,,3);
```

If you omit the first parameter from a list, indicate this by following the left parenthesis with a comma ((,,). If you omit one or more parameters from the end of a list, indicate this by following the last parameter with the right parenthesis; no commas are required.

**NOTE** 

When a process calls an intrinsic with no parameters from C/XL, follow the intrinsic name with an empty pair of parentheses (( )).

## **Parameter Alignment**

For programs running under MPE V and in compatability mode (CM), parameters are passed by word address, which automatically enforces parameter alignment.

For programs running in native mode (NM), byte addressing is used for all parameters. As a result, it is possible to pass a 16-bit or 32-bit parameter that is not 16-bit or 32-bit aligned. Unless explicitly stated in the parameter description, native mode programs do not impose alignment requirements.

#### **Parameter Bit Settings**

In some intrinsic calls, a process passes input parameters to the intrinsic as words whose individual bits or fields of bits signify functions or options. In cases where bits within a word are described as reserved for the operating system, set those bits to zero. This ensures the compatibility of your current program with future releases of the operating system.

In some intrinsic calls, an intrinsic passes output parameters to words referenced by a calling program. In cases where bits within a word are described as reserved for the operating system, the system sets them to zero unless otherwise noted.

#### **Syntax Statement Mnemonics**

An intrinsic's syntax statement contains the calling sequence, or order, of the parameters, indicates whether a parameter is required or optional, and specifies the parameter type. Syntax statements have the following format:

```
I16V U16V
ACTIVATE(pin,allow);
```

Required parameters, such as pin in the example above, appear in boldface italics. Optional parameters, such as allow, are shown in italics. The mnemonics that appear over the parameters indicate their type and whether they are passed by reference, which is the default, and is not marked, or by value. (In the example, the mnemonics for both parameters have a V, which indicates that they are passed by value.)

The next table lists the mnemonics used in intrinsic syntax statements and their meanings.

**Table 2-1. Mnemonic Descriptions** 

Mnemonic	Meaning
А	Array
В	Boolean
С	Character
CA	Character Array
116	16-bit signed integer
132	32-bit signed integer
164	64-bit signed integer
I*	32-bit signed integer (NM) or 16-bit signed integer (CM)
LA	Logical array
O-P	Option privileged (privileged mode (PM) capability)
REC	Record
R32	32-bit real number

**Table 2-1. Mnemonic Descriptions** 

Mnemonic	Meaning
R64	64-bit real number
UDS	User-defined structure
U16	16-bit unsigned integer
U32	32-bit unsigned integer
U64	64-bit unsigned integer
V	Passed by value
@32	32-bit address
@64	64-bit address
@*	32-bit address (NM) or 16-bit address (CM)
*	Type varies

### **Itemnum and Item Pair Options**

Some intrinsics allow multiple <code>itemnum</code>, <code>item</code> pairs to be passed to define one or more options. The <code>itemnum</code> parameter is usually an integer value that the intrinsic uses to define the meaning and the expected data type of the value passed or returned in the corresponding <code>item</code> parameter.

An *itemnum* cannot be passed without its corresponding *item* value. The only exception is when a special value is passed in the last *itemnum* to indicate the end of the *itemnum*, *item* list; in this case, an accompanying *item* is not required.

## **Data Type Mappings**

Table 2-2. maps generic data types to possible implementations in programming languages supported by the operating system. The mnemonics associated with the generic types appear in parentheses. For more information on calling intrinsics from these languages, refer to the appropriate language reference manual.

NOTE	The IEEE floating-point standard is the default real format for the 900 Series
	Hewlett-Packard 3000 computers.

**Table 2-2. Data Type Mappings** 

Generic Type	COBOL II/XL	FORTRAN 77/XL	Pascal/XL	C & C/XL
16-bit signed integer (I16)	PIC S9(1) - S9(4) BINARY SYNC	Integer*2	SHORTINT or any 16-bit subrange	SHORTINT

Table 2-2. Data Type Mappings

Generic Type	COBOL II/XL	FORTRAN 77/XL	Pascal/XL	C & C/XL
32-bit signed integer (I32)	PIC S9(5) - S9(9) BINARY SYNC	Integer or integer*4	Integer or any 32-bit subrange	32-bit
64-bit signed integer (I64)	PIC S9(10) - S9(18) BINARY SYNC	N/A	LONGINT	N/A
16-bit unsigned integer (U16)	PIC S9(1) - S9(4) BINARY SYNC	Integer*2	065535 or any 16-bit subrange	Unsigned short
32-bit unsigned integer (U32)	PIC S9(5) - S9(9) BINARY SYNC	Integer or integer*4	Any 32-bit subrange	Unsigned integer
64-bit unsigned integer (U64)	PIC S9(10) - S9(18) BINARY SYNC	N/A	N/A	N/A
32-bit real (R32)	N/A	Real or real*4	Real	Float
64-bit real (R64)	N/A	Double precision or real*8	Long real	Double
Boolean (B)	Group item	Logical*2	Boolean	SHORTINT
Character (C)	USAGE DISPLAY or group item	Character	Char	Unsigned character or character
32-bit address (@32)	PIC S9(5) - S9(9) BINARY SYNC	Integer or integer*4	LOCALANYPTR or any normal pointer type	Pointer
64-bit address (@64)	PIC S9(10) - S9(18) BINARY SYNC	N/A	GLOBALANYPTR or any pointer type declared with the \$EXTNADDR compiler directive	Long pointer
Array (A)	USAGE DISPLAY or group item	Equivalent array type	Array (any type)	Array (any type)
Record (REC)	USAGE DISPLAY or group item	Array type	Record (any type)	Struct (any type)
User-defined structure (UDS)				

#### **Functional Returns**

Certain intrinsics return a value to the calling program in functional returns. These routines return a specified value type (for example, 16-bit signed integer, character, or 64-bit real) in its name.

Functional returns are declared in an assignment statement, where the value returned is assigned to some variable of the same type as the functional return. The symbol := is the assignment operator that is "assigned the value of" or "receives the value of". The variable receiving the functional return appears on the left-hand side of the assignment operator, while the call to the intrinsic with a functional return appears on the right-hand side.

For example, an intrinsic call description format for functional returns appears below with the READ intrinsic, which returns to a 16-bit signed integer indicating the length of the input read. The data type of each variable is signified by a mnemonic above the variable name:

```
I16     U16A     I16V
length:=READ(message,expected);
```

The READ intrinsic is read as a 16-bit signed integer procedure, where message is a required 16-bit unsigned integer array passed by reference and expected is a required 16-bit integer passed by value.

Other expressions that can contain calls to an intrinsic with a functional return can appear in an output statement, the parameter list of a procedure, or a conditional statement. Refer to the individual programmer's language and reference manuals for details on functional returns.

## **Error Handling**

Three types of errors can occur when an intrinsic is executed:

- Condition code errors. Such errors are generally recoverable since control returns to the calling program. The operating system maintains condition codes to provide backward compatibility with previous (MPE V/E-based) operating systems.
- Status parameter errors. When you include the <code>status</code> parameter in the intrinsic call, it returns status information to the calling routine. For some intrinsics, both the condition code and the special status parameter can return information; other intrinsics use only one of these to return information.
- Abort errors. Such errors occur when a calling program passes illegal parameters to an
  intrinsic or does not have the required capability for the intrinsic. An abort error
  terminates the process.

#### **Condition Code Errors**

Some intrinsics have an associated condition code. A condition code is a temporary value providing information about what happened during execution. The condition code is affected by many intrinsics and should be checked immediately upon return from an intrinsic.

A condition code has three possible values (CCG, CCL, or CCE) and has the general meaning as indicated in Table 2-3. Specific meanings are listed under the individual intrinsic called.

Value	Condition Code	Description
0	CCG (>)	Condition Code Greater Than. A warning or special condition occurred but may not have affected the execution of the request. (For example, the request was executed, but default values were assumed as intrinsic call parameters.)
1	CCL (<)	Condition Code Less Than. The request was not granted, but the error condition may be recoverable.
2	CCE (=)	Condition Code Equal. Generally indicates that the request was granted.

#### **Status Parameter Errors**

Some intrinsics use the status parameter to return information on the status of the intrinsic call. This parameter is a native mode (NM) implementation of the condition code feature with extended capabilities. The status parameter is a 32-bit signed integer value passed by reference.

NOTE	It is good programming practice to specify the <i>status</i> parameter and check its value after an intrinsic call. If an error or warning condition is
	encountered and the <i>status</i> parameter was not specified, the intrinsic causes the calling process to abort.

The status parameter is read in two 16-bit fields:

Biots	Value/Meaning
16:16	${\it status.subsys}$ : identifies the subsystem that initiated the error or warning.
0:16	status.info: identifies the type of error or warning. Refer to each intrinsic for possible values.

and represent the possible values returned by the  ${\it status}$  parameter.

**Table 2-4. Status.subsys Parameter Identifiers** 

Subsystem ID	Subsystem
0	Successful (no errors)
9	CM Loader
098	System Aborts
100	Switch
101	Memory Manager
102	Process Manager
103	Stack Unwind
104	NM Loader
107	Virtual Space Management
108	Table Management
110	Clock/Timer Manager
111	High-Level I/O
113	Low-Level I/O
114	HP-IO Channel Manager
116	HP-IB Adapter Manager
121	CS80 Disk Manager
122	Port (IPC) Facility
123	Dispatcher
127	CIPER Device Manager

**Table 2-4. Status.subsys Parameter Identifiers** 

Subsystem ID	Subsystem
128	Terminal I/O Manager for Logging
130	Page Printer Device Manager
133	Measurement Interface
143	File System
145	Secondary Storage Management
151	Transaction Management
153	File System Label Management
154	CM Support Routines
155	Job and Session
158	Break Handling
161	Command Interpreter
165	Debug Low-Level Breakpoint Management
169	CM Debugger
185	File System Storage Management
187	Error Management
188	CM Emulator, Translator, OCT
193	Floating-Point Conversion
195	Hewlett-Packard SORT
196	Hewlett-Packard MERGE
198	Eagle A-MUX Device Manager
200	U-Code Trap Handler
201	Data Communication Buffer Manager
206	System Logging
213	I/O Services
221	Intrinsic Aborts
222	Intrinsic Names

Table 2-5. Status.info Parameter Identifiers

Value	Description
0	Normal
<0	Indicates an error condition
>0	Indicates a warning condition

#### **Abort Errors**

Software traps are interrupts generated by software events in which the operating system interrupts the normal flow of a process' execution. Some intrinsics generate a software trap when they detect certain error conditions. Normally, if an intrinsic causes a trap, the system trap handler aborts the user program. However, you can write a procedure to handle abort errors and use it in place of the default system trap handler, which will permit recovery from errors in certain cases. For more information on handling traps, refer to *Trap Handling Programmer's Guide*.

When a program is aborted in a batch job, the operating system removes the job from the system unless you precede the command that caused the error with a CONTINUE command. If the program is aborted in an interactive session, the system returns control to the parent process.

## **Additional Capabilities Required**

Most system intrinsics do not require additional capabilities to access operating system features. However, if an intrinsic requires the operating system to check for an additional capability at program load and/or run time, that capability must be assigned prior to running the program.

Table 2-6. lists additional capabilities and the assignments required by some intrinsics.

#### **NOTE**

A system manager or account manager must assign the capabilities to the group where the program file resides or to the user running the program. You must assign PH, DS, MR, and PM capabilities to the program file at link time using the <code>caplist</code> parameter of the <code>LINK</code> command.

**Table 2-6. Additional Capabilities Required** 

Capability Required	Assignment To
Data segment management (DS)	The program file and the group in which that file resides
User logging (LG)	The user running the program
Multiple RIN (MR)	The program file and the group in which that file resides
Nonshareable device (ND)	The user running the program
System supervisor (OP)	The user running the program
Process handling (PH)	The program file and the group in which that file resides
Privileged mode (PM)	The program file and the group in which that file resides
Programmatic sessions (PS)	The user running the program

The operating system performs two capability checks prior to executing the program. The checks must succeed before the program can run:

- At load time, the file system checks the user capability list against the account-level, group-level, and file-level security provisions for the program file and all referenced executable library (XL) files.
- At load time, the loader checks the program file's capability list against the capability list for the group in which the program file resides. If the program is located in a temporary file, the loader checks the program file's capability list against the capability list for the user who is running the program. In this case, the capability must be assigned to the user in addition to (or instead of) the group.

A third capability check occurs at run time when the program executes the code of an intrinsic that requires a capability. The intrinsic checks either the program file (for DS, MR, ND, PH, or PM) or the user (for LG, OP, or PS). If the operating system does not find the correct capability, the program aborts.

The operating system optional capabilities, and what they allow you to do, are explained below.

### **DS** Capability

The data segment management (DS) capability allows you to create and access extra data segments from processes during a job or session.

### **LG Capability**

The user logging (LG) capability provides a flexible transaction-logging capability that allows you to record additions and modifications to your database and subsystem files on either tape or disk. If the database is lost, the logging tape or disk file facilitates recovery of the lost transactions.

### **MR Capability**

The multiple resource identification number (MR) capability allows you to simultaneously lock as many global resource identification numbers (RINs) as desired.

### **ND Capability**

The nonshareable device (ND) capability allows you to use devices other than terminals, discs, and spooled devices (except for the standard job/session input and list devices). If the device is nonspooled, the user has absolute control of the device.

### **OP Capability**

The system supervisor (OP) capability allows you to optimize the performance of the system and to record additions and modifications to your databases and subsystem files.

## **PH Capability**

The process handling (PH) capability allows you to do the following programmatically:

- Create and delete processes
- Activate and suspend processes
- Send mail between processes
- Change process scheduling
- Get existing process information

### **PM Capability**

The privileged mode (PM) capability allows you to access all operating system routines and data structures. The operating system protects privileged users from executing at the same privilege level as the operating system. This prevents privileged users from accessing certain instructions used by the operating system to control the hardware. There are two ways to acquire privileged mode:

- If the routine should always run in privileged mode, use the execution-privilege option of the appropriate compiler and designate the execution level as 2. (Refer to your programming language reference manual for more details.)
- If the routine requires privileged mode only on a selective basis, it is safer to obtain an execution level of 2 only where necessary. To do this, invoke the GETPRIVMODE intrinsic.

#### **CAUTION**

The normal checks and limitations that apply to standard users are bypassed in privileged mode. A privileged mode program can destroy file integrity and the operating system software. Hewlett-Packard will investigate and attempt to resolve problems resulting from the use of privileged mode code. This service, which is not provided under the standard service contract, is available on a time and materials billing basis. Hewlett-Packard will not support, correct, or attend to any modification of the operating system software.

### **PS Capability**

Programmatic sessions (PS) capability allows programmatic creation of sessions on any terminal on the system.

### Intrinsic Use

**Additional Capabilities Required** 

## 3 Intrinsic Tasks

This chapter is a quick reference for locating intrinsics that perform designated tasks. Table 3-1. through Table 3-18. describe the general task, a subtask to the general task, and the intrinsic associated with it. The general task is, in most cases, the title of a programmer's guide and the subtasks correlate to chapters within that programmer's guide. For information about the intrinsic specifically, refer to the later chapters of this manual. For information about the use of an intrinsic, refer to the specified programmer's guide.

#### The tasks covered are:

- Accessing Files (Table 3-1. on page 33).
- Accessing Command Interpreter Features (Table 3-1. on page 33).
- Managing Processes (Table 3-3. on page 35).
- Managing Resources and System Information (Table 3-4. on page 36).
- Programming for Localization (Table 3-5. on page 36).
- Managing Message Catalogs (Table 3-6. on page 37).
- Converting Data Types (Table 3-8. on page 38).
- Sorting and Merging Data (Table 3-8. on page 38).
- Handling Traps (Table 3-9. on page 39).
- Managing Logging Facilities (Table 3-10. on page 39).
- Debugging Applications (Table 3-11. on page 39).
- Obtaining Device Information (Table 3-12. on page 39)
- Programming in Privileged mode (Table 3-13. on page 40).
- Managing USL Files (Table 3-14. on page 40).
- Managing Data Segments (Table 3-15. on page 40).
- Changing Stack Size (Table 3-16. on page 40).
- Programming Switch (Table 3-17. on page 40).
- Controlling Asynchronous Devices (Table 3-18. on page 41).

#### **Table 3-1. Accessing Files**

Function	Intrinsic	Manual
Opening a file	FOPEN FPARSE HPFOPEN	Accessing Files Programmer's Guide
Closing a File	FCLOSE	Accessing Files Programmer's Guide

Chapter 3 33

**Table 3-1. Accessing Files** 

Function	Intrinsic	Manual
Writing data to a file	FDEVICECONTROL FSETMODE FUPDATE FWRITE FWRITEDIR FWRITELABEL PRINT PRINTOP PRINTOPREPLY	Accessing Files Programmer's Guide
Reading data from a file	FREAD FREADBACKWARD FREADDIR FREADSEEK FSETMODE READ READX	Accessing Files Programmer's Guide
Controlling record pointer movement	FCONTROL FPOINT FSPACE	Accessing Files Programmer's Guide
Accessing a mapped file	HPFOPEN HPFMOVEDATA HPFADDTOPOINTER HPFMOVEDATALTOR HPFMOVEDATARTOL HPFFILLDATA	Accessing Files Programmer's Guide
Sharing a file	FOPEN FLOCK FUNLOCK HPFOPEN	Accessing Files Programmer's Guide
Maintaining file security	FOPEN HPFOPEN HPACDINFO HPACDPUT	Accessing Files Programmer's Guide No manual No manual
Getting file information	FCHECK FERRMSG FFILEINFO FGETINFO FLABELINFO FRELATE FRENAME	Accessing Files Programmer's Guide

**Table 3-1. Accessing Files** 

Function	Intrinsic	Manual
Error Checking	HPERRDEPTH HPERRREAD HPERRMSG PRINTFILEINFO	Accessing Files Programmer's Guide
Accessing an RIO file	FOPEN FDELETE FREAD FWRITE HPFOPEN	Accessing Files Programmer's Guide

**Table 3-2. Accessing Command Interpreter Features** 

Function	Intrinsic	Manual
Using commands programmatically	COMMAND HPCICOMMAND	Command Interpreter Access and Variables Programmer's Guide
Controlling variables	HPCIDELETEVAR HPCIGETVAR HPCIPUTVAR	Command Interpreter Access and Variables Programmer's Guide
Controlling job control words (JCWs)	FINDJCW GETJCW PUTJCW SETJCW	Command Interpreter Access and Variables Programmer's Guide
Identifying Parameter Input	MYCOMMAND SEARCH	Command Interpreter Access and Variables Programmer's Guide

**Table 3-3. Managing Processes** 

Function	Intrinsic	Manual
Activating a Process	ACTIVATE	Interprocess Communication Programmer's Guide
Deactivating/Suspend ing a Process	ABORTSESS CAUSEBREAK IODONTWAIT IOWAIT KILL PAUSE PROCINFO PROCTIME QUIT QUITPROG STARTSESS SUSPEND TERMINATE	Interprocess Communication Programmer's Guide

Chapter 3 35

**Table 3-3. Managing Processes** 

Function	Intrinsic	Manual
Creating a Process	CREATE CREATEPROCESS	Interprocess Communication Programmer's Guide
Obtaining Process Information	FATHER GETINFO GETORIGIN GETPRIORITY GETPROCID GETPROCINFO JOBINFO	Interprocess Communication Programmer's Guide
Obtaining Mail Information	MAIL RECEIVEMAIL SENDMAIL	Interprocess Communication Programmer's Guide

**Table 3-4. Managing Resources** 

Function	Intrinsic	Manual
Managing Global RINs	LOCKGLORIN UNLOCKGLORIN	Resource Management Programmer's Guide
Managing Local RINs	FREELOCRIN GETLOCRIN LOCKLOCRIN LOCRINOWNER UNLOCKLOCRIN	Resource Management Programmer's Guide
	HPFIRSTLIBRARY HPGETPROCLABEL HPMYFILE HPMYPROGRAM	Resource Management Programmer's Guide

## **Table 3-5. Programming for Localization**

Function	Intrinsic	Manual
Retrieving	ALMANAC	Native Language Programmer's Guide
information	NLGETLANG	
	NLINFO	

**Table 3-5. Programming for Localization** 

Function	Intrinsic	Manual
Handling characters	NLCOLLATE NLFINDSTR NLJUDGE NLKEYCOMPARE NLMATCH NLMATCHINIT NLREPCHAR NLSCANMOVE NLSUBSTR NLSWITCHBUF NLTRANSLATE	Native Language Programmer's Guide
Formatting time and date	NLCONVCLOCK NLCONVCUSTDATE NLFMTCALENDAR NLFMTCLOCK NLFMTCUSTDATE NLFMTDATE NLFMTDATE	Native Language Programmer's Guide
Formatting numbers	NLCONVNUM NLFMTNUM NLNUMSPEC	Native Language Programmer's Guide
Using application message catalogs	CATCLOSE CATOPEN CATREAD NLAPPEND	Native Language Programmer's Guide

**Table 3-6. Managing Message Catalogs** 

Function	Intrinsic	Manual
	CATCLOSE CATOPEN CATREAD GENMESSAGE	Message Catalogs Programmer's Guide
Converting binary numbers	ASCII DASCII	Data Types Conversion Programmer's Guide
Converting numeric ASCII strings	BINARY DBINARY	Data Types Conversion Programmer's Guide
Translating ASCII/EBCDIC or JISCII/EBCDIK	CTRANSLATE	Data Types Conversion Programmer's Guide
Converting floating-point formats	HPFPCONVERT	Data Types Conversion Programmer's Guide

Chapter 3 37

**Table 3-7. Converting Data Types** 

Function	Intrinsic	Manual
Converting binary numbers	ASCII DASCII	Data Types Conversion Programmer's Guide
Converting numeric ASCII strings	BINARY DBINARY	Data Types Conversion Programmer's Guide
Translating ASCII/EBCDIC or JISCII/EBCDIK	CTRANSLATE	Data Types Conversion Programmer's Guide
Converting floating-point formats	HPFPCONVERT	Data Types Conversion Programmer's Guide

**Table 3-8. Sorting and Merging Data** 

Function	Intrinsic	Manual
Creating core merge routines (NM)	HPMERGEEND HPMERGEERRORMESS HPMERGEINIT HPMERGEOUTPUT	SORT-MERGE/XL Programmer's Guide
Creating core merge routines (CM)	MERGEEND MERGEERRORMESS MERGEINIT MERGEOUTPUT	SORT-MERGE/XL Programmer's Guide
Getting merge information (NM)	HPMERGESTAT HPMERGETITLE	SORT-MERGE/XL Programmer's Guide
Getting merge information (CM)	MERGESTAT MERGETITLE	SORT-MERGE/XL Programmer's Guide
Creating core sort routines (NM)	HPSORTEND HPSORTERRORMESS HPSORTINIT HPSORTINPUT HPSORTOUTPUT	SORT-MERGE/XL Programmer's Guide
Creating core sort routines (CM)	SORTEND SORTERRORMESS SORTINIT SORTINPUT SORTOUTPUT	SORT-MERGE/XL Programmer's Guide
Getting sort information (NM)	HPSORTSTAT HPSORTTITLE	SORT-MERGE/XL Programmer's Guide
Getting sort information (CM)	SORTSTAT SORTTITLE	SORT-MERGE/XL Programmer's Guide

**Table 3-9. Handling Traps** 

Function	Intrinsic	Manual
	ARITRAP	Trap Handling Programmer's Guide
	FINTEXIT	
	FINSTATE	
	HPENABLTRAP	
	RESETCONTROL	
	XARITRAP	
	XCONTRAP	
	XLIBTRAP	
	XSYSTRAP	

# **Table 3-10. Managing Logging Facilities**

Function	Intrinsic	Manual
Marking a logical transaction	BEGINLOG ENDLOG	User Logging Programmer's Guide
Closing a log file	CLOSELOG	User Logging Programmer's Guide
Flushing the logging buffer	FLUSHLOG	User Logging Programmer's Guide
Getting information from the log file	LOGINFO LOGSTATUS	User Logging Programmer's Guide
Opening a log file	OPENLOG	User Logging Programmer's Guide
Writing to a log file	WRITELOG	User Logging Programmer's Guide

# **Table 3-11. Debugging Applications**

Function	Intrinsic	Manual
Entering the debug facility	DEBUG HPDEBUG	MPE/iX System Debug Reference Manual
Disarming a debug call	HPRESETDUMP RESETDUMP	MPE/iX System Debug Reference Manual
Arming a debug call	HPSETDUMP SETDUMP	MPE/iX System Debug Reference Manual
Producing a full stack trace	STACKDUMP	MPE/iX System Debug Reference Manual

# **Table 3-12. Obtaining Device Information**

Function	Intrinsic	Manual
Obtaining volume information	HPVOLINFO	
Accessing peripheral functionality	HPDEVCONTROL	

Chapter 3 39

Table 3-13. Programming in Privileged mode

Function	Intrinsic	Manual
Starting privileged mode	GETPRIVMODE	Introduction to MPE XL for MPE V Programmers
Ending privileged mode	GETUSERMODE	Introduction to MPE XL for MPE V Programmers

# **Table 3-14. Managing USL Files**

Function	Intrinsic	Manual
Changing USL files	ADJUSTUSLF EXPANDUSLF	MPE Segmenter Reference Manual
Creating USL files	CLEANUSL	MPE Segmenter Reference Manual
Initializing USL files	INITUSLF	MPE Segmenter Reference Manual

# **Table 3-15. Managing Data Segments**

Function	Intrinsic	Manual
	ALTDSEG	Introduction to MPE XL for MPE V
	DMOVIN	Programmers
	DMOVOUT	
	FREEDSEG	
	GETDSEG	
	SWITCHDB	

# **Table 3-16. Changing Stack Size**

Function	Intrinsic	Manual
Changing the stack size	DLSIZE ZSIZE	Introduction to MPE XL for MPE V Programmers

# **Table 3-17. Programming Switch**

Function	Intrinsic	Manual
Loading a CM procedure	HPLOADCMPROCEDURE LOADPROC	Switch Programming Guide
Unloading a CM procedure	HPUNLOADCMPROCEDURE UNLOADPROC	Switch Programming Guide
Loading a NM procedure	HPLOADNMPLABEL	Switch Programming Guide
Switching from CM to NM	HPSWTONMNAME HPSWTONMPLABEL	Switch Programming Guide

**Table 3-17. Programming Switch** 

Function	Intrinsic	Manual
Switching from NM to CM	HPSWITCHTOCM HPSETCCODE	Switch Programming Guide

**Table 3-18. Controlling Asynchronous Devices** 

Function	Intrinsic	Manual
Controlling system breaks	FCONTROL CAUSEBREAK	MPE XL Asynchronous Serial Communications Programmer's Reference Manual
Controlling subsystem breaks	FCONTROL XCONTRAP RESETCONTROL	MPE XL Asynchronous Serial Communications Programmer's Reference Manual
Specifying carriage control directives	FCONTROL FWRITE	MPE XL Asynchronous Serial Communications Programmer's Reference Manual
Specifying an EOR character	FCONTROL	MPE XL Asynchronous Serial Communications Programmer's Reference Manual
Enabling/Disabling echo	FCONTROL FSETMODE	Asynchronous Serial Communications Programmer's Reference Manual
Specifying line deletion echo response	FCONTROL	Asynchronous Serial Communications Programmer's Reference Manual
Setting editing mode	FCONTROL	Asynchronous Serial Communications Programmer's Reference Manual
Setting transmission mode	FCONTROL	Asynchronous Serial Communications Programmer's Reference Manual
Specifying and enabling parity	FCONTROL	Asynchronous Serial Communications Programmer's Reference Manual
Specifying terminal type	FCONTROL	Asynchronous Serial Communications Programmer's Reference Manual
Setting a read timeout	FCONTROL	Asynchronous Serial Communications Programmer's Reference Manual
Timing a read	FCONTROL	Asynchronous Serial Communications Programmer's Reference Manual

Chapter 3 41

# 4 Command Definitions (ABORTSESS - FCLOSE)

This chapter describes MPE/iX intrinsics, arranged alphabetically.

Throughout this chapter, paragraphs beginning with the following acronyms should be interpreted as follows:

(NM) For use in native mode programming only.

(CM) For use in compatibility mode programming only.

(KSAM) For use with KSAM files only.

(ASC) For use with asynchronous serial communications only.

(SPL) For use with SPL programming language only.

#### **ABORTSESS**

NM and CM callable.

Enables a program to abort a specified job or session from the system.

#### **Syntax**

```
I16V I32V I16A
ABORTSESS(jsid,jsnum,jsstatus);
```

#### **Parameters**

#### jsid 16-bit signed integer by value (required)

Indicates whether the <code>jsnum</code> parameter refers to a job number or a session number:

	Value	Meaning
	1	Session number
	2	Job number
	U	os and sessions can have identical numbers, the <code>jsid</code> is required to indicate whether <code>jsnum</code> describes a job or a
jsnum	32-bit signed integer by value (required)	
	Passes the	job or session number of the job/session to be aborted.
jsstatus	16-bit signed integer array (required)	
	element is	two-element array containing status information. The second reserved for the operating system. The first element returns following status values:
Value	Meaning	
0	Successful	

Jobsecurity set to high, or job/session not yours

Job/session does not exist

# **Operation Notes**

state

1

2

3

All resources held by the aborted job/session are released, and any I/O activity is terminated. Although the job/session is abnormally terminated, the operating system issues log records and updates CPU and connect times. The following message is displayed

Job/session being introduced and cannot be aborted when in the INTRO

#### on the job/session list device:

SESSION ABORTED BY SYSTEM MANAGEMENT

ABORTSESS can be applied to waiting or scheduled jobs, or executing jobs or sessions. If the spooler input file (\$STDIN) for a batch job has been created and has not yet been opened, the entire file is deleted. If ABORTSESS is issued before the output spoolfile is complete, only that portion of the file already opened is printed and an error message is issued indicating that the job was aborted.

ABORTSESS can be successfully called only if the program is executing in a job/session that satisfies at least one of the following conditions:

- The job/session is on the system console.
- The job/session was allowed the ABORTJOB command.
- JOBSECURITY is set to LOW and the user and account names of the job/session are the same as the user and account names of the job/session being aborted.
- JOBSECURITY is set to LOW and the job/session has account manager (AM) capability, and the account name of the job/session is the same as the account name of the job/session being aborted.
- JOBSECURITY is set to LOW and the job/session has system manager (SM) capability.

#### **Related Information**

Intrinsics STARTSESS

Manuals Process Management Programmer's Guide

#### **ACTIVATE**

NM and CM callable.

Activates a newly created process, or a process suspended with the SUSPEND intrinsic. Requires process handling (PH) capability.

#### **Syntax**

I16V U16V
ACTIVATE(pin,allow);

#### **Parameters**

## pin 16-bit signed integer by value (required)

Indicates the parent or child process to be activated. To indicate a parent process, set pin to zero. To indicate a child process, set pin to the process identification number (PIN) of the process. The called process must always be expecting an activation from the caller (refer to the SUSPEND and CREATE intrinsics).

#### allow 16-bit unsigned integer by value (optional)

Passes suspend or execute information to the process being activated:

- When allow is not specified or is zero, the called process is activated by the operating system but does not commence execution immediately. Instead, control returns to the calling process, which continues execution. This is the default.
- When *allow* is specified and is not zero, the calling process is suspended while the called process is activated and commences execution. Bits (14:2) specify the anticipated source of the call that reactivates the calling process:

Bits	Value/Meaning
15:1	Parent activation bit:
	0 Does not expect activation by a parent
	1 Expects activation by a parent
14:1	Child activation bit:
	0 Does not expect activation by a child
	1 Expects activation by one child
0:14	Reserved for the operating system
	:

# **Operation Notes**

A newly created process can only be activated by its parent. A suspended process can be reactivated by its parent, or any of its children, as specified in the <code>allow</code> parameter of the <code>ACTIVATE</code> and <code>SUSPEND</code> intrinsics. When a process is activated, it runs until it is either suspended or deleted.

The ACTIVATE intrinsic aborts the calling process (and possibly the entire job/session) if a request to activate the parent results in the activation of the root CI or a system process. The abort error messages associated with these situations are:

```
ACTIVATION OF SYSTEM PROCESS NOT ALLOWED (ACTIVATE ERROR 20)

ACTIVATION OF MAIN PROCESS NOT ALLOWED (ACTIVATE ERROR 21)
```

#### **Condition Codes**

CCE (2)	Request granted. The called process is activated. The calling process is suspended if you specified allow.
CCG (0)	Request granted. The called process is already active. The calling process is suspended if you specified $allow$ .
CCL (1)	Request denied. The called process was not expecting activation by this calling process, an illegal pin parameter was specified, or the allow parameter was specified improperly.

#### **Related Information**

Intrinsics CREATE, SUSPEND

Manuals Process Management Programmer's Guide

#### **ADJUSTUSLF**

NM and CM callable.

Adjusts directory space in a USL file by moving the start of the information block forward (or backward) on a user subprogram library (USL) file, thereby increasing (or decreasing) the space available for the file directory block. The overall length of the file does not change. This intrinsic is intended for programmers writing compilers.

NOTE A USL contains CM object code and is meaningful only in the CM program

development process.

## **Syntax**

#### **Functional Return**

uslferror 16-bit signed integer (assigned functional return)

Returns the error number if an error occurs (condition code returns CCL (1)). If no error occurs, no value is returned. The error number returned corresponds to the following:

Value Meaning

The file specified by uslfnum was empty, an unexpected end-of-file was encountered while reading the uslfnum, or an unexpected end-of-file was encountered while writing the uslfnum.

Unexpected I/O error occurred.

4 Request exceeds the maximum file directory size (32,768 half words).

5 Insufficient directory space.

6 Insufficient USL file information block space.

#### **Parameters**

uslfnum 16-bit signed integer by value (required)

Passes the file number of the USL file (returned by FOPEN/HPFOPEN).

increment 16-bit signed integer by value (required)

Returns the assigned record count:

• If a positive value, the information block is moved toward the end-of-file in the USL file, increasing the directory block and decreasing the information block.

• If a negative value, the information block is moved toward the start of the USL file, decreasing the directory block and increasing the information block.

# **Condition Codes**

- CCE (2) Request granted.
- CCG (0) Not returned.
- CCL (1) Request denied. An error number was returned to *uslferror* indicating the reason for this failure.

#### **Related Information**

Intrinsics CLEANUSL, EXPANDUSLF, INITUSLF

Manuals MPE Segmenter Reference Manual

#### **ALMANAC**

NM and CM callable.

Returns the numeric date information for a date returned by the CALENDAR intrinsic. The returned information is year of century, month of year, day of month, and day of week.

# **Syntax**

#### **Parameters**

date 16-bit unsigned integer by value (required)

Contains the date in the following format:

Bits	Value/Meaning	
7:9	Day of year	
0:7	Years since 1900	

d4aterror

#### 16-bit unsigned integer array (required)

Returns two elements; the first element is the error number, the second element is reserved and always returns 0. The possible error numbers returned are:

	Value	Meaning
	0	Successful
	1	No parameters available for returning values
	2	Day of year out of range
	3	Year of century out of range
yearnum	16-bit signed integer by reference (optional)	
	Returns the ye	ear of century. For example, 00=1900, 84=1984.
monthnum	16-bit signed integer by reference (optional)	
	Returns the month of year. For example, 1=January, 12=December.	
daynum	16-bit signed integer by reference (optional)	
	Returns the da	ay of month.
weekdaynum	16-bit signed integer by reference (optional)	
	Returns the da	ay of week. For example, 1=Sunday, 7=Saturday.

# **Related Information**

Intrinsics CALENDAR, CLOCK, FMTCALENDAR, FMTCLOCK, FMTDATE

Manuals Native Language Programmer's Guide

#### **ALTDSEG**

NM and CM callable.

Reduces the storage required by the extra data segment when moved into main memory and expands storage as required, allowing for a more efficient use of memory. Data segment management (DS) capability is required.

NOIE
------

Data segment management (DS) intrinsics are not recommended for use in the operating system native mode programming environment; use of DS intrinsics degrade program performance.

#### **Syntax**

U16V I16V I16
ALTDSEG(index,increment,size);

#### **Parameters**

index 16-bit unsigned integer by value (required)

Indicates the index of the extra data segment, obtained from the GETDSEG

call.

increment 16-bit signed integer by value (required)

Specifies the value, in half words, the extra data segment is to be changed.

A positive value requests an increase; a negative value requests a

decrease.

size 16-bit signed integer by reference (required)

Returns the new size of the extra data segment after incrementing or

decrementing has occurred.

# **Operation Notes**

Incrementation and decrementation is accomplished in even multiples of four half words, which are rounded up. For example (in half words):

<b>Present Segment Size</b>	Change Value	<b>New Segment Size</b>
128	-3	128
128	-4	124
128	+1	132
128	+3	132
128	+4	132

When a data segment is created through GETDSEG, the required virtual space is allocated by the system to accommodate the original length of the data segment. This virtual space is allocated in increments of 512 half words. For example, creation of an extra data segment with a length of 600 half words results in the allocation of 1024 half words of virtual space.

NOTE ALTDSEG cannot increase the size of a data segment to exceed the virtual space originally allocated through GETDSEG.

When GETDSEG is called in privileged mode, the ALTDSEG intrinsic must also be called in privileged mode.

#### **Condition Codes**

CCE (2) Request granted.

CCG (0) Request granted. An illegal decrement was requested to a total segment size of <=0; the current size remains in affect. An illegal increment was

requested for a total segment size greater than the virtual space originally assigned; the size of the virtual space is granted and returned to the size

parameter.

CCL (1) Request denied. An illegal *index* parameter was specified.

#### **Additional Discussion**

Intrinsics FREEDSEG, GETDSEG

Manuals Introduction to MPE XL for MPE V Programmers

#### **ARITRAP**

NM and CM callable (differences noted below).

Collectively enables all arithmetic traps (except the IEEE inexact result trap) or disables all arithmetic traps.

#### **Syntax**

I\*V
ARITRAP(trapstate);

#### **Parameters**

trapstate

(NM) 32-bit signed integer by value (required)

(CM) 16-bit signed integer by value (required)

(NM) Enables/disables arithmetic traps:

Value	Meaning
0	Disable all arithmetic traps
1	Enable all arithmetic traps (except the IEEE inexact result trap)
(CM) E 11 /	It II CM til it i

(CM) Enables/disables CM arithmetic traps.

# **Operation Notes**

There is a difference between arming and enabling traps. Enabling a trap means that the occurrence of a trap condition is not ignored. Arming a trap is required so that, on a trap condition, a user-written routine is invoked and can take appropriate recovery actions. The following list summarizes what can happen when an arithmetic trap condition occurs:

- If a trap is both enabled and armed, the user-written trap handler is invoked.
- If a trap is enabled but not armed, one of two situations apply:
  - If a Pascal/XL TRY statement was executed, pass control to the RECOVER block by doing an ESCAPE.
  - If a Pascal/XL TRY statement was not executed, an error message is output and the process aborts.
- If a trap is disabled, even though it is armed, the trap is ignored, and execution of the process continues without any interruption.

NOTE	By default, all traps (except the IEEE inexact result trap) are enabled and
	the system trap handler is armed.

(NM) The possible interrupts listed below are collectively called the arithmetic traps:

- 3000 mode double-precision divide by zero
- 3000 mode double-precision overflow
- 3000 mode double-precision underflow
- 3000 mode floating-point divide by zero
- 3000 mode floating-point overflow
- 3000 mode floating-point underflow
- 3000 mode packed decimal error
- Decimal divide by zero
- · Decimal overflow
- IEEE floating-point divide by zero
- IEEE floating-point underflow
- IEEE floating-point overflow
- IEEE floating-point, invalid operation
- Integer divide by zero
- Integer overflow
- Invalid ASCII digit
- Invalid decimal digit
- · Paragraph stack overflow
- Range errors
- Result of software-detected pointer arithmetic misaligned or error in conversion from long pointer to short pointer
- Software-detected NIL pointer reference
- Unimplemented condition traps

## **NOTE** The IEEE inexact result trap is not enabled by ARITRAP.

(CM) The possible interrupts listed below are collectively called the arithmetic traps:

- 3000 mode double-precision divide by zero
- 3000 mode double-precision overflow
- 3000 mode double-precision underflow
- 3000 mode floating-point divide by zero
- 3000 mode floating-point overflow
- 3000 mode floating-point underflow

# Command Definitions (ABORTSESS - FCLOSE) ARITRAP

- Decimal divide by zero
- · Decimal overflow
- · Integer divide by zero
- Integer overflow
- Invalid ASCII digit
- · Invalid decimal digit
- · Invalid decimal operand length
- · Invalid source word count

#### **Condition Codes**

- CCE (2) Request granted. All arithmetic traps were originally disabled.
- CCG (0) Request granted. At least one arithmetic trap was originally enabled.
- CCL (1) Not returned.

#### **Related Information**

Intrinsics XARITRAP

Manuals Trap Handling Programmer's Guide

#### **ASCII**

NM and CM callable.

Converts a 16-bit binary number to a specified base and represents it as a numeric ASCII string.

## **Syntax**

#### **Functional Return**

numchar

#### 16-bit signed integer (assigned functional return)

Returns the number of characters in the resulting ASCII equivalent.

#### **Parameters**

binvalue

#### type varies by value (required)

Passes the binary number to be converted to an ASCII string:

- For octal conversions, binvalue must be a 16-bit unsigned integer.
- For decimal conversions, binvalue must be a 16-bit signed integer.
- For hexadecimal conversions, binvalue must be a 16-bit unsigned integer

base

#### 16-bit signed integer by value (required)

Passes and must be one of the following values or the process aborts:

Value	Meaning
8	Convert to octal (pad with zeros)
10	Convert to decimal (left-justify)
-10	Convert to decimal (right-justify)
16	Convert to hexadecimal (pad with zeros)

asciieqv

## character array (required)

Returns the converted value. Must be long enough to contain the result (<= 6 characters):

• For octal conversions (base=8), 6 characters (including leading zeros) are returned; numchar returns the number of significant (right-justified) characters (excluding leading zeros). If binvalue=0, the length returned is 1.

- For decimal conversions, binvalue is considered a 16-bit, twos complement integer ranging from -32768 to +32767. If binvalue=0, only one zero character is returned in asciieqv; numchar returns the total number of characters (including the sign). For example, if binvalue=0, the length returned is 1; and if binvalue=327, the length returned is 3.
- For decimal left-justified conversions (base=10), leading zeros are removed, and the numeric ASCII result is left-justified in asciieqv; the most significant digit (or the "-" sign) is in asciieqv(1), the next most significant digit is in asciieqv(2), and so on.
- For decimal right-justified conversions (base=-10), the result is right-justified in asciieqv, the least significant digit is in asciieqv(-1), the next least significant digit is in asciieqv(-2), and so on.
- For right-justified conversions, the character array where the converted value is to be placed must specify the rightmost byte where data is placed. For example, if <code>asciieqv</code> is a 10 byte array declared as:

```
VAR
MYSTRING : ARRAY [1..10] OF CHAR;
```

then you must specify it in the ASCII intrinsic call as follows (for right justification):

```
NUMCHAR:=ASCII(VALUE,-10&
,WADDRESS(MYSTRING[10]));
```

The result is right-justified in <code>asciieqv</code>, with the rightmost digit of the result contained in the last (rightmost) byte of <code>asciieqv</code>.

• For hexadecimal conversions (base=16), 4 characters (including leading zeros) are returned. The digits can be 0..9 and A..F. Numchar returns the number of significant (right-justified) characters (excluding leading zeros). For example, if binvalue=32, numchar is 2 and asciiqv will be 0020.

NOTE

For all right-justified conversions <code>asciieqv</code> must be initialized to blanks before the call is made.

#### **Related Information**

Manuals Data Types Conversion Programmer's Guide

#### **BEGINLOG**

NM and CM callable.

Posts a special record to the user logging file to mark the beginning of a logical transaction. When BEGINLOG is called, the logging memory buffer is flushed to ensure that the record gets to the logging file. User logging (LG) or system supervisor (OP) capability is required.

#### **Syntax**

```
I32 U16A I16 I16 I16 BEGINLOG(index,data,length,mode,logstatus)
```

#### **Parameters**

index	32-bit signed	integer by	v reference (	(required)

Passes access information to the user logging system. This is the value returned in the *index* parameter of the OPENLOG intrinsic.

#### data 16-bit unsigned integer array (required)

Passes the information to be logged. A log record contains 128 half words where 119 are available for writing data. For the most efficient use of log file space, structure arrays with lengths in multiples of 119 half words.

#### length 16-bit signed integer by reference (required)

Passes the length of the data. A positive value indicates half words; a negative value indicates bytes. If the length is greater than 119 half words (or 238 bytes), the information in <code>data</code> is divided into two or more physical log records.

#### mode 16-bit signed integer by reference (required)

Passes a value indicating whether the logging process should suspend the process if it cannot complete the request for service immediately. If it is not possible to log the transaction and <code>mode</code> is set to nowait, the <code>BEGINLOG</code> intrinsic indicates, through <code>logstatus</code>, that it could not complete the request:

Value	Meaning
0	Wait
1	Nowait

#### logstatus 16-bit signed integer by reference (required)

Returns a value, indicating the success/failure of the intrinsic call:

Value	Meaning
0	Successful
1	Nowait mode requested, and user logging process is busy

2	Parameter out of bounds
4	Incorrect index parameter passed
5	Incorrect mode parameter passed
9	Error occurred while writing
12	System out of disk space, user logging cannot proceed
14	Invalid access
15	End-of-file

# **Operation Notes**

Use the data parameter of this intrinsic to post user data to the logging file. This use of <code>BEGINLOG</code> is similar to using the <code>WRITELOG</code> intrinsic, but also denotes the beginning of a logical transaction.

# **Related Information**

Manuals User Logging Programmer's Guide

#### **BINARY**

NM and CM callable.

Converts a numeric (octal or decimal) ASCII string to a 16-bit twos complement binary value.

## **Syntax**

#### **Functional Return**

bineqv 16-bit signed integer (assigned functional return)

Passes the twos complement binary equivalent of the numeric string.

#### **Parameters**

asciieqv character array (required)

Passes the octal or signed-decimal number (in ASCII characters) to be converted. If the character string begins with a percent sign (%), it is treated as an octal value. If the character string begins with a dollar sign (\$), it is treated as a hexadecimal value. In this case, the string must be less than 6 characters and only 0 through 9, a through f, and A through F are allowed. The maximum hex strings are \$ffff and \$7fff. If the character string begins with a plus sign, a minus sign, or a number, it is treated as a decimal value. Leading blanks are not allowed and are treated as illegal characters.

length 16-bit signed integer by value (required)

Passes the length (number of bytes) of the ASCII-coded value. If the value of <code>length</code> is 0, the intrinsic returns 0 to the calling process. When the value of <code>length</code> is negative, the intrinsic causes the process to abort.

#### **Condition Codes**

CCE (2) Request granted. A 16-bit binary value is returned to the process.

CCG (0) Request denied. A word overflow, possibly resulting from too many characters (asciieqv number too large), occurred in the value returned.

CCL (1) Request denied. An illegal character was encountered in asciieqv. For example, the digits 8 or 9 were specified in an octal value.

#### **Related Information**

Intrinsics DBINARY

# Command Definitions (ABORTSESS - FCLOSE)

**BINARY** 

Commands None

Manuals Data Types Conversion Programmer's Guide

# **CALENDAR**

NM and CM callable.

Returns the calendar date, including the day of year and the year since 1900.

# **Syntax**

U16

date:=CALENDAR;

#### **Functional Return**

date 16-bit unsigned integer (assigned functional return)

Returns the calendar date in the following format:

Bits	Value/Meaning
7:9	Day of year
0:7	Year since 1900

#### **Related Information**

Intrinsics ALMANAC

# **CATCLOSE**

NM and CM callable.

Closes an application message catalog that was opened with CATOPEN.

#### **Syntax**

I32V U16A CATCLOSE(catindex,catstatus)

#### **Parameters**

catindex 32-bit signed integer by value (required)

Passes the catalog index returned by the CATOPEN intrinsic.

catstatus 16-bit unsigned integer array (required)

Returns two elements; the first element is the error number, the second element is reserved and always returns 0. The possible values of the first

element returned are:

Value Meaning
0 Successful
1 Close of catalog file failed
100 Internal message facility error

#### **Related Information**

Intrinsics CATOPEN, CATREAD

Manual Message Catalogs Programmer's Guide

#### **CATOPEN**

NM and CM callable.

Opens an application message catalog that was formatted with the GENCAT utility. CATOPEN returns a value that identifies the catalog and is used by CATREAD and CATCLOSE.

# **Syntax**

```
I32 CA U16A catindex:=CATOPEN(formaldesig,catstatus);
```

#### **Functional Return**

catindex

32-bit signed integer (assigned functional return)

An internal value recognized by the CATREAD and CATCLOSE intrinsics.

NOTE

The functional return is not a file number.

#### **Parameters**

formaldesig character array (required)

Passes a string of ASCII characters that identify the catalog file to the system. This string must be terminated by an ASCII special character, it does not accept "/", " . ", " : ", or "!" as terminators.

formaldesig does not accept "/", ".", ":", or "!" as terminators.

catstatus

#### 16-bit unsigned integer array (required)

Returns two elements; the first element is the error number, the second element is reserved and always returns 0. The possible values of the first element returned are:

VaIue	Meaning
0	Successful
1	Open failed on catalog file
2	Could not access catalog file
3	File specified not a GENCAT formatted catalog
100	Internal message facility error

# **Operation Notes**

The CATOPEN intrinsic may alter the condition code (CCODE).

# **Related Information**

Intrinsics CATCLOSE, CATREAD

Manual Message Catalogs Programmer's Guide

# **CATREAD**

NM and CM callable.

Provides access to messages in an application message facility formatted by the GENCAT utility. The CATOPEN intrinsic opens the message catalog.

# **Syntax**

#### **Functional Return**

msglength 16-bit signed integer (assigned functional return)

Returns the length of the message (in bytes).

#### **Parameters**

catindex	32-bit signed integer by value (required)	
	message cat	ndex (returned by the CATOPEN intrinsic) that specifies the alog to be used. The message catalog must have been ith the GENCAT utility.
setnum	16-bit signed integer by value (required)	
	Passes the n	nessage set number within the catalog (1255).
msgnum	16-bit signed integer by value (required)	
	Passes the message number within the message set (032,766).	
catstatus	16-bit unsigned integer array (required)	
		elements; the first element is the error number, the second eserved and always returns 0. The possible values of the first urned are:
	Value	Meaning
	0	Successful
	1	Invalid catindex specified
	2	Read failed on catalog file
	3	Message set not found

4	Message number not found
<b>T</b>	wiessage number not tound
6	User buffer overflow
7	Write to msgdest file failed
14	setnum <= 0 specified
15	setnum > 255 specified
16	msgnum < 0 specified
17	msgnum > 32,766 specified
18	buffersize <= 0 specified
19	msgdest <= -2 specified
100	Internal message facility error

#### buffer character array (optional)

Returns the assembled message.

#### buffersize 16-bit signed integer by value (optional)

Passes the buffer length in bytes if you specify *buffer*. Passes the length (in bytes) of the message to be written to the destination file if *buffer* is not specified.

Default = 72 bytes.

#### parm1-parm5 character arrays (optional)

Passes parameters to be inserted into the message. The parameter must always point to a character string and the character string must be

terminated by a binary zero.

#### msgdest 16-bit signed integer by value (optional)

Passes the file number of the message's destination file (0 or -1 = \$STDLIST, >2 = file number of the destination file). If buffer or msgdest are not specified, the message goes to \$STDLIST (\$STDLIST = 0).

# **Operation Notes**

The combined total size of the <code>buffer</code> and <code>parm1</code> through <code>parm5</code> parameters cannot exceed 64,000 bytes.

#### **Related Information**

Intrinsics CATCLOSE, CATOPEN

Commands None

Manuals Message Catalogs Programmer's Guide

#### **CAUSEBREAK**

NM and CM callable.

Interrupts the program (the entire process structure). The CAUSEBREAK intrinsic is the programmatic equivalent to pressing **Break** in a session, and is not applicable in jobs. The program is suspended while in break mode. Execution of the program can resume where the interruption occurred by entering the RESUME command, or be aborted by entering the ABORT command.

# **Syntax**

CAUSEBREAK;

#### **Condition Codes**

CCE (2) Request granted.

CCG (0) Not returned.

CCL (1) Request denied. The intrinsic was not called from an interactive session.

#### **Related Information**

Commands ABORT, RESUME

Manual Process Management Programmer's Guide

#### **CLEANUSL**

NM and CM callable.

Deletes all inactive entries from currently managed USL files and returns the file number of the new USL file. Therefore, you must test the condition code immediately upon return from the intrinsic. Unpredictable results occur if an error number is used as a file number.

NOTE

A USL contains CM object code and is meaningful in the CM program development process only.

#### **Syntax**

#### **Functional Return**

filenum 16-bit signed integer (assigned functional return)

Returns the new file number, if no error occurs, or if an error occurs condition code returns CCL (1) and filenum returns one of the following:

VaIue	Meaning
0	Unexpected end-of-file (EOF) marker on either the old or the new USL file
1	Unexpected I/O error on either the old or the new USL file
7	Unable to open new USL file
12	Invalid USL file

#### **Parameters**

uslfnum 16-bit signed integer by value (required)

Returns the file number of the file.

formaldesig character array (required)

Passes the name to be given to the cleaned file. The array must end with a blank. If it contains all blanks, it deletes the inactive entries.

#### **Condition Codes**

CCE (2)	Request granted. The new file number is returned to filenum.
CCG (0)	Not returned.
CCL (1)	Request denied. An error number is returned to filenum.

# **Related Information**

Intrinsics ADJUSTUSLF, EXPANDUSLF, INITUSLF

Manual MPE Segmenter Reference Manual

# **CLOCK**

NM and CM callable.

Returns the time (hours, minutes, seconds, and tenths of seconds) according to the system timer.

# **Syntax**

```
132
time:=CLOCK;
```

#### **Functional Return**

time 32-bit signed integer (assigned functional return)

Returns the time, as monitored by the system timer, in the following format:

Bits	VaIue/Meaning
24:8	Tenths of seconds
16:8	Seconds
8:8	Minute of hour
0:8	Hour of day

# **Related Information**

None

# **CLOSELOG**

NM and CM callable.

Closes access to the user logging facility. User logging (LG) or system supervisor (OP) capabilities are required.

# **Syntax**

### **Parameters**

index	32-bit signed integer by reference (required)
1114021	oz bit signed integer by reference (required)

Passes access capabilities to the user logging system. This is the value returned in the <code>index</code> parameter of the <code>OPENLOG</code> intrinsic.

mode 16-bit signed integer by reference (required)

Passes a value, indicating whether the user logging facility should suspend the process if it cannot complete the request for service immediately:

VaIue	Meaning
0	Wait
1	Nowait

### logstatus

# 16-bit signed integer by reference (required)

Returns one of the following values, indicating the success/failure of the intrinsic call:

VaIue	Meaning
0	Successful
1	Nowait mode requested; user logging process busy
4	Incorrect index parameter passed
5	Incorrect mode parameter passed
7	Illegal capability; user logging (LG) or system supervisor (OP) capabilities required
9	Error occurred while writing
12	System out of disk space; user logging cannot proceed
14	Invalid access to user logging file
15	End-of-file encountered

# **Operation Notes**

The number of users and log entries are independent of the number of times the <code>OPENLOG/CLOSELOG</code> intrinsics are called within an application. The user logging facility establishes a logging buffer (LOGBUFF) entry and increments the user count only at the first <code>OPENLOG</code> call. Another counter keeps track of the number of times <code>OPENLOG</code> and <code>CLOSELOG</code> are called. The counter is incremented for every <code>OPENLOG</code> and decremented for every <code>CLOSELOG</code>. This ensures that the entry in <code>LOGBUFF</code> is released only for the last <code>CLOSELOG</code> call (call counter = 0).

### **Related Information**

Intrinsics OPENLOG

Manual User Logging Programmer's Guide

### **COMMAND**

NM and CM callable.

Programmatically executes a command.

### **Syntax**

CA I16 I16 COMMAND(cmdimage,cmderror,parmnum);

### **Parameters**

### cmdimage character array (required)

Passes an ASCII string of <=511 characters consisting of a command and parameters, terminated by a carriage return. The carriage return character (%15) must be the last character of the command string. Do not include a prompt character in this string.

#### cmderror

### 16-bit signed integer by reference (required)

Returns any error code set by the command:

- If cmderror is zero, no error occurred.
- If cmderror is negative, a warning was detected.

This the same error that would be returned by the command interpreter if <code>cmdimage</code> were executed interactively or in batch. The error message can be found in message set two of <code>CATALOG.PUB.SYS</code>.

#### **NOTE**

When the CI displays multiple errors for a single command, *cmderror* contains only the last error number displayed.

### **NOTE**

Remote commands executed through the COMMAND or HPCICOMMAND intrinsics may not return a meaningful error status.

### parmnum

### 16-bit signed integer by reference (required)

Returns a number indicating the error:

- If parmnum is positive, it is a file system error number and cmderror is non-zero.
- If parmnum is negative, it is the column number where the error occurred and cmderror is non-zero. (The command interpreter (CI) prints a caret there.)
- If parmnum is zero, then no additional error-related data is available.

NOTE	The cmderror is the correct parameter to check to verify if cmdimage
	succeeded. The parmnum may provide additional information.

# **Operation Notes**

User-defined commands (UDCs) cannot be executed with the COMMAND intrinsic. Run and other process creation commands are allowed if you, or the program calling COMMAND, have process handling (PH) capability. Command files and the implied Run are not allowed.

The cmdimage parameter can contain any command except the following:

ABORT	JOB
BYE	LISTREDO
CHGROUP	MOUNT
DATA	MRJE
DISMOUNT	NRJE
DO	REDO
EOD	RESUME
EOJ	RJE
DVTT	CETCATALO

EXIT SETCATALOG HELLO VSUSER

NOTE	CIERROR 9103 is returned if cmdimage contains a command that is not
	supported.

For compatibility with MPE V/E, the COMMAND intrinsic converts three error numbers into CIERROR 975. They are: 9086, 9090, and 9091.

### **Condition Codes**

CCE (2)	Request granted. Although, a CI warning may have been detected.
CCG (0)	Request denied. An executor-dependent error, such as an erroneous parameter, prevented execution of the command. The numeric error code is contained in <code>cmderror</code> . The command with the error terminated before executing completely.

CCL (1) Request denied. The command was undefined.

### **Related Information**

Manuals Command Interpreter Access and Variables Programmer's Guide and

MPE/iX Commands Reference Manual

### **CREATE**

NM and CM callable (differences noted below).

Creates a process as a child of the calling process. Process handling (PH) capability is required.

# **Syntax**

### **Parameters**

formaldesig character array (required)

The name of the program to be created, specified either in MPE or HFS syntax. If you are using MPE syntax, <code>formaldesig</code> passes the name, group (optional), and account (optional) of the file containing the program to be run, and, if applicable, a lockword. If you are using HFS syntax, <code>formaldesig</code> passes the relative pathname or the absolute pathname of the file containing the program to be run. The last element of the array must be a blank. This parameter is equivalent to the <code>progfile</code> parameter of the RUN command.

#### entryname

### character array (optional)

Passes the declared entry point (label) in the program where execution is to begin when the process is activated. The last element of the array must be a blank. Specify the program's primary entry point with an array consisting of one blank character. (Equivalent to the <code>entrypoint</code> parameter of the RUN command.)

Default: The program's primary entry point is used.

### pin

### 16-bit signed integer by reference (required)

Returns the process identification number (PIN) of the newly created process. This PIN is used by other intrinsics to reference the new process. If an error is detected, a value of zero is returned.

### parm

### 16-bit signed integer by value (optional)

Passes information to the new process. The new process can access this information by using the GETINFO intrinsic. (Equivalent to the parm= parameter of the RUN command.)

Default: parm=0.

loadflags 16-bit unsigned integer by value (optional)

Specifies the loading options as follows:

Bits Value/Meaning

15:1 Active

O Calling process not activated when the new process terminates

1 The system reactivates the calling process (parent) when the

new process terminates

Default: 0

14:1 Loadmap (equivalent to the LMAP parameter of the RUN command):

0 No map produced

1 A list of the allocated (loaded) program is produced on the

job/session list device; displays information about all SOMs

loaded during process creation

Default: 0

Debug; ignored if nonprivileged and the new process requires privileged mode or if there is no read/write access for the new process program file (equivalent to the DEBUG parameter of the RUN command.):

0 Breakpoint not set

1 Debug called prior to executing the first instruction of the

new process

Default: 0

12:1 Privilege (equivalent to the NOPRIV parameter of the RUN command):

O Program loaded in the mode specified when the program

was linked

1 Program loaded in nonprivileged mode

Default: 0

10:2 LIBSEARCH bits; specifies a failed load if the <code>formaldesignator</code> parameter contains a program name which cannot be expressed using the MPE syntax. This option is equivalent to the LIB= parameter of the RUN command:

00 (NM) If formaldesig was linked using the XL=

parameter of the LINK command, then search the libraries specifying  ${\tt XL=}$  first. Otherwise, search only the system

libraries.

(CM) Search only the system libraries (SL.PUB.SYS).

01 (NM) Search the account public library

(XL.PUB.accountname) in the account where

formaldesig is located, then search the system libraries.

(CM) Search the account public library

(SL.PUB.accountname) in the account where formaldesig

is located, then search the system libraries.

10 (NM) Search the group library

(XL.groupname.accountname) in the account where formaldesig is located, then the account public library,

and then the system libraries.

(CM) Search the group library

(SL. groupname.accountname) in the account where formaldesig is located, then the account public library,

and then the system libraries.

O Program loaded in the mode specified when the program

was linked

1 Program loaded in nonprivileged mode

Default: 00

9:1 Control Block; controls where the control blocks of device files are established and files of type message, RIO, and circular (equivalent to the NOCB parameter of the RUN command):

0 Establish file control blocks in the process control block

extension (PCBX) area of the CM stack

1 Establish file control blocks in an extra data segment

Default: 0

7:2 Reserved for operating system:

5:2 Stack dump; control the enabling/disabling mechanism where the stack is dumped in the event of an abort:

OO Stack dump mechanism enabled only at parent level

O1 Stack dump mechanism enabled unconditionally

10 Stack dump mechanism enabled only at parent level

11 Stack dump mechanism disabled unconditionally for new

process

Default: 00

4:1 Reserved for operating system:

3:1 DL to initial Q; ignored if formaldesig specifies a native mode program file.

Used for backward-compatibility with MPE V/E-based systems only.

0:3 Reserved for operating system; used only when bits (5:2)=01.

### stacksize 16-bit signed integer by value (optional)

(NM) Ignored if <code>formaldesig</code> specifies an NM program file (used for backward-compatibility with MPE V/E-based systems only). The NM stack is created using NM default values. The CM stack is created using

MPE V/E mode default values. (Equivalent to the stack= parameter of the RUN command.)

(CM) Passes the number of words assigned to the local stack area bounded by the initial Q and Z registers. A value of -1 indicates that the Segmenter will assign the default values (equivalent to omitting this parameter).

### dlsize 16-bit signed integer by value (optional)

(NM) Ignored if <code>formaldesig</code> specifies an NM program file (used for backward-compatibility with MPE V/E-based systems only). The NM stack is created using NM default values and the CM stack is created using MPE V/E maximum default values. (Equivalent to the <code>DL=</code> parameter of the <code>RUN</code> command.)

(CM) Passes the number of words in the user stack area bounded by the DL and DB registers. A value of -1 indicates that the Segmenter will assign the default values (equivalent to omitting this parameter).

### maxdata 16-bit signed integer by value (optional)

(NM) Ignored if <code>formaldesig</code> specifies a native mode program file (used for backward-compatibility with MPE V/E-based systems only). The NM stack is created using NM default values and the CM stack is created using MPE V/E maximum default values. (Equivalent to the <code>MAXDATA=</code> parameter of the <code>RUN</code> command.)

(CM) Passes the maximum size allowed for the process stack in words. This value overrides the value specified at program preparation. A value of -1 indicates that the Segmenter will assign the default value. If not specified in either the intrinsic call or the program file, the stack size remains the same.

### priorityclass 16-bit unsigned integer by value (optional)

Returns the integer equivalent of two ASCII characters specifying the priority class where the new process is scheduled (AS, BS, CS, DS, ES). It is computed as:

```
(ASCII of first character * 256) + (ASCII of second character)
```

The integer equivalents are:

```
AS = 16,723
BS = 16,979
CS = 17,235
DS = 17,491
ES = 17,747
```

If a user is nonprivileged, the processes can be rescheduled into any of the five subqueues except the AS queue. This function is limited by the maximum priority assigned to the account by the system manager.

If a user is privileged, the processes can be scheduled into any subqueue, including the AS. A process in the AS or BS linear queue does not give up

CPU voluntarily; it could loop infinitely and prevent other processes from accessing the CPU. (Equivalent to the PRI= parameter of the RUN command.)

Default: The calling process priority.

rank 16-bit signed integer by value (optional)

For backward-compatibility with MPE V/E-based systems only.

### **Operation Notes**

The CREATE intrinsic does the following:

- 1. Loads the program to be run by the new process into virtual memory.
- 2. Creates the process as the child of the calling process.
- 3. Initializes the process data areas.
- 4. Schedules the process.
- 5. Returns the new process identification number (PIN) to the requesting process.

The process is not created and the pin parameter is returned with a value of zero if one of the following conditions exist:

- The value (a nonexistent subqueue) specified is illegal for the *priorityclass* parameter.
- The formaldesig is illegal.
- The entryname is illegal.
- The program specified by formaldesig contains more capabilities than allowed. PM, MR, or DS capability is not allowed if the program name uses HFS syntax.
- The program specified by formaldesig uses HFS syntax and has PH capability, but the user does not have PH capability.
- A CM program cannot be loaded from the HFS directory.

The process is not created and the pin parameter is returned unmodified if one of the following conditions exist:

- The program file of the creating process does not have process handling (PH) capability.
- A required parameter (formaldesig or pin) is omitted.
- A reference parameter is not within the required range.
- The program name is equal to blank spaces.

### **Condition Codes**

- CCE (2) Request granted. The new process has been created.
- CCG (0) Request granted.
- CCL (1) Request denied. The specified formaldesig or entryname does not exist.

# Command Definitions (ABORTSESS - FCLOSE) CREATE

# **Related Information**

Intrinsics ACTIVATE, SUSPEND

Commands RUN

Manual Process Management Programmer's Guide

### **CREATEPROCESS**

NM and CM callable (differences noted below).

Creates a process and allows you to assign \$STDIN and \$STDLIST to any file. Process handling (PH) capability is required.

# **Syntax**

### **Parameters**

createstatus (NM) 32-bit signed integer by reference (required)

(CM) 16-bit signed integer by reference (required)

Returns a value indicating the type of success or failure. A negative value indicates that the associated message is a warning, an error terminates the intrinsic call, and a warning means the call continues. Check the job control word (JCW) before continuing. The following is a list of the possible values returned:

VaIue	Meaning
0	Successful
1	Process handling (PH) capability required
2	Pin or formaldesig parameter missing; or one of itemnum pair is missing (for example, 11 and 12 or 19 and 24)
3	Parameter address (other than createstatus) out of bounds
4	Out of system resources
5	Process not created; invalid <i>itemnum</i> specified; or, for a compatibility mode process, total requested stack space exceeds maximum configured.
6	Process not created; formaldesig does not exist
7	Process not created; formaldesig invalid
8	Process not created; entry name invalid or does not exist
-9	Process created; LIBSEARCH bits ignored
-10	Process created; itemnum=19 ignored
15	Process not created; reserved item was specified
16	Process not created; hard load error occurred (for example, I/O error reading formaldesig)

# CREATEPROCESS

17	Process not created; illegal value specified for itemnum=7
18	Process not created; specified \$STDIN could not be opened
19	Process not created; specified \$STDLIST could not be opened
20	Process not created; string to be passed to new process invalid (pointer without length, length without pointer, or length exceeds stack size of calling process)
pin	16-bit signed integer by reference (required)
	Returns the process identification number (PIN) of the newly created process. This PIN is used by other intrinsics to reference the new process. If an error is detected, a value of zero is returned.
formaldesig	character array (required)
	Passes the name of the program file to be run. Terminate the string with any nonalphanumeric character other than a period (.) or a backslash (/). This parameter is equivalent to the $progfile$ parameter of the RUN command.)
itemnums	(NM) 32-bit signed integer array (optional)
	(CM) 16-bit signed integer array (optional)
	Specifies which <i>item</i> value is to be passed.
	Values passed may be passed by value.
items	(NM) 32-bit signed integer array (optional)
	(CM) 16-bit signed integer array (optional)
	Specifies if the <code>formaldesig</code> parameter contains a program name that is unrecognizable using MPE syntax, LIBSEARCH will result in a failed load.
Itemnum	Item Description
0	Indicates the end of the option list. No value is required in the corresponding <i>item</i> .
1	The address must be a byte address (type-coerced) containing the entry point name in the program where the new process is to begin execution (equivalent to the <code>entrypoint</code> parameter of the RUN command.) The name consists of a string of characters terminated by a blank.
2	A value passed to the new process (equivalent to the ${\tt PARM=}$ parameter of the ${\tt RUN}$ command.)

3 The load options for loading the program file of the new process, designated as:

(NM)

Bits (0:16) Zeros

Bits (16:16) Load options

(CM)

Bits (0:16) Load options

Item 3 has the same definition as the <code>loadflag</code> parameter of the <code>CREATE</code> intrinsic. If both itemnums 3 and 19 are specified, the LIBSEARCH option is ignored or if LIBSEARCH is set to a value other than its default (00), a warning is returned indicating the LIBSEARCH option was ignored.

- 4.5.6 (CM Only) Ignored if formaldesig specifies an NM program file; created using MPE V/E maximum default values (equivalent to the STACK=, DL=, and MAXDATA= parameters of the RUN command).
- 7 The priority class where the new process is scheduled (AS, BS, CS, DS, ES); is computed as (equivalent to the PRI= parameter of the RUN command.):

```
(ASCII of first character 256) + (ASCII of second
character)
```

The integer equivalents are:

AS = 16,723

8

9

10

BS = 16.979

CS = 17.235

DS = 17,491

ES = 17.747

If in user mode (nonprivileged), any priority class can be specified except AS; this is limited by the maximum priority assigned to the account by the system manager. If PM capability has been assigned, processes can be scheduled into all subqueues. A process in the linear queue AS or BS does not give up the CPU voluntarily, it could loop infinitely and prevent other processes from accessing the CPU. Default: The calling process priority class.

The address must be a byte address (type-coerced) containing a definition of the file to be used as \$STDIN for the new process (equivalent to the STDIN= parameter of the RUN command). Must contain an ASCII string (terminated by a carriage return) specifying the file to be used as \$STDIN (that is, everything after the FILE formaldesig=; portion of the file equation). If itemnum=8 is not specified, the default \$STDIN and \$STDLIST (current for the creating (parent) process) are used for the new process creation.

The address must be a byte address (type-coerced) containing a definition of the file to be used as \$STDLIST for the new process (equivalent to the STDLIST= parameter of the RUN command). If itemnum=9 is not specified, the default \$STDIN and \$STDLIST (current for the creating (parent) process) are used for the new process creation.

Specifying this item is equivalent to calling the ACTIVATE intrinsic with

the newly created process. The value passed is equivalent to the allow

parameter of ACTIVATE, except bit (31:1) is the parent activation bit and bit (30:1) is the child activation bit. 11 The address must be a byte address (type-coerced) containing information to be passed to the new process. The length of the string must be specified in itemnum=12 (equivalent to the INFO= parameter of the RUN command), accessible through the GETINFO intrinsic. The length (in bytes) of the string referenced by itemnum=11. The 12 maximum allowable value of the INFO string length is 1024 bytes. Accessible through the GETINFO intrinsic. 13 Not used. 14 The address must be a byte address (type-coerced) containing a definition of the file to be used as \$STDERR for the new process. If itemnum=14 is not specified. the \$STDERR (current for the creating (parent) process) is used for the new process creation. Redirecting output to \$STDERR permits the user to write errors to a user-specified disc file. 15-18 (NM Only) Reserved for the system. 19 (NM Only) The address (type-coerced) containing a list of unresolved external references found in formaldesig (equivalent to the XL= parameter of the RUN command). When formaldesig contains a name in MPE syntax, the file names must follow file naming conventions and be separated by commas. When formaldesig contains a name in HFS syntax, you must use an absolute pathname and the file names specified in this item must be fully qualified. If itemnums 3 and 19 are specified, the LIBSEARCH option in itemnum=3 is ignored or if LIBSEARCH is set to a value other than its default (00), a warning is returned indicating the LIBSEARCH option was ignored. The length of the string must be specified in itemnum=24. 20-22 (NM Only) Reserved for operating system. 23 (NM Only) The address (type-coerced) containing the name of a procedure to link unsatisfied references to. The name consists of a string of characters terminated by an ASCII carriage return character or a blank (equivalent to the UNSAT= parameter of the RUN command). (NM Only) The length of the string referenced by itemnum=19. 24 (NM Only) Reserved for operating system. 25 The address must be a byte address containing the maximum size (in 26 bytes) that the NM stack can grow (equivalent to the NMSTACK= parameter of the RUN command). 27 The address must be a byte address containing the maximum size (in bytes) that the NM heap can grow (equivalent to the NMHEAP= parameter of the RUN command).

# **Condition Codes**

CCE (2) Request granted.

CCG (0) Request granted. Check the createstatus parameter to see if warning

codes were returned. \CCL (1)\ Request denied. Check the

createstatus parameter to determine why the request was denied.

# **Related Information**

Intrinsics CREATE

Commands RUN

Manual Process Management Programmer's Guide

# **CTRANSLATE**

NM and CM callable.

Converts a string of characters between EBCDIC and ASCII, or between EBCDIK (HP-specific version of EBCDIC) and KANA8 (8-bit, Japanese International Standard (JIS) version of USASCII code).

# **Syntax**

### **Parameters**

transcode	16-bit signed integer by value (required)
	Passes one of the following translation identifiers:
VaIue	Meaning
0	User-supplied table specified in the transtable parameter
1	Convert EBCDIC to ASCII
2	Convert ASCII to EBCDIC
3	Reserved for operating system
4	Reserved for operating system
5	Convert EBCDIK to KANA8 (JIS)
6	Convert KANA8 (JIS) to EBCDIK
inbuffer	character array (required)
	Passes the string of characters to be translated.
outbuffer	character array (optional)
	Passes the translated character string. If an <code>outbuffer</code> parameter is not specified, all translation occurs within <code>inbuffer</code> . The <code>inbuffer</code> and <code>outbuffer</code> parameters can specify the same array.
bufferlength 16-bit signed integer by value (required)	
	Passes the number of characters to be converted.
transtable	character array (required when transcode=0, otherwise optional)
	Passes the user-defined translation table. The contents and order of transtable define the translation process. Transtable must be <= 256 bytes. Transtable is constructed so that each byte corresponds to a byte value in the source string to be translated. For example, the first byte in

 $\label{lem:code} \textit{transtable} \ \textit{gives} \ \textit{the} \ \textit{code} \ \textit{to} \ \textit{be} \ \textit{substituted} \ \textit{for} \ \textit{source} \ \textit{bytes} \ \textit{whose} \ \textit{value} \\ \textit{is} \ \textit{0}.$ 

# **Condition Codes**

- CCE (2) Request granted. Translation performed successfully.
- CCG (0) Not returned.
- CCL (1) Request denied. An error occurred.

### **Related Information**

Manual Data Types Conversion Programmer's Guide

# **DASCII**

NM and CM callable.

Converts a 32-bit binary number to a specified base and represents it as a numeric ASCII string.

# **Syntax**

### **Functional Return**

numchar 16-bit signed integer (assigned functional return)

Returns the number of characters in the resulting string.

### **Parameters**

binvalue	32-bit signed integer by value (required)
	Contains the binary number to be converted to an ASCII string.
base	16-bit signed integer by value (required)
	Contains one of the following translation identifiers:
	If any other number is entered in this parameter, the intrinsic causes the process to abort.
VaIue	Meaning
8	Convert to octal (pad with zeros)
10	Convert to decimal (left-justified)
-10	Convert to decimal (right-justified)
16	Convert to hexadecimal (pad with zeros)
asciieqv	character array (required)
	Returns the converted value. Must be long enough to contain the result (<= 11 characters).
	• For actal conversions (be see 9) 11 characters (including leading zeros)

- For octal conversions (base=8), 11 characters (including leading zeros) are returned; numchar returns the number of significant
  - (right-justified) characters (excluding leading zeros). If *binvalue*=0, the length returned is 1.
- For decimal conversions (base=10), binvalue is considered a 32-bit twos complement integer ranging from -2,147,483,648 to +2,147,483,647. If binvalue=0, only one zero character is returned in asciieqv; numchar returns the total number of characters (including

the sign). For example, if binvalue=0, the length returned is 1.

- For decimal right-justified conversions (base=-10), the result is right-justified in asciieqv; the least significant digit is in asciieqv(-1), the next least significant digit is in asciieqv(-2), and so on.
- For right-justified conversions, the character array where the converted value is to be placed must specify the rightmost byte where data is placed. For example, if <code>asciieqv</code> is a 10 byte array declared as:

```
VAR
MYSTRING : ARRAY [1..10] OF CHAR;
```

then you must specify it in the ASCII intrinsic call as follows (for right justification):

```
NUMCHAR:=ASCII(VALUE,-10&
,WADDRESS(MYSTRING[10]));
```

The result is right-justified in <code>asciieqv</code>, with the rightmost digit of the result contained in the last (rightmost) byte of <code>asciieqv</code>.

• For hexadecimal conversions (base=16), 8 characters (including leading zeros) are returned. The digits can be 0..9 and A..F. Numchar returns the number of significant (right-justified) characters (excluding leading zeros). For example, if binvalue=32, numchar is 2 and asciieqv will be 00000020.

### **Related Information**

Intrinsics ASCII

Manual Data Types Conversion Programmer's Guide

# **DATELINE**

NM and CM callable.

Returns the current date and time, including the day of week, month, day, year, hours, and minutes.

# **Syntax**

CA DATELINE(datebuffer);

### **Parameters**

datebuffer character array (required)

Returns the date and time information, in a 27-character array, in the format:

FRI, MAY 19, 1989, 12:06 PM

# **Related Information**

Intrinsics ALMANAC

### **DBINARY**

NM and CM callable.

Converts a numeric ASCII string to a 32-bit binary value. The numeric ASCII string can be octal, hexadecimal, or decimal.

# **Syntax**

```
I32 CA I16V dbineqv:=DBINARY(dasciieqv,length);
```

### **Functional Return**

dbineqv

32-bit signed integer (assigned functional return)

Returns the converted 32-bit binary value.

### **Parameters**

dasciieqv

character array (required)

Passes the octal or signed decimal number (in ASCII characters) to be converted. If the character string begins with a percent sign (%), it is treated as an octal value. If the character string begins with a dollar sign (\$), it is treated as a hexadecimal value. In this case, the string must be less than 6 characters and only 0 through 9, a through f, and A through F are allowed. The maximum hex strings are \$ffff and \$7fff. If the string begins with a plus sign, minus sign, or a number, it is treated as a decimal value. Leading blanks are not allowed and are treated as illegal characters.

length

### 16-bit signed integer by value (required)

Returns the length (number of bytes) of the ASCII-coded value:

- If the value of length is 0, the intrinsic returns 0 to the calling process.
- If the value of <code>length</code> is negative, the intrinsic causes the process to abort.

### **Condition Codes**

- CCE (2) Request granted. A 32-bit binary value is returned to the process.
- CCG (0) Request denied. A word overflow, possibly resulting from too many characters (dasciieqv number too large), occurred in the value (dbineqv) returned.
- CCL (1) Request denied. An illegal character was encountered in dasciieqv. For example, the digits 8 or 9 were specified in an octal value.

# **Related Information**

Intrinsics BINARY

Manual Data Types Conversion Programmer's Guide

### **DEBUG**

NM and CM callable.

Invokes the debug facility from an interactive program and allows object code to be analyzed.

**NOTE** Consult the *MPE/iX System Debug Reference Manual* before attempting to use the debug facility.

# **Syntax**

DEBUG;

# **Operation Notes**

The debug facility has its own set of commands and a symbolic window display feature. The intrinsic call acts as a hard-coded breakpoint. Execution of the calling program is halted and the debug facility prompt is displayed. If the call is made from a batch program, it is ignored.

### **Related Information**

Manual MPE/iX System Debug Reference Manual

### **DLSIZE**

NM and CM callable.

Causes the area between DL and DB in the compatibility mode (CM) stack to be expanded or contracted within the CM stack segment.

# **Syntax**

### **Functional Return**

dldbsize

16-bit signed integer (assigned functional return)

Returns the granted number of half words for the DL-to-DB area. This value is negative, unless error condition CCL (1) is returned; a positive value is possible.

### **Parameters**

size

16-bit signed integer by value (required)

Passes the desired number of half words for the DL-to-DB area, represented by a negative value. A size of 0 is permitted and resets the DL-to-DB area of the CM stack to the original value assigned when the process was created (initial DL). The size granted is the absolute value of size, rounded up so that the distance between the beginning of the segment and DB is a multiple of 128 half words.

# **Operation Notes**

If expanding, all information in the area between DL and DB is saved. If contracting, all information in the area between DL and DB is lost.

If the DL area has been expanded, it can be contracted by calling DLSIZE with a size parameter requesting a smaller DL-to-DB area.

When called from programs running in NM the DLSIZE intrinsic affects the CM stack only; programmatic expansion and contraction in NM is not necessary.

### **CAUTION**

Because of differences between DB-relative addressing (used in compatibility mode) and virtual addressing (used in native mode), calls to the  ${\tt DLSIZE}$  intrinsic in mixed mode programming may cause stack corruption.

Hewlett-Packard does not recommend using the DLSIZE intrinsic in programs that move between Native mode and compatibility mode.

### **Condition Codes**

- CCE (2) Request granted. The value returned is >= the value requested.
- CCG (0) Request denied. The requested size exceeded the maximum limit allowed. The maximum limit allowable is granted, and its size is returned.
- CCL (1) Request denied. An illegal size parameter was specified, the size requested is less than the initial DL size, or the size parameter was a positive integer. The original area size, assigned when the CM stack segment was created, is granted.

### **Related Information**

Manual Introduction to MPE XL for MPE V Programmers

### **DMOVIN**

NM and CM callable.

Copies data from an extra data segment into a data area. Data segment management (DS) capability is required.

NOTE

Data segment management (DS) intrinsics are not recommended for use in the NM programming environment; use of DS intrinsics in NM degrades an NM program's performance.

### **Syntax**

```
U16V
                  T16V
                            T16V
                                     TJ16A
DMOVIN(index,displacement,number,location);
```

### **Parameters**

16-bit unsigned integer by value (required) index

> Specifies the index of the extra data segment, obtained from a GETDSEG intrinsic call.

displacement 16-bit signed integer by value (required)

Specifies the displacement, in half words, of the first half word in the string to be transferred from the first half word in the data segment. This value must be >=0.

number 16-bit signed integer by value (required)

Specifies the size, in half words, of the data string to be transferred. This

value must be  $\geq =0$ .

16-bit unsigned integer array (required) location

Contains the array (buffer) in the stack where the data string is to be

moved.

# **Operation Notes**

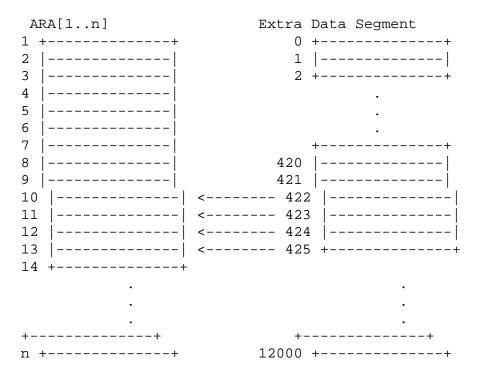
When DMOVIN is called, a bounds check is initiated to ensure that the data is taken from within the data segment boundaries and moved to an available data area. For example, in <Undefined Cross-Reference>, to move four half words from locations 422 through 425 of the extra data segment (whose index is 21) to array ARA (located in your data area), the intrinsic call would be:

```
DMOVIN(21,422,4,ARA[10]);
```

The index is 21 (refer to GETDSEG); displacement within the data segment is 422; the number of half words to move into the data area is 4; and the location to begin

transferring the data is the address of ARA[10]. If ARA is an array of half words, the four half words are moved to ARA[10] through ARA[13], as shown in <Undefined Cross-Reference>.

Figure 4-1. DMOVIN Data Movement.



# **Condition Codes**

CCE (2) Request granted.

CCG (0) Request denied. A bounds-check failure occurred.

CCL (1) Request denied. Illegal index or number parameter.

### **Related Information**

Intrinsics DMOVOUT, GETDSEG

Manual Introduction to MPE XL for MPE V Programmers

### **DMOVOUT**

NM and CM callable.

Copies data from the data area to an extra data segment. Data segment management (DS) capability is required.

NOTE

Data segment management (DS) intrinsics are not recommended for use in the NM programming environment; use of DS intrinsics in NM degrades the NM program's performance.

### **Syntax**

```
U16V I16V I16V U16A

DMOVOUT(index, displacement, number, location);
```

### **Parameters**

index 16-bit unsigned integer by value (required)

Specifies the index of the extra data segment, obtained from a GETDSEG intrinsic call.

displacement 16-bit signed integer by value (required)

Specifies the displacement, in half words, of the first half word in the string to be transferred from the first half word in the data segment. This value must be >=0.

number 16-bit signed integer by value (required)

Specifies the size, in half words, of the data string to be passed. This value

must be >=0.

location 16-bit unsigned integer array (required)

Passes the data string to be moved to the extra data segment.

# **Operation Notes**

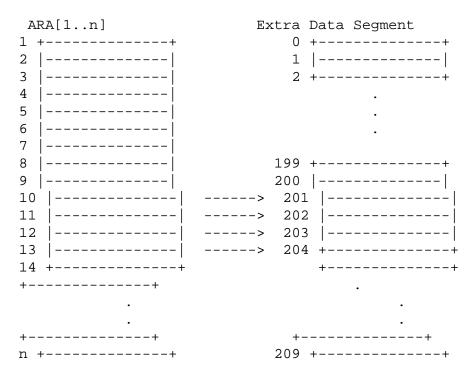
When DMOVOUT is called, a bounds check is initiated to ensure that the data is taken from within an available data area and moved to an area within the extra data segment boundaries. For example, in <Undefined Cross-Reference>, to move four half words from ARA[10] to the data segment whose <code>index</code> is 2 (from a <code>GETDSEG</code> call), starting at location 201 within the segment, the intrinsic call could be:

```
DMOVOUT (2,201,4,ARA[10]);
```

The *index* is 2; the *displacement* within the data segment is 201; the *number* of half words to be moved to the data segment is 4; and the starting *location* of the data is the address of ARA[10]. If ARA is an array of half words, the four half words, from ARA[10] to

ARA[13], are moved to half word offset 201 through 204 of the data segment, as shown in <Undefined Cross-Reference>.

Figure 4-2. DMOVOUT Data Movement.



### **Condition Codes**

CCE (2) Request granted.

CCG (0) Request denied. Out of bounds-check failure.

CCL (1) Request denied. Illegal index or number parameter.

### **Related Information**

Intrinsics DMOVIN

Manual Introduction to MPE XL for MPE V Programmers

# **ENDLOG**

NM and CM callable.

Posts a record to the logging file marking the end of a logical transaction. When the record is posted, ENDLOG flushes the user logging memory buffer to ensure that the record gets to the logging file. User logging (LG) or system supervisor (OP) capability is required.

# **Syntax**

```
I32 U16A I16 I16 I16
ENDLOG(index,data,length,mode,logstatus);
```

### **Parameters**

### index 32-bit signed integer by reference (required)

Passes the access to the user logging system. This is the value returned in the <code>index</code> parameter of the <code>OPENLOG</code> intrinsic.

### data 16-bit unsigned integer array (required)

Passes the information to be logged. A log record contains 128 half words, where 119 half words are available for writing data. For the most efficient use of log file space, structure arrays with lengths in multiples of 119 half words.

### length 16-bit signed integer by reference (required)

Passes the length of the data in data. A positive value indicates half words, while a negative value indicates bytes. If the length is greater than 119 half words (or 238 bytes), the information in data is divided into two or more physical log records.

### mode 16-bit signed integer by reference (required)

Passes a value indicating whether the logging process should suspend your process if it cannot complete your request for service immediately. If it is not possible to log the transaction and <code>mode</code> is set to 1 (nowait), the <code>ENDLOG</code> intrinsic indicates through <code>logstatus</code> that it could not complete your request.

VaIue	Meaning
0	Wait
1	Nowait

### logstatus 16-bit signed integer by reference (required)

Returns one of the following values, indicating the success/failure of the intrinsic call:

VaIue Meaning

0	Successful
1	Nowait mode requested, and the user logging process is busy $ \\$
2	Parameter out of bounds
4	Incorrect index parameter passed
5	Incorrect mode parameter passed
9	Error occurred while writing
12	System out of disk space; user logging cannot proceed
14	Invalid access
15	End-of-file encountered

# **Operation Notes**

Use the data parameter of this intrinsic to post user data to the logging file. This use of <code>ENDLOG</code> is similar to using the <code>WRITELOG</code> intrinsic, but also denotes the end of a logical transaction.

# **Related Information**

Intrinsics WRITELOG, OPENLOG

Manual User Logging Programmer's Guide

### **EXPANDUSLF**

NM and CM callable.

Changes length of a USL file by creating a USL file with the *increment* length longer or shorter than the USL file specified by *uslfnum*. The old USL file is copied to the new file with the same file name; the old USL file is then deleted.

NOTE

A USL contains CM object code and is meaningful only in the CM program development process.

### **Syntax**

### **Functional Return**

filenum 16-bit signed integer (optional)

Returns the new file number. If an error occurs (condition code returns CCL (1)), an error number is returned. The condition code must be tested immediately upon return from this intrinsic. If an error number is used instead of a file number in the uslfnum parameter, unpredictable results occur. Following are the possible error numbers and their meanings:

VaIue	Meaning
0	File specified by uslfnum was empty, an unexpected end-of-file was encountered when reading the old USL file, or an unexpected end-of-file was encountered when writing the new uslfnum
1	Unexpected I/O error occurred; can occur on the old USL file, or the new uslfnum where the information is being copied to
7	Unable to open the new USL file
8	IUnable to close (purge) the old USL file
9	Unable to close (save) the new USL file
10	Unable to close \$NEWPASS
11	Unable to open \$OLDPASS

### **Parameters**

uslfnum 16-bit signed integer by value (required)

Passes the file number of the file.

# increment 16-bit signed integer by value (required)

Passes the number of records the length of the USL file is to be changed:

- If a positive value, the new USL file is longer than the old USL.
- If a negative value, the new USL file is shorter than the old USL.

### **Condition Codes**

CCE (2) Request granted. The new file number is returned.

CCG (0) Not returned.

CCL (1) Request denied. An error number was returned to filenum.

### **Related Information**

Intrinsics ADJUSTUSLF

Manual MPE Segmenter Reference Manual

# **FATHER**

NM and CM callable.

Returns the process identification number (PIN) of the parent calling process. Process handling (PH) capability is required.

# **Syntax**

```
I16
pin:=FATHER;
```

### **Functional Return**

pin 16-bit signed integer (assigned functional return)

Returns the process identification number (PIN) of the parent process.

### **Condition Codes**

CCE (2) Request granted. The parent is a user process.

CCG (0) Request granted. The parent is a job or session main process (logon CI).

CCL (1) Request granted. The parent is a system process.

### **Related Information**

Manual Process Management Programmer's Guide

# **FCHECK**

NM and CM callable.

Returns specific details about error conditions that occurred when a file system intrinsic returns a condition code indicating an I/O error. FCHECK applies to files on any device.

# **Syntax**

```
I16V
                 I16
                          I16
                                   I32
                                            I16
FCHECK(filenum, fserrorcode, translog, blocknum, numrecs);
```

### 1

**Error Code** 

0 1

2

Parameters		
filenum	16-bit signed integer by value (optional)	
	Passes the file number of the file for which error information is to be returned. If $filenum$ is set to zero or if it is not specified, error information is returned about the last failed FOPEN call.	
fserrorcode	16-bit signed integer by reference (optional)	
	Returns a file system error code indicating the type of error that occurred.	
translog	16-bit signed integer by reference (optional)	
	Returns the number of half words read or written if an I/O error occurred. (This value is recorded in the transmission log.)	
blocknum	32-bit signed integer by reference (optional)	
	Returns the physical record count for a nonspoolfile or the logical record count for a spoolfile:	
	• For fixed-length and undefined-length record files, the physical count is the number of physical records transferred to or from the file since FOPEN.	
	<ul> <li>For variable-length record files, the physical count is the last rewind, rewind/unload, space forward or backward to tape mark.</li> </ul>	
numrecs	16-bit signed integer by reference (optional)	
	Returns the number of logical records in the bad block (blocking factor).	
	(ASC only) This parameter is not meaningful for asynchronous devices.	

3 Required parameter missing

**Description** 

Illegal capability

Successful or end-of-file (EOF)

Illegal DB register setting

# Command Definitions (ABORTSESS - FCLOSE)

# **FCHECK**

4	Disk space allocation disabled on all domain disks
5	DRT number >511
5	Device has no spare blocks available
7	Unformatted or uninitialized media on device
3	Illegal parameter value
9	Invalid file type specified in foption
10	Invalid record size specification
11	Invalid resultant block size
12	Record number out of range
13	Cannot open file multiaccess
15	Exceeded maximum file opens for write access
16	More than 255 opens of a file
17	Magnetic tape runaway
18	Device powered up
19	Forms control was reset
20	Invalid operation requested (for example, terminal type set to $-24$ which is an invalid entry)
21	Data parity error
22	Timeout (read timeout value set with FCONTROL itemnum=4)
23	End-of-tape
24	Device not ready; not online, modem dsr signal not "high", or line disconnected)
25	No write ring on tape
26	Transmission error
27	I/O timeout; block mode read timer expired (timer set by system, not user changeable)
28	28Timing error; data arrived at controller faster than it could be serviced (data overrun)
29	29Start I/O (SIO) failure
30	Unit failure
31	End-of-line (EOL) special character terminator or additional end-of-record (AEOR) character (defined by FCONTROL itemnum=25)
32	Software abort of I/O operation (for example, an ABORTIO command was entered)
33	Data lost or no buffer available
34	Unit not online
35	Data set not ready

36	Invalid disk address	
37	Invalid memory address	
38	Tape parity error	
39	Recovered tape error	
40	Operation inconsistent with access type	
41	Operation inconsistent with record type	
42	Operation inconsistent with device type (for example, attempted to set an invalid line speed through FCONTROL $itemnum=11$ )	
43	Write exceeds record size	
44	Update at record zero	
45	Privileged file violation	
46	Out of disk space	
47	I/O error on a file label	
48	Invalid operation; multiple file access	
49	Unimplemented function	
50	Nonexistent account	
51	Nonexistent group	
52	Nonexistent permanent file	
53	Nonexistent temporary file	
54	Invalid file reference	
55	Device unavailable	
56	Invalid device specification	
57	Out of virtual memory	
58	No file passed	
59	Standard label violation	
60	Global RIN not available or insufficient system resources	
61	Out of group disk space	
62	Out of account disk space	
63	No nonshareable device capability	
64	Program not prepared with multiple RIN capability	
66	Plotter limit switch reached	
68	Insufficient system resources	
69	I/O error	
70	I/O error while printing header/trailer, or an FOPEN or FCLOSE failed	

Chapter 4 109

# Command Definitions (ABORTSESS - FCLOSE)

# **FCHECK**

71	Too many files open		
72	Invalid file number		
73	Bounds violation		
74	No room in stack for file entry		
77	Nowait I/O operation pending		
78	No nowait I/O pending for any file		
79	No nowait I/O pending for any special file		
80	Spoolfile size exceeds configuration		
81	No spool class defined in system		
82	Insufficient space in spool class for I/O request		
83	I/O error on spoolfile		
84	Device unavailable for spoolfile		
85	Operation inconsistent with spooling (for example, attempt to read hardware status)		
86	Spooling internal error		
87	Bad spoolfile block		
88	Nonexistent spoolfile		
89	Power failure		
90	Exclusive violation; file being accessed		
91	Exclusive violation; file accessed exclusively		
92	Lockword violation		
93	Security violation		
94	User not creator		
95	Read not completed; the terminal user pressed $\mbox{\bf BREAK}$ (The user must enter the RESUME command to continue. The file system sees the restart, the application does not.)		
96	Disk I/O error		
97	No control-Y PIN		
98	Read timer overflow; read exceeded maximum capacity of read timer (655.35 seconds)		
99	BOT and backspace tape		
100	Duplicate permanent file name		
101	Duplicate temporary file name		
102	I/O error on directory		
103	Permanent directory overflow		

104	Temporary directory overflow
105	Bad variable block structure
106	Extent size exceeds maximum
107	Insufficient space for user labels
108	Invalid file label
109	Invalid carriage control
110	Attempt to save permanent file as temporary
111	No save files (SF) capability
112	No mountable volumes (UV) capability
113	Volume set not mounted; mount problem
114	Volume set not dismounted; dismount problem
115	Attempted rename across volume sets rejected
116	Invalid tape label FOPEN/HPFOPEN parameters
117	Attempted write on an unexpired tape file
118	Invalid header or trailer tape label
119	I/O error positioning tape for tape labels
120	Attempted write on an IBM standard tape label
121	Tape label lockword violation
122	Tape label table overflow
123	End of tape volume set
124	Attempt to append labeled tape
125	Expiration date later than preceding file
126	Character set number must be between 0 and 31
127	Form number must be between 0 and 31
128	Logical page number must be between 0 and 31
129	Vertical format number must be between 0 and 31
130	Number of copies must be between 1 and 32,767
131	Number of overlays must be between 1 and 8
132	Page length parameter must be between 12 (=3) and 68 (=17)
133	Picture number must be between 0 and 31
134	Extended capability parameter must be 0 (OFF) or 1 (ON)
137	Defective track on foreign disk
138	Track does not exist on foreign disk
139	Deleted record on IBM diskette

Chapter 4 111

# Command Definitions (ABORTSESS - FCLOSE)

# **FCHECK**

148	Inactive RIO record	
149	Missing item number or return variable	
150	Invalid itemnum	
151	Undefined file type	
152	Unrecognized option in FOPEN/HPFOPEN device parameter	
153	Expecting semicolon (;) or carriage return in FOPEN/HPFOPEN device parameter	
154	Environment file open error	
155	File not environment file; check file code or record size	
156	Header record incorrect	
157	Uncompiled environment file	
158	Error reading environment file	
159	Error closing environment file	
160	Error doing FDEVICECONTROL from environment file	
161	Too many parameters in device string overflow	
162	Expecting "=" after option in device parameter	
163	Incorrect ENV backreference in file equation	
164	Device parameter too large or missing carriage return	
165	Invalid density specification	
166	FFILEINFO failed while accessing remote spoolfile	
167	Spoolfile label error; cannot insert environment file name	
168	Item not supported on remote system	
170	Record marked deleted; pointer positioned to a record marked for deletion	
171	(KSAM) Duplicate key value not allowed	
172	(KSAM) Key not found; invalid key value	
173	(KSAM) tcount parameter larger than record size	
174	(KSAM) Cannot get extra data segment	
175	(KSAM) Internal KSAM error	
176	(KSAM) Illegal extra data segment	
177	(KSAM) Too many extra data segments for this process	
178	(KSAM) Not enough virtual memory for extra data segment	
179	(KSAM) File must be locked before issuing this intrinsic	
180	(KSAM) KSAM file must be rebuilt; KSAM version does not handle a file built by previous version	

181	(KSAM) Invalid key starting position	
182	(KSAM) File empty	
183	(KSAM) Record does not contain all keys	
184	(KSAM) Invalid record number	
185	(KSAM) Sequence error in primary key	
186	(KSAM) Invalid key length	
187	(KSAM) Invalid key specification	
188	(KSAM) Invalid device specification	
189	(KSAM) Invalid record format	
190	(KSAM) Invalid key blocking factor value	
191	(KSAM) Record does not contain search key for deletion; specified key value points to record not containing that value	
192	(KSAM) System failure occurred while KSAM file was opened	
193	(KSAM) \$STDIN/\$STDLIST cannot be redirected to KSAM files	
194	(KSAM) KSAM files not allowed for global AFTs	
196	(KSAM) Language not supported	
197	(KSAM) native language internal error	
198	(KSAM) Invalid version number in KSAM file	
201	(DS) Unable to access DSLINE table	
204	(DS) Unable to allocate an extra data segment for DS/DSN 3000	
205	(DS) Unable to expand the DS/DSN 3000 extra data segment	
214	(DS) Requested DS line has not been opened with a ${ t DSLINE}$ command	
216	(DS) Message rejected by remote computer	
217	(DS) Insufficient amount of user stack available	
221	(DS) Internal DS error; invalid message format	
224	File equations for a remote file constitute a loop	
227	RFA/RDBA could not find or create a remote session	
239	Communication interface error; trace malfunction	
240	(DS) Local communication line not opened by operator	
241	(DS) DS line in use exclusively or by another subsystem	
242	(DS) Internal DS software malfunction	
243	(DS) Remote computer not responding	
246	Communications interface error; remote computer disconnected	
249	Communications interface error; unable to enter remote session	

Chapter 4 113

# Command Definitions (ABORTSESS - FCLOSE)

# **FCHECK**

255	Communications interface error; connection lost		
302	Invalid item number for FDEVICECONTROL		
303	Invalid access for item number to FDEVICECONTROL		
304	Attempt to change terminal parity in 8-bit mode		
305	Invalid format in terminal configuration file		
306	Checksum error in terminal configuration file		
307	Passed value to FDEVICECONTROL less than minimum		
308	Passed value to FDEVICECONTROL greater than maximum		
309	Passed value to FDEVICECONTROL is unsupported		
310	Count to FDEVICECONTROL insufficient for return information		
311	$Count\ to\ {\tt FDEVICECONTROL}\ greater\ than\ available\ store\ information$		
312	Passed special character has previously defined function		
313	Incompatible version of the file		
350	KSAM lock table full		
351	Too many record locks in one process		
352	Record was locked already		
353	File must be unlocked before issuing this intrinsic		
354	Data integrity violation		
355	File is locked by another process		
356	Lock request rejected due to potential deadlock		
357	Data may be invalid because file is locked by others		
391	Name cannot be expressed using the specified syntax		
392	Rename for the given file type is not supported		
393	UID-GID database could not be found		
394	User information not found in uid database		
395	Group information not found in gid database		
396	User lacks read acd (racd) access		
397	A component in the pathname is not a directory		
398	User lacks traverse directory (td) access		
399	File attributes are not expressible as foptions		
400	Name syntax specified is invalid		
401	Unknown system file specified		
402	Invalid character found in mpe syntax name		
403	Wild card characters found in file name		

404	Backreferenced file is not allowed
405	System files are not allowed
406	Remote environment specification is not allowed
407	Invalid usage of a character class
408	Missing file name component
409	File name did not start with an alphabetic characte
410	Specified file name is too long
411	Lockword in backreferenced file name is not allowed
412	Lockword in wildcarded file name is illegal
413	Lockword is missing
414	Lockword did not start with an alphabetic character
415	Specified lockword is too long
416	Group name is missing
417	Group name did not start with an alphabetic character
418	Specified group name is too long
419	Account name is missing
420	Account name did not start with alphabetic character
421	Specified account name is too long
422	Remote environment specification is invalid
423	NS3000 is not present on the system
424	Remote environment specification is missing
425	Remote environment specification is too long
426	HFS name component is too long
427	HFS pathname is too long
428	HFS pathname exceeded the number of levels supported
429	HFS pathname began with hyphen (-) character
430	HFS pathname began with two slashes (//)
431	Lower case characters are not allowed
432	Wild carded name may match an incorrect syntax
433	Specified name is not identifiable in any syntax
434	Lockword specification is not allowed
435	Illegal attempt to escape into hfs syntax from an mpe-only syntax name
436	Illegal character found in hfs pathname
451	The specified file code is invalid in this context

Chapter 4 115

# Command Definitions (ABORTSESS - FCLOSE)

# **FCHECK**

452	File privilege level is invalid in this context
453	The specified file is write protected
454	The specified record type is invalid
455	The file type specified is invalid
456	File type specified is only supported in MPE namespace
457	Component of path does not exist
458	Trying to read/write to a pipe or FIFO and O_NONBLOCK is set
459	Trying to write to a pipe but it was not opened for read
460	Specified file domain not supported in the given namespace
461	User lacks create directory (CD) access
462	User lacks delete directory (DD) access
463	Write access disabled on device media
464	Too many symbolic links encountered in the pathname
465	Unable to create FLOD data structure
466	Unable to delete FLOD data structure
467	Unable to issue another lock request, limit reached
468	Internal HPFLOCK error
469	File was opened with dynamic locking, use FLOCK
470	Lock held by another process, request denied
471	No FLOD exists, incompatible file type
472	No such lock exists
473	Whence parameter out of bounds
474	Length parameter out of bounds
475	Start parameter out of bounds
476	Internal HPFLOCK error
477	Lock extends beyond the file limit
478	Internal HPFLOCK error, flod marked invalid
479	No GUFD exists, incompatible file type
480	No GDPD exists, incompatible file type
481	Command parameter out of bounds
482	Lock parameter out of bounds
483	PIN parameter out of bounds
484	Interrupt occured while waiting for lock
485	Size parameter out of bounds

486	Invalid file type
487	Lock type and file access incompatible
488	Conflicting read format
489	Tthe file type is not a symbolic link file
490	Tried to reply to waiters and none were found
491	Trying to deallocate a PLFD that is locked by another thread
492	Trying to deallocate a PLFD that isn't locked by your thread
493	An invalid operation for threads
494	A read or write operation was interrupted by a signal
495	Exec call failed because a file could not be closed
496	Open was interrupted by a signal and wasn't completed

# **Operation Notes**

FCHECK is used to determine the error conditions of the last failed FOPEN intrinsic call (even if a file number was not returned) by setting the filenum parameter to zero. In this case, only fserrorcode returns valid information.

Do not use FCHECK to determine error conditions of a last failed HPFOPEN call; error conditions are returned in the HPFOPEN status parameter.

#### **Condition Codes**

CCE (2) Request granted.

CCG (0) Not returned.

CCL (1) Request denied. The file number passed by filenum is invalid, or a bounds violation occurred while processing this request (fserrorcode=73).

## **Related Information**

Manuals Accessing Files Programmer's Guide, Using KSAM XL, and Asynchronous Serial Communications Programmer's Reference Manual

Chapter 4 117

# **FCLOSE**

NM and CM callable.

Terminates access to a file on any device.

## **Syntax**

I16V I16V I16V
FCLOSE(filenum, disposition, security code);

#### **Parameters**

filenum 16-bit signed integer by value (required)

Passes the file number of the file to be closed.

disposition 16-bit signed integer by value (required)

Passes the disposition of the file, significant only for files on disk and

magnetic tape; ignored for spooled and hot printers.

(ASC) This parameter is not meaningful for asynchronous devices.

NOTE This disposition can be overridden by a corresponding parameter in a FILE command entered prior to program execution.

The disposition options are:

#### Bits Value/Meaning

13:3 Domain disposition:

No change. The disposition remains as it was before the file

was opened. If the file is new, it is deleted by FCLOSE; otherwise, the file is assigned to the domain it belonged to previously. An unlabeled tape file is rewound and a labeled tape

is rewound and unloaded.

Close as a permanent file. If the file is a disk file, it is saved in

the system file domain. A new or old temporary file on disk has an entry created for it in the system file directory. If a file of the same name already exists in the directory, an error code is returned and the file remains open. If the file is a permanent file on disk, this domain disposition has no effect. If the file is stored

on magnetic tape, the tape is rewound and unloaded...

Close as a temporary job file (rewound). The file is retained in

your temporary (job/session) file domain and can be requested by any process within your job/session. If the file is a disk file, the file name is checked. If a file of the same name already exists in the temporary file domain, an error code is returned and the file remains open. If a file resides on unlabeled magnetic tape, the

		tape is rewound. If the file resides on labeled magnetic tape, the tape is backspaced to the beginning of the opened file
	011	Close as a temporary job file (not rewound). This option has the same effect as domain disposition 010, except that tape files are not rewound. In the case of unlabeled magnetic tape, if this FCLOSE is the last done on the device (with no other FOPEN/HPFOPEN calls outstanding), the tape is rewound and unloaded. If the file resides on a labeled magnetic tape, the tape is positioned to the beginning of the next file on the tape
	100	Release the file. The file is deleted from the system
	101	Makes a permanent standard disk file temporary (valid only for standard disk files with either fixed-length, variable-length, or undefined-length record formats). The file is removed from the permanent file directory and inserted into the temporary file directory. (PM capability is required for this option.).
11:2	-	isposition (valid only for standard disk files with either undefined-length, or variable-length record formats):
	00	Does not return any disk space allocated beyond the end-of-file marker.
	01	Returns any disk space allocated beyond the end-of-file (EOF) marker to the system. The EOF becomes the file limit; records cannot be added to the file beyond the EOF.
	10	Returns any disk space allocated beyond the end-of-file (EOF) marker to the system. The file limit remains the same; records can be added to the file beyond EOF, up to the file limit. The disk space disposition takes effect on each FCLOSE.
10.1 Set EOF to File Limit on Close  This flag indicates whether or not to set the EOF of a file close time. This is primarily useful when the file has been mapped access. The FPOINT and FCONTROL(6) intrins		File Limit on Close
		icates whether or not to set the EOF of a file to the file limit at his is primarily useful when the file has been opened for user ass. The FPOINT and FCONTROL(6) intrinsics can be used to of a file to any value except the file limit. This option can be situation to set the EOF to the file limit.
	value	meaning
	0	Do not change the EOF from its current value
	1	Move the EOF to the file limit
0:7	Reserved for t	the system.
NOTE	(maintained by when a file is cl FOPEN/HPFOPEN	pened with the FOPEN/HPFOPEN intrinsic, the file count the operating system for each file) is incremented by one; osed, the file count is decremented by one. If more than one is in effect for a particular file, its domain disposition is saved by the FCLOSE call until the file count is decremented to zero;

Chapter 4 119

the saved disposition is the smallest nonzero disposition parameter specified for all FCLOSE calls issued against the file.

For example, the file XYZ is opened three successive times by a process. The first FCLOSE *disposition* is 1, the second is 2, and third is 3. On the last FCLOSE, a *disposition* of 1 will occur.

The disposition can also be effected by file equations and HPFOPEN item 50

Multiple access is NOT required to have a problem here as you can do a file equation, HPFOPEN and FCLOSE with one user, one time and the disposition is the "lowest" of all specified.

## securitycode 16-bit signed integer by value (required)

Returns the type of security initially applied to the file (significant for new permanent files only). The valid options are:

Value	Meaning
0	Unrestricted access; can be accessed by any user, unless prohibited
1	Private file creator security; can be accessed only by the creator
The security	rcode parameter selects the security mask assigned to new

The securitycode parameter selects the security mask assigned to new permanent files whether or not the file is within an MPE group.

(ASC) This parameter is not meaningful for asynchronous devices.

# **Operation Notes**

FCLOSE deletes buffers and control blocks where the process accessed the file. It also deallocates the device where the file resides, and it can change the <code>disposition</code> of the file. If <code>FCLOSE</code> calls are not issued for all files opened by the process, the calls are issued automatically by the operating system when the process terminates. All magnetic tape files are left offline after <code>FCLOSE</code> calls, to indicate that the system operator can remove them.

For circular files, deletion of disk space beyond the end of file is not allowed. Such a request is not an error but no operation is performed. For RIO files, cutback disposition works the same as for flat files: if you have any access to the file other than read and you call FCLOSE with disp=%10, the file is closed, the space beyond the EOF is returned to the system, the file's limit is changed to EOF, and no error is returned.

The FCLOSE intrinsic can be used to maintain position when creating or reading a labeled tape file that is part of a volume set:

- If the file is closed with a *disposition* code of 3, the tape does not rewind but remains positioned at the next file.
- If the file is closed with a <code>disposition</code> code of 2, the tape rewinds to the beginning of the file, but is not unloaded.
- A subsequent request to open the file does not reposition if the sequence (seq) subparameter of formmsg in FOPEN/HPFOPEN specifies NEXT or the default (1).

- A disposition code of 1 (rewind and unload) implies the close of an entire volume set.
- If unlabeled magnetic tape is closed with a <code>disposition</code> code of 0, 1, or 4, and the tape was written to while open, <code>FCLOSE</code> writes three EOFs at the end of the tape before performing a rewind or rewind/unload. This ensures that all tapes have an acceptable number of EOF marks at the end. The three EOFs are written only after the last <code>FCLOSE</code> occurs, before the rewind, and only if the tape was written on.
- For circular files, deletion of disk space beyond the end-of-file is not allowed.
- If the new file status time stamp has changed, FCLOSE updates this time stamp in the file label on disk.

#### (ASC) For serial devices:

- If one of the following device settings is altered programmatically, the device returns to the system default at FCLOSE:
  - Disable read timeout (value set by FCONTROL itemnum=4).
  - Disable subsystem break (enabled through FCONTROL itemnum=17).
  - Enable printing a string of three exclamation points (!!!) when a line is deleted (disabled through FCONTROL itemnum=35).
  - Disable transparent editing (enabled through FCONTROL itemnum=41).

These are only the control actions taken by the device control software; additional changes can result from actions taken by other software modules. For example, if your program disables the system break feature, break is reenabled on FCLOSE by the CI software.

- For most device settings that can be programmatically altered, ensure that the altered
  characteristics are returned to their original settings when the program ends unless the
  altered setting define the way the device should act. For example, if the speed setting of
  a device is programmatically altered, you should return the terminal to its original
  setting unless the new speed setting should remain in effect for other files opened
  against the device.
- When all files have been closed on a device and the device is no longer under the control
  of a program or session, all device characteristics are returned to those specified by the
  device's configuration.

Directories exist only in the permanent file domain. Permanent (001) and no change are the only values supported for disposition (13:3) bits when filenum references a directory. Attempts to move a directory from the permanent file domain to either the new or temporary file domain will fail with a CCL condition code and the directory remains open. Directories cannot be deleted by FCLOSE. Attempts to release a directory will fail with a CCL condition and the directory remains open.

#### **Condition Codes**

CCE (2) Request granted.

CCG (0) Not returned.

CCL (1) Request denied. The file was not closed; an incorrect filenum was

Chapter 4 121

specified or another file with the same name and <code>disposition</code> exists. Any outstanding write I/Os that failed (for example, buffered writes that are done in background) or an illegal <code>disposition</code>.

# **Related Information**

Intrinsics FOPEN

Manuals Accessing Files Programmer's Guide and Asynchronous Serial

Communications Programmer's Reference Manual

# **5** Command Definitions (FCONTROL - FLOCK)

This chapter describes MPE/iX intrinsics, arranged alphabetically.

Throughout this chapter, paragraphs beginning with the following acronyms should be interpreted as follows:

(NM) For use in native mode programming only.

(CM) For use in compatibility mode programming only.

(KSAM) For use with KSAM files only.

(ASC) For use with asynchronous serial communications only.

(SPL) For use with SPL programming language only.

## **FCONTROL**

NM and CM callable.

Performs various control operations on a file or on the device where the file resides, including:

- Supplying a printer or terminal carriage control directive.
- Verifying I/O.
- Reading the hardware status word for the device where the file resides.
- Setting a terminal's timeout interval.
- Repositioning a file at its beginning.
- · Writing an end-of-file marker.
- Skipping forward or backward to a tape mark.

# **Syntax**

#### **Parameters**

filenum 16-bit signed integer by value (required)

Passes the file number of the file for which the control operation is to be

performed.

itemnum 16-bit signed integer by value (required)

Specifies which operation is to be performed (refer to following list).

item type varies (required)

Passes/returns a value associated with a control operation as indicated by

the corresponding itemnum parameter (refer to following list).

(KSAM) This parameter is ignored, but must be specified to satisfy

internal requirements.

#### **Itemnum/Mnemonic Item Description**

0/U16 General device control:

The value specified is passed to the appropriate device driver. A value from

the driver is returned in *item*. Not valid for spooled device files.

1/U16 Carriage control (CCTL):

Passes a carriage control directive to the driver of the specified nonspooled device file, regardless of whether the file is opened CCTL or NOCCTL. For spooled devices, use FWRITE to pass carriage control directives. (Refer to

the FWRITE intrinsic for these directives.)

If item passes either the prespacing (%101 or %401) or postspacing (%100 or %400) carriage control directives, one of the following values is returned in item, indicating the setting of the device prior to the FCONTROL call:

0 Postspacing

1 Prespacing

If both a mode control directive and a carriage control directive need to be specified, an additional call to FWRITE or FCONTROL must be made.

This *itemnum* is ignored for byte stream files. It is not applicable to directories since applications are not permitted to write to directory files.

Default: postspacing with automatic page eject (except for FORTRAN77/XL and COBOLII/XL: prespacing with automatic page eject).

## 2/I16 Complete I/O:

Ensures that requested I/O has been physically completed. Valid only for buffered files. Posts the block being written (full or not). Ignored for message files.

Item is ignored.

This *itemnum* is supported for byte stream files. It is not applicable to directories since applications are not permitted to write to directory files.

(KSAM) A checkpoint record is written. In the event of a system crash, recovery would be done to this state of the files.

#### 3/U16 Device status:

Returns a record containing information about the state of the device associated with the file immediately after the last I/O operation (including  ${\tt HPFOPEN/FOPEN}$ ) on the file. The record size and contents are device-dependent.

#### 4/U16 Set read timeout interval:

Passes the timeout interval, in seconds, to be applied to the next read from the specified file. The maximum value allowed is 65,535 seconds. If input is requested from a file but is not received in this interval, the FREAD request terminates with CCL (1). The interval is specified in seconds and returned no value. If this interval is zero, any previously established interval is cancelled, and no timeout occurs.

If a timeout value is being set for a read posted against a device connected through a PAD, add enough time to compensate for time delays that may be caused by the network.

A timeout value should be used for programs reading from an unattended device to prevent "hangs". Timeouts can be used to terminate binary reads (only as a safeguard to prevent a program from waiting forever for a read to complete).

Only valid for terminal and message files. Only affects the next read if the file is being read from the terminal; it must be reissued for each read. If this code is applied to a message file, <code>item</code> specifies the length of time that a process waits when reading from an empty file or writing to a full one and the timeout remains enabled until it is explicitly cancelled.

During block mode reads, the timer halts when a DC2 character is received. At this time, the block mode read timer is activated by the system; its values are not user changeable.

5/U16 Reposition file at its beginning:

The next record, read or written, is the first record in the file. Not valid for files accessed as append-only. On a labeled magnetic tape file or serial disk file, the tape is positioned at the beginning of the opened file, and not necessarily at the beginning of the volume. Rejected for spooled DATA tapes.

Item is ignored.

This itemnum is supported for byte stream files and all types of directories.

(KSAM) The file is repositioned to the first logical record; the record with the lowest value in the current key.

6/U16 Write end-of-file:

Marks the end-of-file (EOF) on disk or magnetic tape and is effective only for those devices:

- If used for a disk file it writes a logical end-of-data marker where the file was last accessed. The disk file label is updated and written to disk.
- If used for a file residing on unlabeled magnetic tape, a tape mark is written at that current position.
- If used for message files, it verifies the state of the file by writing the file label and buffer area to disk; ensures the message file can survive system crashes. No EOF is written.
- If used for KSAM files, it performs the function of <code>itemnum=2</code> and writes the file label. This guarantees that the end-of-file is correct and the extent bit map is updated.

Rejected for spooled DATA tapes and labeled magnetic tape files.

Item is ignored.

This *itemnum* is supported for byte stream files. It is not applicable to directories since applications are not permitted to write to directory files.

7/U16 Space forward to tape mark:

Moves a magnetic tape forward until a tape mark is encountered. If used on labeled magnetic tapes, the tape is positioned at the beginning of user trailer labels, if any. Rejected for spooled DATA tapes.

Item is ignored.

(KSAM) Not used for KSAM XL files. For KSAM/3000 files, it clears the key and data buffers of all information and reads the first 2 sectors of the key file from disk to buffer.

8/U16 Space backward to tape mark:

On unlabeled tapes, moves a magnetic tape backward until a tape mark is encountered. If used on labeled tapes, the tape is positioned at the beginning of user header labels, if any. Rejected for spooled DATA tapes.

Item is ignored.

(KSAM) Not used for KSAM files.

9/U16 Rewind and unload tape:

Repositions a magnetic tape file at its beginning and places the tape offline. Not allowed for labeled tapes. Rejected for spooled DATA tapes and labeled magnetic tape files.

Item is ignored.

10/U16 Change line speed of a device:

Passes a value specifying a new line speed for both input and output.

The value passed must be expressed in characters per second (1 character per second = 10-bits per second). The supported choices are:

30	(300 bps)
120	(1200 bps)
240	(2400 bps)
960	(9600 bps)
1920	(19200 bps)

Any setting other than those listed returns CCL (1).

The speed associated with the device must match the physical speed settings of the device/modem. If the speed setting is changed programmatically, a request that the speed setting of the device be manually changed should be made.

If issued against a terminal connected through PAD, CCE (2) is returned, but there is no effect on the transmission speed, and a meaningless value is returned in *item*.

When a device is initially opened programmatically, the speed is set to the default device speed. If the device is opened as a logon device (configured with speed and parity sensing enabled), the speed setting is sensed from the first carriage return character received. The default device speed is configured through the Node Management Configuration Manager (NMMGR) or the OpenView DTC Manager (networks managed by an OpenView workstation). Reconfigure the device to permanently change the speed.

Not reset in break mode: not reset after FCLOSE.

Item is ignored.

## 11/U16 Change line speed of a device:

Passes a value specifying a new line speed for both input and output.

The value passed must be expressed in characters per second (1 character per second = 10-bits per second). The supported choices are:

30	(300 bps)
120	(1200 bps)
240	(2400 bps)
960	(9600 bps)
1920	(19200 bps)

Any setting other than those listed returns CCL (1).

The speed associated with the device must match the physical speed settings of the device/modem. If the speed setting is changed programmatically, a request that the speed setting of the device be manually changed should be made.

If issued against a terminal connected through PAD, CCE (2) is returned, but there is no effect on the transmission speed, and a meaningless value is returned in *item*.

When a device is initially opened programmatically, the speed is set to the default device speed. If the device is opened as a logon device (configured with speed and parity sensing enabled), the speed setting is sensed from the first carriage return character received. The default device speed is configured through the Node Management Configuration Manager (NMMGR) or the OpenView DTC Manager (networks managed by an OpenView workstation). Reconfigure the device to permanently change the speed.

Not reset in break mode; not reset after FCLOSE.

Item is ignored.

#### 12/U16 Enable echo facility:

Returns a value indicating the previous echo status:

0 Echo ON 1 Echo OFF

When enabled, all characters transmitted to the DTC are echoed onto the terminal's screen (DTC echo). When the system is initialized, all characters are echoed except for XON, XOFF, NULL, DEL, and DC2. During binary reads, all characters are passed as data and echoed. For this reason, echo should be disabled while in binary mode.

During block mode processing, echo should be disabled and local echo should be used to cause the terminal to write data back to the screen. If VPLUS is being used for block mode applications, this is done

automatically. For all other types of block mode, disable echo before the block mode read begins.

Echo should be disabled if a terminal user is entering data that should not appear on the screen (for example, passwords or lockwords).

Echo should be disabled when connecting some nonsupported devices to an asynchronous port.

Reset in break mode; not reset after FCLOSE. (Default)

13/U16 Enable echo facility:

Returns a value indicating the previous echo status:

0 Echo ON

1 Echo OFF

When enabled, all characters transmitted to the DTC are echoed onto the terminal's screen (DTC echo). When the system is initialized, all characters are echoed except for XON, XOFF, NULL, DEL, and DC2. During binary reads, all characters are passed as data and echoed. For this reason, echo should be disabled while in binary mode.

During block mode processing, echo should be disabled and local echo should be used to cause the terminal to write data back to the screen. If VPLUS is being used for block mode applications, this is done automatically. For all other types of block mode, disable echo before the block mode read begins.

Echo should be disabled if a terminal user is entering data that should not appear on the screen (for example, passwords or lockwords).

Echo should be disabled when connecting some nonsupported devices to an asynchronous port.

Reset in break mode; not reset after FCLOSE. (Default)

14/U16 Disable system break function:

Enter a value of 1 to disable the system break function.

System break is enabled by default for any terminal on which a session is active. If a user presses BREAK or a process calls the CAUSEBREAK intrinsic, the system attempts to interrupt the processing and place the terminal at the command interpreter level. Many system commands and program commands (that invoke subsystems or run user programs) are breakable.

When the system break is enabled and received, EOR, read timer, terminal mode, and echo values are saved by the DTS software. This allows restoration when normal processing is resumed. If a system break is entered during processing of a character mode read or write, data is lost. Any read that is interrupted by a break is reissued by the system after a RESUME command is entered.

Some application programs change the settings of terminals and/or the characteristics of their device files. In these cases, it may be undesirable to

allow system break processing to occur. For example, disable system break when using block mode. This prevents data loss or corruption that could occur if **BREAK** is pressed during a block mode read.

Reset after FCLOSE. If **BREAK** is pressed while system break is disabled, no action is taken by any level of software. System break has no effect on a device with no active session.

15/U16 Enable system break function:

Item has no meaning; enter a value of 0 to satisfy internal requirements.

System break is enabled by default for any terminal on which a session is active. If a user presses BREAK or the CAUSEBREAK intrinsic is called, the system attempts to interrupt the processing and place the terminal at the command interpreter level. Many system commands and program commands (that invoke subsystems or run user programs) are breakable.

When the system break is enabled and received, EOR, read timer, terminal mode, and echo values are saved by the DTS software. This allows restoration when normal processing is resumed. If a system break is entered during processing of a character mode read or write, data is lost. Any read that is interrupted by a break is reissued by the system after a RESUME command is entered.

Some application programs change the settings of terminals and/or the characteristics of their device files. In these cases, it may be undesirable to allow system break processing to occur. For example, disable system break when using block mode. This prevents data loss or corruption that could occur if BREAK is pressed during a block mode read.

Reset after FCLOSE. (Default) If BREAK is pressed while system break is disabled, no action is taken by any level of software. System break has no effect on a device with no active session.

16/U16 Disable subsystem break function:

Item has no meaning; enter a value of 0 to satisfy internal requirements.

Subsystem break is initially disabled on all devices; it must be enabled before it can be used. It is available only for devices running sessions and has no effect on programmatically controlled devices. Subsystem break is reset to disabled at FCLOSE.

When enabled, the user can stop a program-local or subsystem-local command. It is invoked by the subsystem break character. (The default subsystem break character is **CTRLY**.)

When enabled for a terminal connected through PAD, the subsystem break must be followed by **RETURN** to signal the PAD that data is ready.

Before enabling the subsystem break, call the XCONTRAP intrinsic to arm the subsystem break trap procedure. When a subsystem break is entered, the subsystem break trap is disarmed. The RESETCONTROL intrinsic must be called to allow another subsystem break to occur.

Subsystem break processing is summarized as follows:

- 1. A user-written procedure must be provided defining how the subsystem break trap handler will react upon receipt of a subsystem break. The user program must contain:
  - The user written procedure.
  - A call to XCONTRAP, specifying the external label of the procedure; this arms the subsystem break trap.
  - A call to FCONTROL Itemnum=17, enabling the subsystem break function.
  - A call to RESETCONTROL when the program is ready to receive another subsystem break.
- 2. A new subsystem break character can be defined through FCONTROL Itemnum=41 if the terminal is placed in transparent mode or through FDEVICECONTROL, which allows a subsystem break character to be defined without placing the device in the transparent mode.
- 3. At any time, FCONTROL can be called to disable the subsystem break.

Reset in break mode; reset after FCLOSE. (Default)

17/U16 Enable subsystem break function:

Item has no meaning; enter a value of 0 to satisfy internal requirements.

Subsystem break is initially disabled on all devices; it must be enabled before it can be used. It is available only for devices running sessions, and has no effect on programmatically controlled devices. Subsystem break is reset to disabled at FCLOSE.

When enabled, the user can stop a program-local or subsystem-local command. It is invoked by the subsystem break character. (The default subsystem break character is CTRLY.)

When enabled for a terminal connected through PAD, the subsystem break must be followed by **RETURN** to signal the PAD that data is ready.

Before enabling the subsystem break, call the XCONTRAP intrinsic to arm the subsystem break trap procedure. When a subsystem break is entered, the subsystem break trap is disarmed. The RESETCONTROL intrinsic must be called to allow another subsystem break to occur.

Subsystem break processing is summarized as follows:

- 1. A user-written procedure must be provided defining how the subsystem break trap handler will react upon receipt of a subsystem break. The user program must contain:
  - The user written procedure.
  - A call to XCONTRAP, specifying the external label of the procedure; this arms the subsystem break trap.
  - A call to FCONTROL itemnum=17, enabling the subsystem break

function.

- A call to RESETCONTROL when the program is ready to receive another subsystem break.
- 2. A new subsystem break character can be defined through FCONTROL itemnum=41 if the terminal is placed in transparent mode or through FDEVICECONTROL, which allows a subsystem break character to be defined without placing the device in the transparent mode.
- 3. At any time, FCONTROL can be called to disable the subsystem break.

Reset in break mode; reset after FCLOSE. (Default)

18/U16 Disable tape option

(Default)

Item is ignored.

19/U16 Enable tape option:

Item is ignored.

20/U16 Disable the terminal input timer:

Reset in break mode; reset after FCLOSE. (Default)

Item is ignored.

21/U16 Enable the terminal input timer:

Reset in break mode: reset after FCLOSE.

Item is ignored.

22/U16 Read the terminal input timer:

Ttem returns the measured time duration of the last read.

The result of the read duration timer is returned in hundredths of a second, up to 655.35 seconds.

The operating system times each and every read, therefore, this call should immediately follow the read of interest with no subsequent reads between.

23/U16 Disable parity checking and generation:

Item has no meaning; enter a value of 0 to satisfy internal requirements.

If a call is issued against a terminal connected through PAD, CCE (2) is returned, but the device control action does not take place.

Parity can be used for terminals opened programmatically and for those in session mode. The default for these is to operate in 8-bit pass-through mode (no parity).

If a terminal detects a parity error, it displays the PAD character.

If a parity error is detected by ASC software, the current read is completed in error, and no read data is returned. The ASC software reports the error

to the program reading the data.

## 24/U16 Enable parity checking and generation

Item has no meaning; enter a value of 0 to satisfy internal requirements.

If a call is issued against a terminal connected through PAD, CCE (2) is returned, but the device control action does not take place.

Parity can be used for terminals opened programmatically and for those in session mode. The default for these is to operate in 8-bit pass-through mode.

If a terminal detects a parity error, it displays the PAD character.

If a parity error is detected by ASC software, the current read is completed in error, and no read data is returned. The ASC software reports the error to the program reading the data.

When enabled, the ASC software generates parity on outgoing data and checks the parity errors on incoming data. After the parity is checked, the parity bit is always set to zero. (The program using the data does not need parity data.) Parity checking is handled the same in block mode and in character mode.

When enabling parity, ensure that the program also requests the terminal operator to change the physical parity setting of the terminal to the new setting of the ASC software. Also, if the terminal is to check parity on incoming data, the local terminal control (used to turn parity checking on or off) should be set to ON.

#### 25/U16 Define additional end-of-record characters:

Item passes the value of a character to be used as an additional end-of-record (AEOR) character. The octal or decimal code for the character must be in the right byte of the parameter; the left byte is ignored. If the NULL character (%0) is specified, default EOR conditions are restored.

Normally, character mode reads using standard editing are terminated by a RETURN. The system echoes the carriage return and sends a linefeed to the terminal, the cursor is positioned at the beginning of the next line, ready for the next read. If an AEOR is assigned, an EOR character still terminates a read as usual.

When a read is terminated by an AEOR, the AEOR character is included in both the data and byte counts. No carriage return or line feed is sent to the terminal. The read terminates with an error condition indicating that the AEOR character was encountered.

The AEOR character is also recognized in transparent editing mode, along with a user-defined EOR character. (This replaces the normal EOR character.)

To disable the AEOR character, indicate item=0.

The following are not recognized as AEOR characters:

ASCII	Octal	Hex	Terminal
Characters	Code	Code	Keys
			•
NUL (null)	<b>%0</b>	<b>\$0</b>	CTRL@
DC1 (XON)	<b>%21</b>	\$11	CTRLQ
DC3 (XOFF)	%23	\$13	CTRLS
DEL (Rubout)	%31	\$19	DEL
<b>Subsystem Break</b>	%177	\$77F	CTRLY (default)

Note: Avoid using characters that have a special meaning specifically, carriage return, linefeed, cancel, backspace, DC2, or escape. These characters will be recognized and processed, but they can result in unpredictable and unsuccessful results.

Do not use CTRLA as an AEOR character at the console.

26/U16 Disable binary mode:

Item has no meaning, enter a value of 0 to satisfy internal requirements.

Ignored for terminals connected through PAD.

Binary mode is disabled by default.

27/U16 Enable binary mode:

Item has no meaning, enter a value of 0 to satisfy internal requirements.

If this call is issued to a device connected through PAD, it is ignored; however, the next FREAD posted to the device returns an error.

When binary mode is enabled, no special characters are processed; all characters are considered data and are passed through without any terminal control actions being taken. After a binary read, no carriage return or line feed is sent to the terminal. All carriage control directives are ignored on writes. Unless echo is disabled, any ASCII DC3 (XOFF) character passed in data is echoed to the terminal, and the terminal is suspended. Block mode transfers cannot be made.

Binary mode does not take effect until a read is posted to the device following the FCONTROL call. If binary mode is enabled for both reads and writes, post a 0 byte read immediately after the call to ensure binary mode is enabled.

Binary mode is useful for transferring 8-bit data to and from a terminal. Because all 8-bits are considered to be data, binary mode is not compatible with parity checking; parity must be disabled.

In session mode, a system break restores standard editing at the terminal. If RESUME is entered following the system break, binary mode is restored when the first read is posted.

Binary reads are terminated on byte count, as specified in the FREAD, READ, or READX call. Errors and read timeouts also terminate binary reads, but an error code is returned and no data is transferred.

#### 28/U16 Disable user block mode:

Item has no meaning; enter a value of 0 to satisfy internal requirements.

Ignored for terminals connected through PAD.

User block mode is not supported with terminal type 18.

Under system default conditions, block mode processing occurs through a method called Hewlett-Packard block mode. The system controls the block mode handshake if block mode transfers are being made and the program does not need to worry about the data transfer protocol. The host transmits a DC1 character to inform the terminal that the system is ready to receive data. The terminal responds with a DC2 character to inform the system that the next data transfer is a block mode transmission. The terminal then waits for the host to send a second DC1 character to initiate the read.

When transmitting data in block mode, the terminal must be configured to be compatible with the system and the application requesting the block mode transfer.

Note: Data overruns can occur during block mode transfers. The program must check for successful completion of each read, and retry as required. Use of timers during block mode is encouraged to eliminate port "hangs" due to a data overrun occurring when the last character is read. The standard block mode read timer is disabled when the user block mode protocol is enabled.

Not reset in break mode; not reset after FCLOSE. (Default)

#### 29/U16 Enable user block mode:

Item has no meaning; enter a value of 0 to satisfy internal requirements.

Ignored for terminals connected through PAD.

User block mode is not supported with terminal type 18.

When user block mode is enabled and block mode transfers are being made, the program can intervene in the block mode handshake. A user block mode transaction begins with the DC1 character and then the program takes control of the handshake until the DC2 character is encountered. The program can perform additional terminal control functions, such as positioning the terminal cursor, performing status requests, or collating additional space for buffers before continuing with the data transfer. When the program is ready to receive block mode data, an additional read must be issued (DC1 character) to complete the handshake.

When transmitting data in block mode, the terminal must be configured to be compatible with the system and the application requesting the block mode transfer.

Note: Data overruns can occur during block mode transfers. The program must check for successful completion of each read, and retry as required.

Use of timers during block mode is encouraged to eliminate port "hangs" due to a data overrun occurring when the last character is read. The standard block mode read timer is disabled when the user block mode protocol is enabled.

Not reset in break mode; not reset after FCLOSE. Under default conditions, user block mode is disabled.

#### 34/U16 Enable line deletion response:

Item has no meaning; enter a value of 0 to satisfy internal requirements.

In character mode, with standard editing, the computer will output !!!, carriage return, and line feed when the line deletion (cancel) character is entered. This is referred to as CTRLX echo (the default line deletion character).

Not reset in break mode; reset after FCLOSE. (Default)

For devices connected through PAD the line deletion response is never printed in response to the line deletion character. If this call is issued, condition code CCE (2) is returned, but no device control action occurs.

#### 35/U16 Disable line deletion response:

Item has no meaning; enter a value of 0 to satisfy internal requirements.

The line deletion response can be suppressed by calling this parameter. The data is deleted in the input buffer, but no !!!, carriage return, line feed is issued.

Not reset in break mode; reset after FCLOSE (enables line deletion suppression, the system default condition).

For devices connected through PAD, the line deletion response is never printed in response to the line deletion character. If this call is issued, condition code CCE (2) is returned, but no device control action occurs.

#### 36/U16 Set parity:

Item passes a value representing the specified parity condition and then returns the value of a previous setting:

0	No parity check on input, eighth bit set to 0 on output (parity type = zeros)
1	No parity check on input, eighth bit set to 1 on output (parity type = ones)
2	Even parity checked on input, even parity generated on output (parity type = even)
3	Odd parity checked on input, odd parity generated on output (parity type = odd)

When specified, this option changes the terminal parity setting, and the previous setting is returned to the call as the new value of *item*. It is possible to determine a terminal's parity setting with parity disabled.

Parity cannot be used with 8-bit character sets.

Ignored for devices connected through PAD.

## 37/U16 Set terminal type and speed:

*Item* passes a value specifying line speed and terminal type. Bits (0:11) specify the line speed; bits (11:5) specify the terminal type.

Ensure that the speed associated with a device matches the physical speed setting of the device and modem (if part of the connection). If the device speed is being changed programmatically, request that the speed setting be manually changed on the device.

If an attempt is made to set an unsupported speed or terminal type, condition code CCL (1) is returned.

Do not use this call to specify a user-defined terminal type.

If used for devices connected through PAD, the call changes the terminal type setting, but does not change how the device actually operates. Condition code CCE (2) is returned.

#### 38/U16 Set terminal type

*Item* passes the value of the system-defined terminal type to be associated with an asynchronous port.

Changes the terminal type associated with a port to another system-defined terminal type. The new terminal type remains in effect until another FCONTROL call is made or the device is closed. If the device is closed, the port resets to its configured terminal type.

The terminal type specified must be a currently supported system-defined terminal type. If another value is used, condition code CCL (1) is returned.

This call cannot be used to change to a user-defined terminal type.

If used for a terminal connected through PAD, there is no effect on the terminal control settings of the device. Condition code CCE (2) is returned.

#### 39/U16 Obtain terminal type information

Item returns the terminal type associated with the asynchronous port. Use this information to get the original setting before calling itemnum=37 or 38.

Note: Do not confuse the current terminal type returned with the default terminal type specified during system configuration. Changing the terminal type during logon or through system intrinsics can cause a difference from the configured setting. To reset the configured terminal type, use <code>itemnum=37</code> and <code>item=0</code> or close the device.

#### 40/U16 Obtain terminal output speed

Item returns the current line speed associated with an asynchronous port in characters per second. Use this information to get the original setting before calling itemnum=11 or 37.

Note: Do not confuse the current line speed returned with the default line speed specified during system configuration. Changing the line speed through system intrinsics can cause a difference from the configured setting. To reset the configured line speed, use <code>itemnum=37</code> and <code>item=0</code> or close the device.

If used for a terminal connected through PAD, the value returned in *item* is meaningless. Condition code CCE (2) is returned.

## 41/.U16 Enable transparent editing:

Item passes a value to be used as a subsystem break character in bits (0:8) and a value to be used as a read terminator in bits (8:8). Returns the values previously assigned for use as subsystem break and read terminator characters.

When enabled, allows most special characters to be read and treated as data and a small subset to retain their meaning:

AEOR The AEOR character defined through a previous call to itemnum=25. The read terminates in error, and a call to FCHECK returns an error code of 31. The AEOR character is passed with the data and included in the byte count.

BREAK Causes a system break (when enabled) and transfers control to the operating system. If the RESUME command is entered, transparent editing is resumed.

CTRLQ (DC1 or XON) The resume output character of the XON/XOFF handshake. This character is stripped from the input data when XON/XOFF protocol is enabled.

DC2 When input as the first character, it is stripped out. A DC1 (CTRLQ) is written to the terminal. If not input as the first character, DC2 is a data character.

CTRLS (DC3 or XOFF) The stop output character of the XON/XOFF handshake. This character is stripped from the input data when XON/XOFF protocol is enabled.

item bits (0:8) Specifies the character that replaces the subsystem break character. Any character not defined as a special character in transparent mode (including the standard subsystem break character) can be used. If set to 0, subsystem break is disabled.

*item* bits (8:8) Specifies the character that replaces the line termination character (EOR). Any character not defined as a special character in transparent mode can be used.

*Item*=0 disables transparent editing mode and returns to standard editing mode.

Transparent mode reads can be terminated in any of the following ways:

• The read encountered the EOR character defined in item. This

character functions like a **RETURN** character in normal reads and is stripped when found. No carriage return or line feed is sent to the terminal.

- The read encountered an AEOR character, defined through a previous call to FCONTROL itemnum=25. The read completes with an error condition and the AEOR character is passed with the input data and and included in the byte count. No carriage return or line feed is sent to the terminal.
- The expected byte count is reached. The read is terminated normally, and carriage return and line feed are sent to the terminal.
- The read limit timer expired. All data is lost and the read terminates in error.

Break or subsystem break processing, if not disabled, occurs in transparent editing. During a break, the terminal operates in standard editing mode. The terminal returns to transparent editing mode if the RESUME command is entered. During a subsystem break, the terminal operates the way the application program describes.

Parity processing is the same in transparent editing as it is in standard editing.

Any FCLOSE call issued against the terminal restores standard editing.

If used for a device connected through PAD, data is not forwarded from the terminal immediately after the characters defined as the subsystem break or EOR character are typed. The terminal user has to press **RETURN** to cause data to be transmitted, or wait for the data forwarding timer to expire (if set). The host software recognizes and acts on the characters defined in *item*.

43/U16 Aborts pending nowait I/O request:

For message files, CCG (0) is returned when an outstanding I/O operation has completed. An  ${\tt IOWAIT}$  call must be issued to finish the request.

45/U16 Enable/disable extended wait:

Applicable only if filenum specifies a message file. An item value of 1 enables extended wait; permits a reader to wait on an empty file that is not currently opened by any writer, or a writer to wait on a full file that has no reader. This remains in effect until an FCONTROL call is issued with an itemnum 45 and an item value of 0. An item value of 0 specifies that if a second FREAD call is issued and it encounters an empty file that has no reader, it returns an end-of-file condition. Each assessor must call FCONTROL45 individually.

Default: 0

46/U16 Enable/disable reading writer's ID:

Applicable only if *filenum* specifies a message file.

For interprocess communication, an *item* value of 1 enables reading the

writer's ID. Each record read has a two-word header. The first word indicates the type of record:

0 Data record 1 Open record 2 Close record

The second word contains the writer's ID number. If the record is a data record, the data follows the header. Open and close records contain no more information. If the <code>item</code> value is 0, reading the writer's ID is disabled. Only data is read to the reader's target area. The open and close records are skipped and deleted by the file system when they come to the head of the message queue, and the two-word header is transparent to the reader.

Default: 0

#### 47/U16 Nondestructive read:

Applicable only if *filenum* specifies a message file.

If the *item* value is 1, the next FREAD by this reader does not delete the record. Subsequent FREAD calls are unaffected. When *item* is specified as 0, the next FREAD deletes the record.

Default: 0

#### 48/U16 Arm/disarm software interrupts:

Passes a value that arms/disarms the software interrupt mechanism (valid only if filenum specifies a message file). To arm the file's software interrupt, pass the external procedure label (NM plabel) or the interrupt procedure. To disarm the software interrupt, pass a value of zero.

## 51 Append mode:

Enables or disables append mode based on the value of the *item* parameter. Append mode is enabled if *item* is one (1) and disabled if *item* is zero (0). Write operations append data at the end of a file while reads and seeks may occur anywhere within the file when POSIX append mode is enabled for that file.

Append mode differs from opening a file for append access in several ways:

1	Append mode can be enabled and disabled while a file is
	open. Append access is established when opening a file
	and cannot be changed dynamically for a file number.

Append access is a process-local attribute affecting only the access of the process which opened the file. Append mode affects all processes sharing a logical record pointer. (The MULTI and GMULTI options permits logical record pointers to be shared.)

3 A file's logical record pointer can be manipulated through

FPOINT or FREADDIR when append mode is active. Append access prohibits logical record pointer operations. For example, call to FPOINT and FSPACE result in an access violation for files opened for append access.

This *itemnum* is supported only for byte stream files. If the file referenced by *filenum* is not a byte stream file. FCONTROL will fail with a CCL condition code. An error code of 42 (operation inconsistent with device type) is returned by FCHECK when it is called following this FCONTROL error.

52 Set Nonblock

This option can be used to set and reset the Nonblock flag of a file. When the Nonblock flag is true, any attempt to perform I/O to the file, results in the I/O procedure returning without blocking. If the I/O can be performed without blocking, then the I/O is completed normally. When Nonblock is false, I/O's will block if necessary. The <code>item</code> parameter must be set to 1 in order to cause the Nonblock flag to be set to true. A value of zero will reset the Nonblock flag. Any other value fo the <code>item</code> parameter results in an error being returned.

The default value of item is 0.

Not all file types support this option.

53 Close File on Exec

54

This option allows the caller to set or reset closure of a specified file when a POSIX exec() function is called. An item value of 0 causes the file remain open on an exec(). A value of 1 causes the file to close when an exec() is performed. All other values of the item parameter return an FSERR 8 - ILLEGAL

PARAMETER VALUE error. The default value of item is 0.

This item provides for compatibility with the <code>ioct()</code> function found in most UNIX implementations. This option is only valid for streams and network socket files and tape devices. Any attempt to use this option with other file types results in an FSERR 8 - ILLEGAL PARAMETER VALUE error.

The *item* parameter must point to a structure that contains three ioctl() parameters:

- Request
- Arg
- ioctl functional return

The first 32 bits contain a short pointer to the arg parameter. The arg parameter is pointed to by reference due to the variable length depending upon the requested function. The last 32 bits of the structure contains the address of the location to write the functional return. Due to the nature of the functional return, this item is an output only address. In pascal, the structure is defined as follows:

ioctl\_parm\_ptr = ^ioctl\_parm\_type;

```
ioctl_parm_type = record
    request : integer;
    arg : localanyptr;
    func_return : localanyptr;
end;
```

The caller must correctly fill in the values of the structure before calling the FCONTROL intrinsic. The functions that are supported through this option are defined as standard documentation on the ioctl( ) function.

#### NOTE

Itemnums 10 through 41 are used in changing terminal characteristics. Included with the definition of the code is an indication, where applicable, of whether the characteristic is reset in break mode or after FCLOSE. Characteristics that are reset in break mode are restored when there is a RESUME from break mode.

# **Operation Notes**

The FCONTROL intrinsic applies to files on disk, tape, terminal, or line printers. There are some special conditions that exist when using FCONTROL with files on labeled magnetic tape. Some FCONTROL functions cannot be used with labeled tapes, and other functions can produce unexpected results. (Refer to <code>itemnums 5</code>, 6, 7, 8, and 9.)

#### NOTE

If you are performing control operations on terminal devices, refer to the *Asynchronous Serial Communications Programmer's Reference Manual* for details on FCONTROL parameters specific to terminal control.

#### **Condition Codes**

CCE (2)	Request granted.
CCG (0)	Not returned.
CCL (1)	Request denied. An error occurred

## **Related Information**

Intrinsics	FWRITE, FDEVICECONTROL, RESETCONTROL, XCONTRAP
Manuals	Accessing Files Programmer's Guide, Interprocess Communication Programmer's Guide, Asynchronous Serial Communications Programmer's Reference Manual, MPE/iX Commands Reference Manual,
	Using KSAM XL, and Trap Handling Programmer's Guide

## **FDELETE**

NM and CM callable.

Deactivates a specified logical record in an RIO file.

# **Syntax**

```
I16V I32V
FDELETE(filenum,lrecnum);
```

## **Parameters**

filenum 16-bit signed integer by value (required)

Passes the file number of the file to be modified.

1recnum 32-bit signed integer by value (optional)

Passes the relative logical record to be deactivated.

## **Operation Notes**

If a record is not specified or the <code>lrecnum</code> is negative, the next logical record becomes inactive. If the selected record has already been deactivated, CCE (2) is returned. Check to see if an RIO record is inactive by calling the <code>FCHECK</code> intrinsic. An <code>INACTIVE</code> <code>RECORD</code> error indicates that the record selected for the <code>FDELETE</code> was already inactive.

Only applicable for RIO files.

Not used for KSAM files.

#### **Condition Codes**

CCE (2)	Request granted. No error occurred, but an inactive record may have been encountered.
CCC(0)	Paguest denied An and of file (FOF) accurred

CCG (0) Request denied. An end-of-file (EOF) occurred.

CCL (1) Request denied. An access error occurred.

## **Related Information**

Manual Accessing Files Programmer's Guide

## **FDEVICECONTROL**

NM and CM callable.

Provides control operations to a printer, terminal, or a spooled device file and is used to:

- · Download character sets, forms, and internal or control tables used in printing.
- Control the page size, pen positioning, form and use of character sets, the number of copies to be printed, and all other printing environment characteristics.
- Perform control operations on a terminal, printer, or spooled device file.

## **Syntax**

#### **Parameters**

## filenum 16-bit signed integer by value (required)

Passes the file number of the device file.

#### buffer user-defined structure (required)

Passes and returns device information:

- Passes information to the device, such as character sets, forms, vertical format control (VFC) information, or device control actions.
- · Returns device driver information.

(ASC) The buffer is usually a 16-bit integer by reference or, for controlcode=192, where parm=1, buffer is a character array containing the name of the terminal type or printer type file. For controlcode=192, buffer values are defined in the parm1 discussion.

#### *length* **16-bit signed integer by value (required)**

Passes the length of buffer:

- If positive, it indicates the length in half words.
- If negative, it indicates the length in bytes.

(ASC) If <code>controlcode=192</code>, <code>length</code> is normally set to 1 unless <code>parm1</code> is set to 1 (specifying a new terminal or printer type file), then the length of the array is specified in the <code>length</code> parameter.

#### controlcode 16-bit signed integer by value (required)

Passes the item value to be returned. (See following control codes 128+.)

(ASC) Passes the number of the operation to be performed. Controlcode 192 is used to apply control directives to a device file.

Codes 0 through 64 call FCONTROL. Control passes to FCONTROL, and any errors returned will have originated with FCONTROL.

# parm1, parm2 16-bit unsigned integer by value (required)

Passes the value specified in the corresponding <code>controlcode</code>; there are several values for <code>parm1</code> and <code>parm2</code> that define the operation in more detail.

### fserrorcode 16-bit unsigned integer by reference (required)

Returns a file system error code number if an error occurs. If no error occurs, fserrorcode is set to zero. If FDEVICECONTROL detects a bounds violation for fserrorcode (that is, an address outside your stack area), fserrorcode is returned unchanged.

#### **Control Code/**

# **Mnemonic** Parm1, Parm2 Description

128/I16V Character set selection:

parm1 (8:8) Primary character set identification

parm2 (8:8) Secondary character set identification

The Hewlett-Packard 268x page printer can contain up to 32 character sets, allowing the use of a variety of fonts, styles, print rotations, and languages. <code>Controlcode=134</code> is used to download character sets to the printer or to select any two downloaded character sets to be the current primary and secondary character sets.

To change to the secondary character set (one character at a time), set the eighth bit of the byte coding for the desired ASCII character. The Hewlett-Packard 268x strips out this bit and prints (in the secondary character set) the character represented by the remaining 7-bit value. To change to the secondary character set for a number of characters and over several lines, insert a CTRLN (shift-in character) in the data. Insert a CTRLO (shift-out character) where the primary character set is to be reactivated.

# 129/I16V Logical page activation/deactivation request:

parm1 (0:1) 0 = Ignore the left byte of parm2. 1 = Deactivate the logical page table entry identified in the left byte of parm2.

parm1 (1:1) 0 = Ignore the right byte of parm2. 1 = Activate the logical page table entry identified in the right byte of parm2.

parm2 (0:8) Logical page table entry (0 to 31) to be deactivated. Ignored if parm1 (0:1)=0.

parm2 (0:8) Logical page table entry (0 to 31) to be activated. Ignored if parm1 (1:1)=0.

Logical pages being printed can be canceled or enabled through the

activation or deactivation of those pages.

Every physical page is composed of one or more logical pages. When the Hewlett-Packard 268x begins to print each physical page, it scans the logical page table (LPT) for the first logical page labeled as ACTIVE. The printer then continues searching the table sequentially for active pages and printing them until it has printed the last active page. At this point, the Hewlett-Packard 268x performs a physical page eject and starts the sequence again. There must be at least one active LPT entry while the Hewlett-Packard 268x is printing.

# 130/I16V Relative pen displacement:

parm1 A 16-bit signed integer containing the desired X-axis

displacement, in dots, of the pen from its current position.

parm2 A 16-bit signed integer containing the desired Y-axis displacement, in dots, of the pen from its current position.

No pen movement results from requests to move the pen off the logical page. Because the coordinate system is based upon the current logical page itself and not upon the page's orientation with respect to the printer, do not consider how the page has been rotated when assigning displacement values to <code>parm1</code> and <code>parm2</code>. Since the dot density for the Hewlett-Packard 2680 (180 dots per inch) differs from the Hewlett-Packard 2688 (300 dots per inch), the effects of <code>parm1</code> and <code>parm2</code> are different.

# 131/I16V Absolute pen move:

parm1 An integer containing the X-coordinate, in dots, of the

point to move the pen.

parm2 An integer containing the Y-coordinate, in dots, of the

point to move the pen.

The values in <code>parm1</code> and <code>parm2</code> are measured from the upper left corner of the logical page. Do not take page rotation into account when assigning coordinates as the printer does not move the pen if the location specified is off the logical page. Since the dot density for the Hewlett-Packard 2680 (180 dots per inch) differs from the Hewlett-Packard 2688 (300 dots per inch), the effects of <code>parm1</code> and <code>parm2</code> are different.

# 132/I16V Define job characteristics:

parm1 (0:1) 0 = Ignored 1 = Printer does not print job separation

marks until next open job

parm1 (1:1) 0 = Ignored 1 = Parm2 contains maximum allowable

number of copies

parm2 Significant only if parm1 (1:1)=1 (Specifies the maximum

number of copies the printer makes, for any one page, for

the current job. The default maximum is 32,767.)

#### 133/I16V Define physical page.

parm1 (0:1)	1 = Multicopy form overlay feature on
parm1 (1:1)	1 = Multicopy form overlay feature off
parm1 (2:1)	1 = Reserved for the operating system
parm1 (3:1)	1 = Redefine physical page length
parm1 (4:1)	1 = Redefine number of copies per page
parm1 (5:1)	1 = Reserved for the operating system
parm1 (6:1)	1 = Reserved for the operating system
parm1 (7:1)	1 = Reserved for the operating system
parm1 (8:8)	New physical page length in units of 0.25 inches; cannot be less than 3.0 inches (a value of 12) or greater than 17.0 inches (a value of 68)
parm2	Number of copies to print; if number exceeds the maximum defined in <code>parm2</code> of <code>controlcode</code> 132, only the maximum number of copies is printed

FDEVICECONTROL accepts page length values that are in multiples of 0.25 inches, but the Hewlett-Packard 268x printer is able to produce only pages that are multiples of 0.5 inches. For this reason, use only even values in <code>parm1</code> (8:8) (bit (15:1)=0).

#### 134/I16V Download/delete character set:

parm1 (0:1)	0 = Download character set identified in right-hand byte of
	parm2, Hewlett-Packard 268x 1 = Purge character set
	identified in right-hand byte of parm2, Hewlett-Packard
	268x

- parm2 (0:1) 0 = First record of a load 1 = Continuation of previous record
- parm2 (8:8) Character set identifier; integer from 0 to 31

If there is an attempt to download a character set having the same identifier as one existing in the printer, then the Hewlett-Packard 268x purges the existing character set and repacks the user area before loading the new font. However, before the modification of the user area, the Hewlett- Packard 268x prints all data currently in its buffer, as it does when a character set, form, or vertical format control set (VFC) is loaded, overlayed, or deleted.

#### 135/I16V Download/delete form:

parm1 (0:1) 0 = Load form set identified in the right-hand byte of parm2

1 = Purge identified form set from the Hewlett-Packard 268x printer's memory

parm2 (0:1) 0 = First record of a load

1 = Continuation of previous record

parm2 (8:8) Form set identifier; integer from 0 to 31

If attempting to download a form set having the same identifier as one existing in the printer, then the Hewlett-Packard 268x purges the existing form set and repacks the user area before loading the new form. However, before the modification of the user area, the Hewlett-Packard 268x prints all data currently in its buffer, as it does whenever you load, overlay, or delete a character set, form, or vertical format control set (VFC).

136/I16V Download logical page table:

parm1 Not used

parm2 (0:1) 0 = First record of a load

1 = Continuation of previous record

A logical page is a page of data that may take up an entire sheet of paper. It is possible to print up to eight logical pages on one physical page. The logical page table, 513 words long, contains some of the information needed to print up to 32 logical pages, so that the set of up to eight logical pages printed on any one physical page can be varied.

137/I16V Download multicopy form overlay table:

parm1 Not used Parm2 Not used

Prints up to eight copies of a page, each on one or two different forms. FDEVICECONTROL downloads into the printer's memory a table containing one word of information for each of the eight possible copies to be overlaid with a form. The format of each word of the table is:

Bit (0:1) 0 = Ignored

1 = Overlay form1 on physical page

Bit (1:1) 0 = Ignored

1 = Overlay form2 on physical page

Bits (2:4) Reserved for the operating system

Bits (6:5) Form1 identifier; integer from 0 to 31

Bits (11:5) Form2 identifier; integer from 0 to 31

138/I16V Download/delete vertical format control (VFC);

parm1 (0:1) 0 = Load VFC

1 = Delete VFC

parm2 (0:1) 0 = First record of a load

1 = Logical continuation of the previous record

parm2 (8:8) VFC set identifier; integer from 0 to 31

The VFC table is an ASCII file downloaded to the Hewlett-Packard 268x printer in order to give specific instructions on the print density, location of the top of the page, the bottom of the page, and other specifications of the printed page.

The Hewlett-Packard 268x expresses the height of a printed line in dots and the system uses this value to compute line positions on the page. Because these space measurements are relative to the top of the logical page, as opposed to the physical page, use the same or different VFC tables for logical pages of different rotations.

# 139/I16V Download/delete a picture:

parm1 (0:1) 0 = Load picture

1 = Delete picture

parm2 (0:1) 0 = First record of a load

1 = Logical continuation of the previous record

parm2 (8:8) Picture identifier; integer from 0 to 31

When the picture is downloaded to the Hewlett-Packard 268x, it changes every pointer to reflect where the dot per bit symbol actually is in memory. If a picture is downloaded and one is already present with the same identifier (0-31), then the original one is overwritten in the picture descriptor block (PDB). The area taken up by the deleted picture is freed as soon as the page has been transferred to paper.

# 140/I16V Page control:

parm1 (15:1) 0 = Do not eject physical page

1 = Eject physical page before going to logical page (no effect if the first record since an environment load, FOPEN/FCLOSE)

parm1 (13:2) Auto-eject mode:

00 = Use auto-eject flag of last data record (default at start; auto-eject enabled)

01 = Enable auto-eject (select VFC channel 1 on new page)

11 = Disable auto-eject (position pen at top of page)

parm2 (8:8) Logical page number; integer from 0 to 31

The logical page identified in <code>parm2</code> becomes the current logical page even if other logical pages have entries that precede it in the logical page table. <code>FDEVICECONTROL</code> activates the specified page if it is inactive, and the Hewlett-Packard 268x performs a physical page eject if <code>parm1</code> (15:1)=1.

#### 141/I16V Clear environment:

When set to zero, the following bits are ignored.

parm1 (0:1) 1 = Clear all character sets

parm1 (1:1) 1 = Clear all forms

parm1 (2:1) 1 = Clear all vertical format controls (VFCs)

parm1 (3:1) 1 = Clear all pictures

parm2 Not used

The printer flushes all data currently in its buffers and then performs the indicated clears, if any.

142/I16V Reserved for the operating system

143/I16V Load default environment:

parm1 Not used Parm2 Not used

The Hewlett-Packard 268x printer flushes all data, erases the user area, and loads the default character set, the vertical format control (VFC), and the logical page table (LPT).

144/I16V Print picture:

parm1 (0:1) 0 = Temporary picture

1 = Addressable picture

parm1 (1:1) 0 = X and Y relative to the current pen position

1 = X and Y are absolute pen position to the logical page

parm1 (2:14) X coordinate for picture placement (radixed integer)

parm2 (0:1) 0 = First temporary picture load

1 = Continuation record for load

parm2 (1:1) Not used

145/I16V End of job:

parm1 Not used parm2 Not used

146/I16V Device extended capability mode:

parm1 0 = Clear1 = Set

parm2 Not used

148/I16V Device Status:

Enable, disable, or return various types of extended device status. In order to maintain backward compatibility with MPE V/E, the initial setting (after first FOPEN of device) is set to disable all status reporting. Any application that requires status reporting must enable status reporting after opening the device.

Status reporting is a global device feature, either every accessor sees it or

does not see it.

When enabled, device related I/O errors (if they occur) are not returned. The caller is notified that the device has status and another FDEVICECONTROL call has to be made to determine the status.

When enabling status, the buffer returns the number of bytes occupied by the largest status block returned by the device. This number is returned in a 32-bit integer, and the count must be set to at least 4 bytes; otherwise, a bounds violation occurs.

When nowait I/O is enabled, FWRITE does not notify the caller that status is available. The application is notified that the status is available after calling IOWAIT or IODONTWAIT.

The status return can be either a wildcard (return any available status) or a specific type:

param1

Any available and enabled status

1

**Device status** 

2

**Environment status** 

3

Job status

4

Job error log status

parm2

Return last buffered status

1

Return new actual status

2

Enable status specified in param1

3

Disable status specified in param1

#### 149/I16V Set data block number:

To be used for printer error recovery. The data block number is used as the printing application/utility data index. The printing application can set data block numbers allowing it to return to that place in the data stream and retransmit data from that point forward.

parm1 Lower half of the 32-bit integer

parm2 Upper half of the 32-bit integer

150/I16V Start silent run:

Used to start printer recovery from specific error conditions on recoverable devices or to backup or skip forward a specified number of pages and resume printing.

parm1 Start silent run physical page number

parm2 Resume printing of physical page number

151/I16V Print standard header or trailer:

Used to print standard headers/trailers. If headers/trailers are disabled through the Banners, headon, or headoff commands, this control code is invalid.

PM (privileged mode) is required to use this option.

The file system does not perform printer setup/reset functions before or after printing the banner; therefore, the caller must place the printer and paper in the proper state before and after calling this control code.

parm1 0

Print standard header

1

Print standard trailer

parm2 Not used, must be set to zero

192/U16V Perform control functions on terminal device files:

parm1 Indicates the specific control directive applied to the

terminal device file being accessed. For printers, only

parm1=1 is supported. Valid values are:

1 Specify terminal type or printer type file:

Specifies a new terminal type or printer type file for use with a device. The specified file may be created through the TTUTIL utility. The name of the terminal type or printer type file is passed in <code>buffer</code>, with the length of <code>buffer</code> set through the <code>length</code> parameter. If this call is issued against a device connected through PAD, CCE (2) is returned and the terminal or printer type associated with the device is changed, but the device operates as if no device control action took place.

device control action took place.

2 Set read timeout value for next read:

Sets a timeout value to be applied to the next read request in seconds. If the timer expires before the next read is terminated, the read data is transferred to the buffer and the read reply returns a software timeout error status with <code>length=0</code>. For reads posted to devices connected

through PAD, add enough time to compensate for delays caused by the network.

3 Set line speed for the device:

Set the line speed for the device associated with filenum by entering a new line speed, representing characters per second, as the value of buffer. Supported speeds are 30, 120, 240, 480, 960, and 1920 characters per second. Input and output line speeds are the same. If this call is issued against a device connected through PAD, the terminal control action is ignored and a meaningless value is returned.

4 Set echo ON/OFF at terminal:

Enable or disable read data echo to a terminal through the DTC. Valid values are:

0

Echo off

1

Echo on

This call is not valid if the terminal is operating in binary or block mode.

5 Set system break response on or off at a terminal:

Enable or disable system response to the entry of a system **BREAK** at the terminal. Valid values are:

0

Disable break

1

Enable break

6 Set subsystem break response on or off at a terminal:

Enable or disable system response to the entry of a subsystem break character at the terminal. Valid values are:

0

Disable subsystem break

1

Enable subsystem break

If the terminal is connected through PAD, the subsystem break must be followed by a **RETURN** to signal PAD that data is to be forwarded.

8 Obtain time used for completion of last read:

Determine the time, in seconds, required for the last read to complete. Ensure that this call is placed immediately after the read to be timed, with no subsequent reads in between. Only read access is allowed for this request. All reads are timed, so there is no need to enable the timer.

9,11 Set parity generation and checking on or off:

Enable or disable parity generation and checking between the driver and device. Valid values are:

0

Disable parity; all eight bits of each character are passed through.

1

Enable parity; type of parity specified by the parity setting is in effect.

Input and output parity is the same. If issued for a terminal connected through PAD, CCE (2) is returned, but no terminal control action occurs.

10, 12 Set type of parity:

If parity is enabled, this request determines what kind of parity is computed when parity is checked:

0

No parity check on input, eighth bit set to 0 on output (parity type = zeros)

1

No parity check on input, eighth bit set to 1 on output (parity type = ones)

2

Even parity checked on input, even parity generated on output (parity type = even)

3

Odd parity checked on input, odd parity generated on output (parity type = odd)

If parity is disabled, no parity is used.

If issued for a terminal connected through PAD, CCE (2) is returned, but no terminal control action occurs.

14 Set line deletion response:

Enables or disables the transmission of line deletion characters (!!!) to the terminal after a user cancels a line at

a terminal:

0

Disable transmission

1

Enable transmission

Line deletion characters are not output by PAD devices. If issued to a terminal connected through PAD, CCE (2) is returned, but no terminal control action occurs.

15 Set transparent editing mode:

Enables or disables transparent (unedited) mode. When enabled, allows most special characters to be read and treated as data and a small subset to retain their meaning:

Enable transparent editing by passing non-NUL characters for the subsystem break and EOR characters in the buffer in the following format:

AEOR The AEOR character defined through a previous call to FCONTROL itemnum=25. The read terminates in error, and a call to FCHECK returns an error code of 31. The AEOR character is passed with the data and included in the byte

count.

BREAK Causes a system break (when enabled) and transfers control to the system. If the RESUME command is entered, transparent editing is resumed.

CTRLQ (DC1 or XON) The resume output character of the XON/XOFF handshake. This character is stripped from the input data when XON/XOFF protocol is enabled.

DC2 When input as the first character, it is stripped out. A DC1 (CTRLQ) is written to the terminal. If not input as the first character, DC2 is a data character.

CTRLS (DC3 or XOFF) The stop output character of the XON/XOFF handshake. This character is stripped from the input data when XON/XOFF protocol is enabled.

bits (0:8) Specifies the character to be used as the subsystem break character. Any character not defined as a special character in transparent mode (including the standard subsystem break character) can be used. If set to 0, subsystem break is disabled.

bits (8:8) Specifies the character to be used as the line termination character (EOR). Any character not defined as a special character in transparent mode can be used.

If used for a device connected through PAD, data is not forwarded from the

terminal immediately after the characters defined as the subsystem break or EOR character are typed. The terminal user has to press RETURN to cause data to be transmitted, or wait for the data forwarding timer to expire (if set). The host software recognizes and acts on the characters defined in this call.

Disable transparent editing by passing NUL characters.

26 Device XON/XOFF:

Enable or disable XON/XOFF flow control between the device and the DTC:

1

Enable device XON/XOFF

0

Disable device XON/XOFF

When enabled, the DTC stops sending data to the device when XOFF is received and resumes when XON is received. XON/XOFF characters are not sent to the host.

When disabled, the XON/XOFF characters are not treated as control characters, but are passed to the host as data. When disabled, data overruns can occur.

27 Set XOFF timer value:

Enable or disable the XOFF timer.

To enable the XOFF timer, pass a positive value, representing time in seconds, in the *buffer* parameter. The XOFF timer causes a warning message to be sent to the console if a device is XOFFed for a time exceeding the set limit.

To disable the XOFF timer, pass a 0 or negative value in the *buffer* parameter.

If issued to a terminal connected through PAD, CCE (2) is returned, but no terminal control action occurs.

28 Block mode types supported:

This is a read only request that returns a value representing the type of block mode supported by the driver. Valid values are:

6

DTC style page block mode

7

Line and DTC style page block mode

15

PAD terminal supporting page block mode

29 Block mode alert character:

Specifies the character used to signal Hewlett-Packard block mode transfers. The standard alert character is DC2. This call only defines the alert character; it does not enable Hewlett-Packard block mode.

If issued to a terminal connected through PAD, CCE (2) is returned, but the device control action does not occur.

30, 32 Read trigger and block mode trigger character:

Specify which character the DTC should send to trigger a character mode or block mode read on a device. The standard trigger character is DC1. If a NUL character is specified, there is no trigger character.

If issued to a terminal connected through PAD, CCE (2) is returned but the device control action does not occur.

36 Backspace character:

Specifies which character will be a backspace in standard editing mode.

Default: backspace

37 Cancel line character

Specifies which character will be a line deletion character in standard editing mode.

Default: CTRLX

39 Type 1 EOR character:

Specifies the EOR character to be used in standard or transparent editing mode. This value is passed in the high order byte (value \* 256) of <code>buffer</code>. If issued to a terminal connected through a PAD, the new EOR character (non-carriage return) must be followed by a carriage return to instruct the PAD to transmit the data. Use a null character to disable the character.

Default: Return

40 Type 2 EOR character (AEOR):

Specifies the AEOR character and enables its use. This value is passed in the high order byte (value \* 256) of <code>buffer</code>. Any character can be specified, but do not use any special characters (refer to <code>FCONTROL itemnum=25</code> for details). If issued to a terminal connected through a PAD, the new EOR character (non-carriage return) must be followed by a carriage return to instruct the PAD to transmit the data. Use a null character to disable the

AEOR character.

41 Subsystem break character:

Specifies the character is to be used as the subsystem break character. This value is passed in the high order byte (value \* 256) of buffer.

If issued to a terminal connected through PAD, the new subsystem break character is recognized by the host, but the terminal user has to press **RETURN** following the subsystem break to signal the PAD that data is ready to be transmitted.

51 Set typeahead mode:

Enable or disable typeahead mode:

0

Disable typeahead mode; accept read data from the device as it is posted. The terminal user must wait for a new read to be posted before entering additional data. (default)

1

Enable typeahead mode; pass read data from the device to a typeahead buffer (up to 224 characters). The terminal user can enter data before a read has been posted. Typeahead is not supported on PAD terminals. If issued for a terminal connected through PAD, CCE (2) is returned, but the device control action does not occur.

Form feed in output data:

Specifies whether the form feed character is replaced in the carriage control of terminals:

0

Replace form feeds with a form feed replacement character

1

Form feed allowed

Define form feed replacement character:

Specifies the character that replaces the form feed character in the terminal carriage control when form feed replacement is enabled. The form feed in carriage control is replaced; form feed in data is not replaced. A default of NUL is used if form feed replacement is enabled and no replacement character is specified.

55 Backspace response action:

Selects the action the DTC takes when it receives a backspace character. Valid values are:

1

Remove character from input and back cursor up one space (default)

5

Remove character from input and erase character (backspace, space, backspace)

If issued against a terminal connected through PAD, CCE (2) is returned, but the device control action does not occur.

Data bits per character:

Specifies whether 7-bits or 8-bits are used for each character.

If 7-bits is selected, parity generation and checking is controlled by the current parity setting. If the current parity is set to "no parity" or parity checking is disabled, parity is not in effect.

If 8-bits is selected, parity is set to "no parity" and the current parity setting is saved, so when the user switches back to 7-bits, parity is returned to its previous setting.

If issued against a terminal connected through PAD, CCE (2) is returned, but the device control action does not occur.

57 Subsystem break character:

Returns the current subsystem break character.

60 Flush typeahead buffer:

Valid values are:

1

Flush the typeahead buffer before the next read is started. Any data in the typeahead buffer is lost. Valid for the next read only.

0

Disable the request.

Flush typeahead is enabled only if typeahead is enabled.

If issued against a terminal connected through PAD, CCE (2) is returned, but the device control action does not occur.

Bypass typeahead buffer: Valid values are:

1

The next read is taken from the device, and any information currently in the typeahead buffer is bypassed. The data in the typeahead buffer is not flushed, and can be obtained by a subsequent read. The request is valid for the

next read only.

0

Disable the request.

This request is valid only if typeahead is enabled.

If issued against a terminal connected through PAD, CCE (2) is returned, but the device control action does not occur.

62 Quiesce I/O: Valid values are:

1

The control will not complete until all previous I/O to the device has completed. If issued against a terminal connected through a PAD, control issues only previous I/O sent to PAD and not to the device.

63 Single echo mode in typeahead: Valid values are:

1

Enables single echo. Typeahead data will be echoed only when the read is posted.

0

Disable the request. Typeahead data will be echoed when entered and when the read is posted (default mode).

This request is valid only if typeahead is enabled.

If issued against a terminal connected through PAD, CCE (2) is returned, but the device control action does not occur.

Ignore parity error on input: Valid values are:

1

Parity errors will be ignored.

0

Parity errors will be reported (default).

If issued against a terminal connected through PAD, CCE (2) is returned, but the device control action does not occur.

65 Interbyte Timer: Valid values are:

.1 - 255

Non zero values activate the Interbyte Timer in tenths of a second granularity. Therefore, setting the value to 255 results in an Interbyte Timer of 25.5 seconds. Once the timer is set, all the following reads use the given Interbyte Timer value until the timer is deactivated.

0

Disable the Interbyte Timer.

160 Chapter 5

1

U

If the Interbyte Timer is not set properly, performance of an application program could deteriorate. For example, a program could set the Interbyte Timer to a very small value, resulting in most reads completing with only one character of data. This essentially reduces the application to a character mode application.

Multiple Alternate End-Of-Record (AEOR):

The Multiple Alternate End-Of-Record (AEOR) functionality allows an application or user to specify up to 16 AEOR characters. When the list of AEOR characters is received, the DTC monitors input for those characters. When the DTC receives one of the characters, it completes the current pending read request with the received AEOR character as the last byte of data.

The call uses a packed byte array to define the 16 AEOR characters. The AEOR characters set by this call remain in effect until another FDEVICECONTROL call changes the AEOR array. If the array contains all ASCII NUL characters or if the length passed to FDEVICECONTROL is 0, then all existing AEOR characters are canceled. The characters are checked for conflicts with special characters only when the special characters are set and not when the AEOR characters are defined.

AEOR has the same character restrictions as FCONTROL 25

Delete to Backspace Mapping: Valid values are:

1

Enables the "DEL as BS". The Delete to Backspace Mapping allows the Delete character (DEL) to be processed as a Backspace character (BS).

0

Disable the behavior.

This functionality supports ANSI mode terminials.

Escape (ESC) Sequence Read Termination: Valid values are:

1

ESC Sequence Read Termination is enabled. This functionality enables an application to have a read terminated by an ESC sequence and receive the entire ESC sequence in the data. Other read terminators (EOR, AEOR, Time Read, Byte Count etc.) are still valid and functional.

0

Disable the behavior.

Chapter 5 161

67

68

69 Suppress Echo of Read Terminator: Valid values are:

1

Enables functionality. Gives an application the ability to determine whether or not to include the read terminators with the data that is echoed back to the device. Once echo suppression is enabled, no read terminating characters will be echoed to the device until echo suppression is disabled.

0

Disables the functionality.

193/I16V Record processing information for NRJE spoolfiles:

parm1 Indicates the character code (for example, ASCII) of

spoolfile data. Refer to SNA NRJE Network Remote Job

Entry User/Programmer Reference Manual.

parm2 (14:1) 0 = Data not compacted 1 = Data compacted

parm2 (15:1) 0 = Data not compressed 1 = Data compressed

**Table 5-1. FDEVICECONTROL Control Code 192 Values** 

Parm1	Parm2	Description
1	R/W	Specify terminal or printer type file
2	R/W	Set read timeout value for the next read
3	R/W	Set the line speed for the device
4	R/W	Set echo ON/OFF at a terminal
5	R/W	Set system break response ON/OFF at a terminal
6	R/W	Set subsystem break response ON/OFF at a terminal
8	R	Obtain time used for completion of the last read
9	R/W	Set parity checking ON/OFF
10	R/W	Set type of parity to check
11	R/W	Set parity generation ON/OFF
12	R/W	Set type of parity generated
14	R/W	Set line deletion response
15	R/W	Set transparent editing mode
26	R/W	Device XON/XOFF enable
27	R/W	Set XOFF timer value
28	R	Block mode types supported

**Table 5-1. FDEVICECONTROL Control Code 192 Values** 

Parm1	Parm2	Description
29	R/W	Define block mode alert character
30	R/W	Define block mode trigger character
32	R/W	Define read trigger character
36	R/W	Define backspace character
37	R/W	Define cancel line character
39	R/W	Define type 1 EOR character
40	R/W	Define type 2 EOR character (AEOR)
41	R/W	Define subsystem break character
51	R/W	Set type ahead mode
52	R/W	Form feed allowed in output data
53	R/W	Define form feed replacement character
55	R/W	Select backspace response action
56	R/W	Specify data bits per character
57	R	Obtain subsystem break character
60	R/W	Flush typeahead buffer
61	R/W	Bypass typeahead buffer
62	W	Quiesce I/O
63	R/W	Single echo mode typeahead
64	R/W	Ignore parity error

# **Operation Notes**

Not used for KSAM files.

# **Condition Codes**

CCE (2) Request granted.

CCG (0) Not returned.

CCL (1) Request denied. An error occurred.

# **Related Information**

Intrinsics FCONTROL

Manuals Accessing Files Programmer's Guide, and Asynchronous Serial

# Command Definitions (FCONTROL - FLOCK) **FDEVICECONTROL**

Communications Programmer's Reference Manual

# **FERRMSG**

NM and CM callable.

Returns a message corresponding to an FCHECK error number and enables error messages to be displayed from a program.

# **Syntax**

I16 CA I16
FERRMSG(fserrorcode,msgbuffer,msglength);

#### **Parameters**

fserrorcode 16-bit signed integer by reference (required)

Passes an error code returned by the  ${\tt FCHECK}$  intrinsic indicating which

message to return in msgbuffer.

msgbuffer character array (required)

Returns the error message identified with fserrorcode. To contain the

longest possible message, msgbuffer must be >= 72 bytes long.

msglength 16-bit signed integer by reference (required)

Returns the length of the error message in msgbuffer. The length is

returned in positive bytes.

### **Condition Codes**

CCE (2) Request granted.

CCG (0) Request denied. No error message exists for this fserrorcode.

CCL (1) Request denied. The msgbuffer address was out of bounds, msgbuffer

was not large enough, or msglength was out of bounds.

### **Related Information**

Manual Accessing Files Programmer's Guide.

# **FFILEINFO**

NM and CM callable.

Returns information about a file.

# **Syntax**

NOTE Up to five itemnum/item pairs can be specified.

# **Parameters**

filenum	16-bit signed integer by value (required)
	Passes the file number of the file for which information is requested.
itemnum	16-bit signed integer by value (optional)
	Specifies which <i>item</i> value is to be returned. (Refer to Table 5-2. on page 166.)
item	type varies (optional)
	Returns the value of the item specified in the corresponding <i>itemnum</i> . (Refer to Table 5-2. on page 166.)

# Table 5-2. FFILEINFO Itemnum/Item Values

Itemnu m	Item Type	Item Description
1	CA	File designator (28 bytes):
		Returns the file designator of the file being referenced in the format: filename.groupname.accountname Must be >=28 bytes in length. Unused bytes are filled with right-justified blanks and a nameless file returns an empty string. The fully qualified name of the file referenced by filenum is returned as the value of this itemnum. Only names which can be expressed using MPE-only semantics are returned by this itemnum. If the name of the object referenced by filenum can not be expressed using MPE-name semantics a CCL condition code is returned. Calling FCHECK for filenum after this error occurs will return FSERR391.

**Table 5-2. FFILEINFO Itemnum/Item Values** 

Itemnu m	Item Type	Item Description
2	U16	File options:
		Returns file characteristics (refer to the <code>foption</code> figure). The record format extension bit is returned as the <code>foption</code> (1:1) bit. Byte stream record format is represented as a record format extension of one with a variable record format <code>foption</code> (8:2) bits equal to 01.
		Directories, symbolic links, device links, pipes and FIFO's can not be represented by <code>foptions</code> . If the object referenced by <code>filenum</code> is one of these objects, a CCL condition code is returned. Calling <code>FCHECk</code> for <code>filenum</code> after this error occurs will will return <code>FSERR399</code>
3	U16	Access options:
		Returns file access information (refer to the Faoption figure).
4	I16	(CM) Record size:
		Returns the logical record size associated with the file:
		If the file was created as a binary file, this value is positive and is in half words.
		If the file was created as an ASCII file, this value is negative and is in bytes.
		For message files, when there is call to FCONTROL with <code>controlcode=46</code> , the value returned is the size of the data records, including the 4 byte header.
		Maintained for compatibility with MPE V/E-based systems only. CM record sizes are imposed when FGETINFO returns record size information on all file types. If the record size exceeds the limits, a zero is returned.
		Note: If a zero is returned, use item 67.
5	I16	Device type/subtype:
		Returns the type and subtype of the device being used for a KSAM, RIO, circular, or message file, or devices such as a tape drive, printer, or terminal where bits (0:8) indicate the device subtype, and bits (8:8) indicate the device type.
		If the file is not spooled or is opened as a spoolfile through the logical device, the actual value is returned. If an output file is spooled and was opened by device class name, the type and subtype of the first device in its class is returned. (This may be different from the device actually used.)

Table 5-2. FFILEINFO Itemnum/Item Values

Itemnu m	Item Type	Item Description
6	U16	Logical device number:
		Returns the logical device number of the device where the disk file label resides.
		If the file is a disk file, the LDEV is the location of the file label. (File data can reside on the same device as the file label.)
		If the file is spooled, the LDEV is a virtual device number that does not correspond to the system configuration I/O device list.
		• If the file is located on a remote computer, linked by a DS point-to-point or X.25 link, the left eight bits (0:8) are the LDEV of the distributed system (DS) device.
		• If the file is located on a remote computer, linked by NS 3000/XL, the left eight bits (0:8) are the remote environment of the connection. The right eight bits (8:8) are the LDEV of the device on the remote computer where the file label resides.
		If the DS device for the RFA or the LDEV is 0, then a zero is returned.
		Note: If a zero is returned, use item 50.
7	U16	Hardware device address:
		Returns 2048. Maintained to provide backward compatibility with MPE V/E-based systems.
8	I16	File code:
		Returns the file code of a disk file (refer to FFILEINFO for file codes).
9	I32	Current logical record pointer:
		Returns the current logical record pointer setting. This value is the displacement in logical records from record number 0 in the file and identifies the record that would be accessed next by FREAD or FWRITE.
10	I32	EOF:
		Returns the pointer setting of the last logical record currently in the file (equivalent to EOF). If the file does not reside on disk, the value is zero. For message files, when a call is made to FCONTROL with <code>itemnum=46</code> , the number of records returned includes open, close, and data records.
11	I32	File limit:
		Returns a number representing the last logical record that can exist in the file (equivalent to the file limit). If the file does not reside on disk, the value is zero.
12	I32	Log count:
		Returns the logical records passed to and from the program during the current file access.

**Table 5-2. FFILEINFO Itemnum/Item Values** 

Itemnu m	Item Type	Item Description
13	I32	Physical count:
		Returns the number of buffered physical I/O operations performed since the last FOPEN/HPFOPEN call (records).
14	I16	Block size:
		Returns the file block size:
		If the file is binary, the value is positive and the size is in half words.
		If the file is ASCII, the value is negative and the size is in bytes.
		For standard fixed ASCII files with odd record sizes, the block size is computed as "(record size + 1)" X block factor. For even record sizes, it returns the block size from the gufd.
		Maintained for compatibility with MPE V/E-based systems only. CM block size limits are used when FGETINFO returns block size information on all file types (STD, KSAM, RIO, CIR, MSG). If the block size of the specified file exceeds the limits, zero is returned.
		Note: If a zero is returned, use item 68.
15	I16	Extent size:
		Returns the extent size; for compatibility with MPE V/E-based systems only.
		Note: If a zero is returned, use item 69. If extent size is specified or the maximum number of extents is specified at file creation, the size and number of extents are determined by the operating system and the <code>item</code> values are not actual values; they are calculated using system defaults.
16	U16	Maximum number of extents:
		If the extent size or maximum number of extents is specified as zero at file creation, then the size and number of extents are determined by the system. In that case, these item values are calculated using system defaults defaults and do not reflect actual values.
17	I16	User labels:
		Returns the number of user labels defined for the file during creation. If the file is not a disk file, this number is zero. When an old file is opened for overwrite output, the value is not reset and the old user label is not destroyed.

Table 5-2. FFILEINFO Itemnum/Item Values

Itemnu m	Item Type	Item Description
18	CA	Creator:
		Returns the name of the file creator (at least 8 bytes). If the file does not reside on disk, blanks are returned.
		An unqualified form of the file owner's name is returned as the value of this <code>itemnum</code> . The file owner is not neccessarily the file's creator. File ownership may be changed using the <code>:ALTFILE</code> command.
		A symbolic zero (ASCII 48 in decimal) is returned as the file owner for root directories, accounts, and MPE groups created prior to release 4.5 of MPE/iX.
		If the file is not located in the account in which the file owner is a member, a blank file owner name is returned. Item number 85 should be used to obtain the full file owner name instead of item 18.
19	I32	Label address:
		Returns a zero. For compatibility with MPE V/E-based systems only.
20	I16	Blocking factor
21	I16	Physical block size; indicates half words
22	I16	Data block size; indicates half words
23	I16	Offset to data in blocks; indicates half words
24	I16	Offset of active record table for RIO files; indicates half words
25	I16	Size of active record table within the block; indicates half words
26	CA	Volume ID (tape label)
27	CA	Volume set ID (tape label)
28	U16	Expiration date (calendar format)
29	I16	File sequence number
30	I16	Reel number
31	I16	Sequence type
32	U16	Creation date (calendar format)
33	I16	Label type
34	I16	Current number of writers
35	I16	Current number of readers
36	U16	File allocation date, when the file was last restored (CALENDAR format)
37	I32	File allocation time, when the file was last restored (CLOCK format)

**Table 5-2. FFILEINFO Itemnum/Item Values** 

Itemnu m	Item Type	Item Description
38	U16	Spoolfile device file number:
		Bits (0:15) = Device file number
		Bit (0:1) = 1 Output spoolfile
		Bit (0:1) = 0 Input spoolfile
		If the spoolfile device number is larger than 32767, itemnum 38 returns 0 (zero). Use itemnum 78 instead for spoolfile numbers larger than 32767.
40	I32	Disk device status:
		Returns a zero. For compatibility with MPE V/E-based systems only.
41	I16	Device type
42	I16	Device subtype
43	CA	Environment file name (>=36 bytes)
44	I16	Number of disk extents currently allocated to the file
45	CA	File name from labeled tape header 1 record (>= 17 bytes)
46	I16	Tape density
47	I16	DRT number:
		Always returns an 8.
48	I16	Device unit number:
		Always returns a 0.
49	U16	Equivalent to a software interrupt PLABEL for message files
50	U16	Real device number of the file
51	I16	Remote environment number
		Note: If using NS 3000/XL RFA (remote file access), specify DSDEVICE Idev# when you are using a DS (point-to-point or X.25) link.
52	I32	Last modification time (CLOCK format)
		Zero is returned as the modification time for root directories, accounts, and MPE groups created prior to release 4.5.
53	U16	Last modification date (CALENDAR format)
		Zero is returned as the modification time for root directories, accounts, and MPE groups created prior to release 4.5.

Table 5-2. FFILEINFO Itemnum/Item Values

Itemnu m	Item Type	Item Description	
54	U16	File creation date (CALENDAR format)	
		Zero is returned as the modification time for root directories, accounts, and MPE groups created prior to release 4.5.	
55	U16	Last access date (CALENDAR format)	
		Zero is returned as the modification time for root directories, accounts, and MPE groups created prior to release 4.5.	
56	I32	Number of data blocks in a variable length file	
57	I16	Number of user labels written to the file	
58	I16	Number of accessors having output access (write) for a particular file	
59	I16	Number of accessors having input access (read/update) for a particular file	
60	I16	Terminal type:	
		0 File's associated device not a terminal	
		1 Standard hardwire or multipoint terminal	
		2 Terminal connected through phone-modem	
		3 DS pseudo-terminal	
		4 X.25 Packed Switching Network PAD (packet assembler/disassembler) terminal	
		5 NS virtual terminal	
		7 DHCF virtual terminal	
		8 Telnet iX virtual terminal	
61	CA	NS 3000/XL remote environment ID name	
		Note: If using NS 3000/XL RFA (remote file access), specify DSDEVICE 1dev# when using a DS (point-to-point or X.25) link. A buffer must be provided for the node name (or <code>envid</code> ) with the required space of 52 bytes; otherwise, data corruption may occur on variables following <code>itemnum=61</code> or an FSERR 73, BOUNDS VIOLATION may be returned.	
62	CA	File lockword (8 bytes):	
63	CA	Unique file identifier (UFID) (20 bytes):	
64	@64	Virtual address of the file:	
		Applicable for standard disk files only. (Requesting itemnums 64, 74, or 75 for any other file type, RIO, MSG, CIR, causes an error and returns CCL (1).)	
65		Reserved for the operating system.	

**Table 5-2. FFILEINFO Itemnum/Item Values** 

Itemnu m	Item Type	Item Description		
66	@32	Virtual address of global unique file descriptor (GUFD):		
67	U32	(NM) Record size (indicates bytes)		
68	U32	Block size (indicates bytes). Odd or even record sizes are returned as the block size from the gufd.		
69	U32	Extent size (indicates bytes)		
74	@64	Virtual address of file label:		
		Applicable for standard disk files only. (Requesting itemnums 64, 74, or 75 for any other file type (RIO, MSG, CIR) causes an error and returns CCL (1).)		
75	CA	Hardware path:		
		Applicable for standard disk files only. (Requesting itemnums 64, 74, or 75 for any other file type (RIO, MSG, CIR) causes an error and returns CCL (1).)		
76	CA	Volume restriction (34 bytes):		
		The last two characters indicate the type:		
		0 File placed on the specified volume at creation		
		1 File can be placed on any volume containing the specified class at creation		
		2 File can be placed on any volume within the specified volume set at creation (Default)		
77	U32	Transaction management log set ID		
		If itemnum 77 = 0 (zero), the file is not attached to the XM (Transaction Management) log.		
78	U32	Spoolfile device file number:		
		Bits (0:31) = Device file number		
		Bit (31:1) = 1 Output spoolfile		
		Bit (31:1) = 0 Input spoolfile		
79	I16	File's pending disposition		
		0 = No change, the disposition is the same as before the file was opened		
		1 = Permanent		
		2 = Temporary (tape files rewound)		
		3 = Temporary (same as 2 except tape files not rewound)		
		4 = Released (purged)		
		5 = Temporary (but the file was previously a permanent file)		

Table 5-2. FFILEINFO Itemnum/Item Values

Itemnu m	Item Type	Item Description		
80	CA	HFS syntax filename.		
		This <code>itemnum</code> returns a null-terminated POSIX-syntax system absolute pathname for the file or directory referenced by <code>filenum</code> . On input the first four bytes of this buffer are interpreted as a 32-bit unsigned integer specifying the maximum buffer size in bytes. This maximum buffer size does not include the four bytes used to represent this size. On output the first four bytes of the buffer represent the pathname length excluding the null-terminator as an unsigned integer. The pathname is returned in the bytes following the pathname length. Bytes beyond the null-terminator should be considered undefined. If the maximum buffer length is incorrect on input, variables allocated near the buffer may be overwritten or a bounds violation may occur. A zero pathname length is returned for unnamed new files and when an error occurs. Zero is the mininum buffer length on input for this <code>itemnum</code> .		
		Format of the buffer on input:		
		byte #1 #2 #3 #4   #1 #N		
		maximum		
		Format of the buffer on output:  byte #1 #2 #3 #4   #1 #L #N		
		++ ++ ++ ++   length =   /     \0		
		++ ++		
81	U32	The current number of hard links to the file.		
82	I32	Time of last file access in clock format. The bit assignments are:		
		Bits 0 to 7 hours		
		Bits 8 to 15 minutes		
		Bits 16 to 23 seconds Bits 24 to 31 tenths of seconds		
83	I32	Time of last file status change in clock format (See item 82 for a description of clock format).		

**Table 5-2. FFILEINFO Itemnum/Item Values** 

Itemnu m	Item Type	Item Description		
84	U16	Date of last file status change in calendar format. The bit assignements are:		
		Bits 0 - 7 Years since 1900		
		Bits 8 - 15 Day of the year		
85	CA	File Owner		
		The full file owner name. Unused characters are blank filled. A symbolic zero (ASCII 48 in decimal) is returned as the file owner for root directories, accounts, and MPE groups created prior to the POSIX release.		
86	I32	File owner identifier		
		The file owner identifier (UID). Zero is returned as the file owner ID for root directories, accounts, and MPE groups created prior to the POSIX release.		
87	CA	File group		
		The file group name. Unused characters are blank filled. A symbolic zero (ASCII 48 in decimal) is returned as the file group for root directories whose GID's have not been assigned.		
88	I32	File group identifier		
		The file group identifier (GID). Zero is returned as the file group ID for root directories whose GID's have not been assigned.		

Table 5-2. FFILEINFO Itemnum/Item Values

Itemnu m	Item Type	Item Description	
89	U32	File type	
		The following va	alid file types may be returned:
		0	Ordinary File
		1	KSAM/3000
		2	RIO
		3	KSAM XL
		4	CIR
		5	Native Mode Spool File
		6	MSG
		7	KSAM64
		8	Compatability mode file
		9	Directory
		10-11	Not Applicable
		12	Pipe
		13	FIFO
		14	Symbolic link
		15	Device link
		16	TTY Device link
		17	RAID Device link

**Table 5-2. FFILEINFO Itemnum/Item Values** 

Itemnu m	Item Type	Item Description	
90	U32	Record type	
		The following valid record types may be returned:	
		0 Fixed	
		1 Variable	
		2 Undefined	
		3 Spool block	
		4 Root directory	
		5 Not applicable	
		6 Account directory	
		7 Group directory	
		8 Not applicable	
		9 Byte stream	
		10 Hierarchical directory	
		This item will return information based upon the record format that is logically assoicated with the specified <code>file designator</code> and will not necessarily be the same as the physical record structure of the file. It is possible with the HPFOPEN intrinsic item 77, <b>Read Format</b> option, to access a file in a different mode than the physical record type. For example, byte stream record files, when opened by default, present <b>variable</b> record instead of the physical byte stream storage, since the file was opened to behave like a variable record file. In order to determine the true physical record structure of a file, use the FFILEINFO item 101.	
91	I64	The current file size in bytes.	
		The value returned represents the current position of the End-of-File (EOF) and may not reflect the number of bytes actually occupied by the file on disk if the file is sparsely allocated.	
92	I32	KSAM XL and KSAM64 file version:	
		This item returns a value indicating the version of a KSAM XL file. A value of 1 indicates an original type KSAM XL file, and a value of 2 indicates the next generation KSAM XL file. A value of zero is returned if the file is not a KSAM XL file. A value of 4 indicates a KSAM64 version KSAM file.	
93	U32	NM Plabel:	
		This item returns a 32-bit NM Plabel of a message file interrupt handler. Interrupts may be enabled on message files by calling the FCONTROL intrinsic with item 48 and the Plabel address.	

Table 5-2. FFILEINFO Itemnum/Item Values

Itemnu m	Item Type	Item Description	
94	I32	MPE/iX device type:	
		This item returns the following values for the following types of devices:	
		0 Disk device	
		1 Tape device	
		2 Terminal device	
		3 Printer device	
		4 Remote device	
		5 Ports device	
		6 Reserved	
		7 Streams device	
		8 Sockets device	
95	I32	Close-on-Exec	
		This item returns a value indication whether or not this $filenum$ is closed if one the POSIX.1 exec() family of functions if called. A value of 1 means that the file is closed on an exec() call, while a value of 0 indicates the file will survive across exec() calls.	
96	I32	POSIX Append mode	
		This item returns a value indicating whether or not this <code>filenum</code> has the POSIX.1 append mode flag set. When the append mode flag is set on files that support this feature, all writes occur at the end of the file, although reads may occur anywhere in the file. A value of 1 indicates that the POSIX.1 append mode is on, while a value of 0 indicates the append mode is off.	
		The only time that the POSIX.1 append mode is valid is when a file has been oppned for byte stream access (HPFOPEN option 77 with a value of 2).	
97	I32	POSIX non-block mode	
		This item returns a value indicating whether or not this <code>filenum</code> has the POSIX.1 non-block flag set. When the non-block flag is set, on files that support this feature, reads, writes, and opens can be affected in a file dependent manner. In general, operations that would otherwise have impeded the caller results in immediate return when this flag is set. A value of 1 indicates the non-block flag is set, while a value of zero indicates the flag is not set.	
		The only time the non-block flag is valid is for pipes and FIFO's.	
98	I32	Carriage Control	
		This item returns a value indicating whether or not the carriage control option is in effect for this file. If carriage control is on, a value of 1 is returned. Otherwise, a value of 0 is returned.	

**Table 5-2. FFILEINFO Itemnum/Item Values** 

Itemnu m	Item Type	Item Description	
99	I32	Setuid Flag	
		This item returns a value indicating whether or not this file has the setuid flag turned on. When the setuid flag is on for a program file, the program will execute under the user who owns the file rather than under the user who invoked the program. A value of 1 indicates that the setuid flag is on; a value of 0 indicates the flag is off.	
100	I32	Setgid Flag	
		This item returns a value indicating whether or not the file has the setgid flag turned on. When the setgid flag is on for a program file, the program will execute with the GID membership of the file rather than the GID membership of the process that invoked the program. A value of 1 indicates that the setgid flag is on; a value of 0 indicates that the flag is off.	
101	I32	Physical record type	
		This item returns the record type of the file's physical record layout. It is possible through the HPFOPEN option 77, <b>Read Format</b> option, to emulate a different record structure than the actual physical record structure of the file. To get the current logical record view, use FFILEINFO item 90.	
		The following values will be returned by this item:	
		0 fixed	
		1 variable	
		2 undefined	
		3 spool block	
		4 root directory	
		5 not applicable	
		6 account directory	
		7 group directory	
		8 not applicable	
		9 byte stream	
		10 hierarchical directory	
102	I32	Dissallow file equation flag	
		This item returns a value indicating whether or not file equations were disallowed when the file was opened. A value of zero indicates that file equations were allowed; a value of 1 indicates file equations were disallowed. This item is identical to bit 5:1 of the foptions.	

Table 5-2. FFILEINFO Itemnum/Item Values

Itemnu m	Item Type	Item Description	
103	I32	MPE Tape labels flag	
		This item returns a value indicating whether or not a tape was opened labeled or unlabeled. A value of 0 indicates an unlabeled tape; a value of 1 indicates a labeled tape. This item is identical to bit 6:1 of the foptions.	
104	I32	File designator type	
		This item returns the file designator type for this file. It is identical to bit 10:3 of the foptions. The following values can be returned by this item:	
		0 A normal file open	
		1 \$STDLIST	
		2 \$NEWPASS	
		3 \$OLDPASS	
		4 \$STDIN	
		5 \$STDINX	
		6 \$NULL	
		7 \$STDERR	
105	I32	ASCII/Binary flag	
		This item returns the setting of the file's ASCII/Binary flag. A value of 0 indicates that this is a binary file; a value of 1 indicates that this is an ASCII file. This item is identical to bit 13:1 of the foptions.	
106	I32	File domain	
		This item returns the domain in which the file currently resides. It is identical to bit 14:2 of the foptions, and can return the following values:	
		0 New file domain	
		1 Permanent file domain	
		2 Temporary file domain	
107	I32	File compressed flag	
		This item indicates whether or not the data stored in the file is currently in a compressed or non-compressed satate:	
		0 Data is not compressed	
		1 Data is compressed	

**Table 5-2. FFILEINFO Itemnum/Item Values** 

Itemnu m	Item Type	Item Description
108	I32	File migrated flag
		This item indicates if a file's data has been migrated off to a n off-line storage device
		0 Data has not been migrated
		1 Data has been migrated
109	I64	File limit in bytes
		This item returns the maximum file size of a file in a 64-bit, signed integer. This itme will return the correct value for files of all sizes.
110	I32	Large file flag
		This item returns a flag which indicates if the maximum file size is lage (greater than 4,294,901,760 bytes).
		0 The file is not large
		1 The file is large

**Table 5-3. FFILEINFO File Codes** 

Integer	Mnemonic	Description
0		Default (unreserved)
1024	USL	User subprogram library
1025	BASD	Basic data
1026	BASP	Basic program
1027	BASFP	Basic fast program
1028	RL	Compatibility mode relocatable library
1029	PROG	Compatibility mode program file
1030	NMPRG	Native mode program file
1031	SL	Segmented library
1032	NMSL	Native mode executable library
1033	NMRL	Native mode relocatable library
1035	VFORM	VPLUS forms file
1036	VFAST	VPLUS fast forms file
1037	VREF	VPLUS reformat file

**Table 5-3. FFILEINFO File Codes** 

Integer	Mnemonic	Description
1040	XLSAV	Cross loader ASCII file (SAVE)
1041	XLBIN	Cross loader relocated binary file
1042	XLDSP	Cross loader ASCII file (DISPLAY)
1050	EDITQ	Edit quick file
1051	EDTCQ	Edit KEEPQ file (COBOL)
1052	EDTCT	Edit TEXT file (COBOL)
1054	TDPDT	TDP diary file
1055	TDPQM	TDP proof marked QMARKED
1056	TDPP	TDP proof marked non-COBOL file
1057	TDPCP	TDP proof marked COBOL file
1058	TDPQ	TDP work file
1059	TDPXQ	TDP work file (COBOL)
1060	RJEPN	RJE punch file
1070	QPROC	QUERY procedure file
1080	KSAMK	KSAM key file
1083	GRAPH	GRAPH specification file
1084	SD	Self-describing file
1090	LOG	User logging log file
1100	WDOC	Hewlett-Packard WORD document
1101	WDICT	Hewlett-Packard WORD hyphenation dictionary
1102	WCONF	Hewlett-Packard WORD configuration file
1103	W2601	Hewlett-Packard WORD attended printer environment
1110	PCELL	IFS 3000/XL character cell file
1111	PFORM	IFS 3000/XL form file
1112	PENV	IFS 3000/XL environment file
1113	PCCMP	IFS 3000/XL compiled character cell file
1114	RASTR	Graphics image in RASTR format
1130	OPTLF	OPT/3000 log file
1131	TEPES	TEPE/3000 script file

**Table 5-3. FFILEINFO File Codes** 

Integer	Mnemonic	Description
1132	TEPEL	TEPE/3000 log file
1133	SAMPL	APS/3000 log file
1139	MPEDL	MPEDCP/DRP log file
1140	TSR	Hewlett-Packard Toolset root file
1141	TSD	Hewlett-Packard Toolset data file
1145	DRAW	Drawing file for Hewlett-Packard DRAW
1146	FIG	Figure file for Hewlett-Packard DRAW
1147	FONT	Reserved
1148	COLOR	Reserved
1149	D48	Reserved
1152	SLATE	Compressed SLATE file
1153	SLATW	Expanded SLATE work file
1156	DSTOR	RAPID/3000 DICTDBU utility store file
1157	TCODE	Code file for TRANSACT/XL compiler
1158	RCODE	Code file for Report/3000 compiler
1159	ICODE	Code file for Inform/3000 compiler
1166	MDIST	Hewlett-Packard Desk distribution list
1167	MTEXT	Hewlett-Packard Desk text
1168	MARPA	ARPA messages file
1169	MARPD	ARPA distribution list
1170	MCMND	Hewlett-Packard Desk abbreviated commands file
1171	MFRTM	Hewlett-Packard Desk diary free time list
1172	None	Reserved
1173	MEFT	Hewlett-Packard Desk external file transfer messages file
1174	MCRPT	Hewlett-Packard Desk encrypted item
1175	MSERL	Hewlett-Packard Desk serialized (composite) item
1176	VCSF	Reserved
1177	TTYPE	Terminal type file
1178	TVFC	Terminal vertical format control file

**Table 5-3. FFILEINFO File Codes** 

Integer	Mnemonic	Description
1192	NCONF	Network configuration file
1193	NTRAC	Network trace file
1194	NLOG	Network log file
1195	MIDAS	Reserved
1211	ANODE	Reserved
1212	INODE	Reserved
1213	INVRT	Reserved
1214	EXCEP	Reserved
1215	TAXON	Reserved
1216	QUERF	Reserved
1217	DOCDR	Reserved
1226	VC	VC file
1227	DIF	DIF file
1228	LANGD	Language definition file
1229	CHARD	Character set definition file
1230	MGCAT	Formatted application file
1236	BMAP	Base map specification file
1242	BDATA	BASIC data file
1243	BFORM	BASIC field order file for VPLUS
1244	BSAVE	BASIC saved program file
1245	BCNFG	Configuration file for default option BASIC program
1258	PFSTA	Pathflow static file
1259	PFDYN	Pathflow dynamic file
1270	RFDCA	Revisable form DCA data stream
1271	FFDCA	Final form DCA data stream
1272	DIU	Document interchange unit file
1273	PDOC	Hewlett-Packard WORD/150 document
1401	CWPTX	Reserved
1421	MAP	Hewlett-Packard MAP/3000 map specification file

**Table 5-3. FFILEINFO File Codes** 

Integer	Mnemonic	Description
1422	GAL	Reserved
1425	TTX	Reserved
1461	NMOBJ	Native mode object file
1462	PASLB	Pascal/XL source library

**Table 5-4. Foption Bit Summary FOPEN FOPTIONS** 

0:1       Reserved         1:1       Record Format Format Extension       0=don't use extended record format 1=use extended record format - only valid for (8:2 = 01 → byte stream)         2:3       File Type       00 0=STD	Bits	Field	Meaning
$ \begin{array}{c ccccccccccccccccccccccccccccccccccc$	0:1	Reserved	
Extension   1=use extednded record format - only valid for (8:2 = 01 → byte stream)	1:1		0=don't use extended record format
00 1=KSAM   01 0=RIO   01 1=KSAMXL   10 0=CIR   10 1=SPOOLFILE   11 0=MSG   11 1=KSAM64   11 1=KSAM64   1			
01 0=RIO   01 1=KSAMXL   10 0=CIR   10 1=SPOOLFILE   11 0=MSG   11 1=KSAM64       5:1	2:3	File Type	00 0=STD
01 1=KSAMXL   10 0=CIR   10 1=SPOOLFILE   11 0=MSG   11 1=KSAM64       5:1			00 1=KSAM
10 0=CIR   10 1=SPOOLFILE   11 0=MSG   11 1=KSAM64       5:1			01 0=RIO
10 1=SPOOLFILE   11 0=MSG   11 1=KSAM64       5:1			01 1=KSAMXL
11 0=MSG   11 1=KSAM64			10 0=CIR
5:1 Disallow :FILE 1=No :FILE  6:1 MPE Tape Labels 0=Non-Labled tape 1=Labeled Tape  7:1 Carriage Control 0=NOCCTL 1=CCTL  8:2 Record Format 01=Variable or Byte Stream 10=Undefined			10 1=SPOOLFILE
5:1 Disallow :FILE 1=No :FILE  6:1 MPE Tape Labels 0=Non-Labled tape 1=Labeled Tape  7:1 Carriage Control 0=NOCCTL 1=CCTL  8:2 Record Format 00=Fixed 01=Variable or Byte Stream 10=Undefined			11 0=MSG
:FILE 1=No :FILE  6:1 MPE Tape			11 1=KSAM64
6:1 MPE Tape Labels 0=Non-Labled tape 1=Labeled Tape  7:1 Carriage Control 0=NOCCTL 1=CCTL  8:2 Record Format 00=Fixed 01=Variable or Byte Stream 10=Undefined	5:1		0=Allow :FILE
Labels 1=Labeled Tape  7:1		:FILE	1=No :FILE
7:1 Carriage 0=NOCCTL 1=CCTL  8:2 Record 00=Fixed Format 01=Variable or Byte Stream 10=Undefined	6:1		0=Non-Labled tape
8:2 Record 00=Fixed Format 01=Variable or Byte Stream 10=Undefined		Labels	1=Labeled Tape
8:2 Record 00=Fixed Format 01=Variable or Byte Stream 10=Undefined	7:1		0=NOCCTL
Format 01=Variable or Byte Stream 10=Undefined		Control	1=CCTL
10=Undefined	8:2		00=Fixed
			01=Variable or Byte Stream
11 Specific			10=Undefined
11=Sрооппе			11=Spoolfile

**Table 5-4. Foption Bit Summary FOPEN FOPTIONS** 

Bits	Field	Meaning
10:3	Default	000=FILENAME
	File Designator	001=\$STDLIST
	2 osignator	010=\$NEWPASS
		011=\$OLDPASS
		100=\$STDIN
		101=\$STDINX
		110=\$NULL
13:1	ASCII	0=BINARY
	BINARY	1=ASCII
14:2	Domain	00=New File
		01=Old Permanent File
		10=Old Temporary File
		11=Old Permanent or Temporary File

**Table 5-5. Aoption Bit Summary FOPEN AOPTIONS** 

Bits	Field	Meaning
0:3	Reserved	
3:1	File Copy Access	0=Access Native Mode 1=Access as Standard Sequential File
4:1	NOWAIT I/O	1=NOWAIT 0=Non-NOWAIT
5:2	Multi-Access	00=Non-Multi-Access 01=Only Intra-Job Multi-Access 10=Inter-Job Multi-Access Allowed
7:1	Inhibit Buffering	0=BUF 1=NOBUF
8:2	Exclusive Access	00=Default 01=Exclusive 10=Semi-exclusive access read 11=Share
10:1	Dynamic Locking	0=No FLOCK Allowed 1=FLOCK Allowed

**Table 5-5. Aoption Bit Summary FOPEN AOPTIONS** 

Bits	Field	Meaning
11:1	Multi- Record Access	0=No Multi-Record 1=Multi-Record
14:2	Access Type	0 000=Read only
		0 001=Write only
		0 010=Write (Save only)
		0 011=Append only
		0 100=Read/Write
		0 101=Update
		0 110=Execute
		1 001=Directory Read Access

# **Condition Codes**

CCE (2) Request granted.

CCG (0) Not returned.

CCL (1) Request denied. Access or calling sequence error.

## **Related Information**

None

### **FFINDBYKEY**

NM and CM callable.

Positions the record pointer at the beginning of the first record matching the key value comparison.

**NOTE** For KSAM files only.

## **Syntax**

I16V CA I16V I16V I16V
FFINDBYKEY(filenum, value, location, length, relop);

#### **Parameters**

filenum 16-bit integer by value (required)

Identifies the file number of the file to be positioned.

value character array (required)

Contains a value that determines which record is read. This value is compared to the data contained in *location* in relation to the operator specified in *relop*.

location 16-bit integer by value (required)

Specifies the relative byte location in the record of the key being used. Bytes are numbered starting with 1. If <code>location=0</code>, the primary key is used.

length 16-bit integer by value (required)

Specifies the length of the key in bytes. If <code>length=0</code>, then the entire key is used. If <code>length</code> is less than the full key length (generic key), then only the length specified is used in the comparison with <code>relop</code>. The <code>length</code> parameter must be equal to or less than the full length of the key when the file was created. For numeric display keys or packed decimal keys, the full key length must be used.

relop 16-bit signed integer by value (required)

Specifies the relational operator for the comparison of the key value of the file to the value specified in *value*. The record where the file is positioned has this relation to key value:

Value	Meaning
0	Equal
1	Greater than

#### 2 Equal to or greater than

When relop is set to 1 or 2, the search is for an approximate key.

## **Operation Notes**

Split stack calls are permitted.

Can be used prior to a call to FREADC to position the chronological pointer to the record located by the specified key.

To locate and read a single record, use the FREADBYKEY intrinsic.

#### **Condition Codes**

CCE (2) Request granted.

CCG (0) Request denied. The requested position was beyond the logical end-of-file

or beginning-of-file.

CCL (1) Request denied. An error occurred: an I/O error occurred, the relop

> parameter could not be satisfied, a length less than the full length was specified for a key with numeric display or packed decimal format, or a key

was not found when relop=0.

## **Related Information**

**Intrinsics** FREADBYKEY

Manuals Using KSAM XL and KSAM/3000 Reference Manual

### **FFINDN**

NM and CM callable.

Positions the logical record pointer to the relative record number according to the key sequence.

NOTE

For KSAM files only.

## **Syntax**

```
I16V DV I16V
FFINDN(filenum,number,location);
```

#### **Parameters**

filenum 16-bit signed integer (required)

Passes the file number of the file to be positioned.

number double by value (required)

Specifies a record number relative to the first logical record in the file. Record numbers start with zero or one depending on the record numbering scheme specified at file creation. The lowest numbered record applies to the record with the lowest value in the specified key field. A negative record number positions the file pointer to the record with the smallest key value.

location

16-bit signed integer by value (required)

Passes the relative byte location in the record of the key to be used. The first byte of the record is considered 1. If <code>location=0</code>, the primary key is used.

## **Operation Notes**

Split stack calls are permitted.

When the relative record number is specified, be sure not to confuse this number with the chronological record number (the number of the record as it is stored in the file). The relative record number is based on the value of a specified key, not its location in a file.

(KSAM/3000) If FFINDN is used to position the pointer before calling another procedure that reads or updates the file in a shared environment, FLOCK must be called before calling FFINDN. After performing the read or update operation, unlock the file. If the file is locked after calling FFINDN, another user can change the pointer position without your program being aware of it.

## **Condition Codes**

CCE (2) Request granted.

CCG (0) Request denied. The requested position was beyond the logical end-of-file.

CCL (1) Request denied. An error occurred.

## **Related Information**

Manuals Using KSAM XL and KSAM/3000 Reference Manual

### **FGETINFO**

NM and CM callable.

Returns access and status information about a file.

NOTE

FGETINFO is provided for compatibility with MPE V/E-based systems only. It is recommended that FFILEINFO be used to access data.

## **Syntax**

```
CA
                           U16
       I16V
                                 U16
FGETINFO(filenum, formaldesig, foption, aoption
              I16
                     U16
                             U16
                                   I16
    lrecsize,devtype,ldevnum,hdaddr,filecode,
       I32 I32 I32
                         I32
                                I32
    lrecptr,eof,filelimit,logcount,physcount,blksize,
       U16
               I16
                         I16
                                   CA
                                          T32
    extsize, numextent, userlabels, creatorid, labaddr);
```

#### **Parameters**

## filenum 16-bit signed integer by value (required)

Passes the file number of the file for which information is requested.

### formaldesig character array (optional)

Returns the actual designator of the file being referenced, in the following format:

```
filename.groupname.accountname
```

The *formaldesig* array must be at least 28 bytes in length. When the actual designator is returned, unused bytes in the array are filled with blanks on the right. A nameless file returns an empty string.

The fully qualified name of the file referenced by filenum is returned as the value of this parameter. Only names which can be expressed using MPE-only semantics are returned. If the name of the object referenced by filenum can not be expressed using MPE-name semantics, a CCL condition code is returned. Calling FCHECK after this error will return FSERR391.

## foption 16-bit unsigned integer by reference (optional)

Returns seven file access characteristics by setting bit groupings as follows:

#### Bits Value/Meaning

14:2 Domain

The file domain searched to locate the file:

00 New file

Old permanent fileOld temporary file

11 Old temporary or permanent file

The record format extension bit is returned as the foption (1:1) bit. Byte stream record format is represented as a record format extension of one with a variable record format (foption (8:2) bits equal to 01.

Directories, symbolic links, device links, pipes and FIFO's cannot be represented by <code>foptions</code>. If the object referenced by <code>filenum</code> is one of these types, an error will be returned. Use FFILEINFO items 102 through 106 to get this information.

(ASC) Not valid for asynchronous device files; however, these bits may have been set if file redirection was anticipated.

### 13:1 ASCII/Binary:

0 Binary

1 ASCII

### 10:3 Default file designator:

<b>000</b>	Actual file	e designator	(same as i	formal fi	le designat	or)

Actual file designator \$STDLIST

O10 Actual file designator \$NEWPASS

O11 Actual file designator \$OLDPASS

100 Actual file designator \$STDIN

101 Actual file designator \$STDINX

110 Actual file designator \$NULL

8:2 Record format foption:

Fixed-length records
Variable-length records
Undefined-length records
Spoolfile format records

(ASC) Not valid for asynchronous device files; however, "fixed-length" may have been set if file redirection was anticipated.

### 7:1 Carriage control:

0 No carriage-control character expected

1 Carriage-control character expected

#### 6:1 MPE/iX tape label:

0 Nonlabeled tape

1 Labeled tape

(ASC) Not valid for asynchronous device files. May have been set if file redirection was anticipated.

5:1 Disallow FILE equation foption:

This option ignores any corresponding FILE command, so the specifications in the call to FOPEN/HPFOPEN take effect (unless overridden by those in the file label). The following bit settings apply:

1 Disallow FILE command

O Allow FILE command

2:3 File type:

000 Standard file (STD)

001 KSAM/3000 file

010 Relative I/O file (RIO)

011 KSAM XL file

100 Circular file (CIR)

101 NM spoolfile

110 Message file (MSG)

(ASC) Set to 000 for asynchronous device files.

1:1 Record format extension:

O Do not use extended record format

1 Use extended record format

0:1 Reserved for the operating system

aoption 16-bit unsigned integer by reference (optional)

Returns file access information by setting bit groupings in the following manner:

#### Bits Value/Meaning

12:4 Access type aoption:

The type of access allowed users of this file:

0000 Read only 0001 Write only

Write only (previous data not deleted)

0011 Append only 0100 Read/Write 0101 Update

0110 Execute

0111 Execute-Read

1000 Reserved

1001 Directory read access

11:1 Multirecord:

0 Nonmultirecord mode

1 Multirecord mode

10:1 Dynamic locking:

0 Disallow dynamic locking/unlocking

1 Allow dynamic locking/unlocking

8:2 Exclusive:

Specifies the access, from the time it is opened to the time it is closed:

00 Default

01 Exclusive access

10 Semi-Exclusive access

11 Shared access

7:1 Inhibit buffering:

Inhibits automatic buffering by the operataing system and allows I/O to take place directly between the stack and the applicable hardware device:

0 Normal buffering

1 Inhibit buffering

(ASC) Not valid for asynchronous device files.

5:2 Multiaccess mode:

Provides the accessors with shared access to the file:

00 Nonmultiaccess

01 Intrajob multiaccess 10 Interjob multiaccess

(ASC) Not valid for asynchronous device files.

4:1 Nowait I/O:

Allows the accessors to initiate an I/O request and to have control returned before completion of the I/O.

0 Nowait I/O not in effect

1 Nowait I/O in effect

3:1 File copy access:

O Access in file's native mode

1 Access as standard sequential file

0:3 Reserved for the operating system.

lrecsize

### 16-bit signed integer by reference (optional)

Returns the logical record size associated with the file:

- If the file was created as a binary file, this value is positive and expresses the size in half words.
- If the file was created as an ASCII file, this value is negative and expresses the size in bytes.

For interprocess communication (IPC), when there is a call to FCONTROL with <code>controlcode=46</code>, the value returned in <code>lrecsize</code> is the size of the data records, including the 4-byte header.

Maintained to ensure backward compatibility with MPE V/E-based systems. MPE V/E record size limits are imposed when FGETINFO returns record size information on all file types (STD, KSAM, RIO, CIR, MSG). If the record size of the specified file exceeds MPE V/E limits, a zero is returned. Use <code>itemnum</code> 67 of the FFILEINFO intrinsic or <code>itemnum</code> 30 of the FLABELINFO intrinsic to obtain valid MPE/iX record size data if the record size exceeds MPE V/E limits.

#### devtype

### 16-bit signed integer by reference (optional)

Returns the type and subtype of the device being used for a KSAM, RIO, circular, or message file, or devices such as a tape drive, printer, or terminal where bits (0:8) indicate device subtype, and bits (8:8) indicate device type. For standard disk files, bits (8:8)=00000011 and bits (0:8)=00001000 (indicate a 7933/35 disk drive).

If the file is not spooled or is opened as a spoolfile through the logical device, the returned <code>devtype</code> is actual. If an output file is spooled and was opened by device class name, <code>devtype</code> contains the type and subtype of the first device in its class. (This may be different from the device actually used.)

#### 1devnum

### 16-bit unsigned integer by reference (optional)

Returns the logical device number (ldev) associated with the device where the file label resides:

- If the file is a disk file, <code>ldevnum</code> is the location of the file label. (File data may reside on the same device as the file label.)
- If the file is spooled, *ldevnum* is a virtual device number that does not correspond to the system configuration I/O device list.
- If the file is located on a remote computer, linked by a DS point-to-point or X.25 link, the left eight bits (0:8) are the logical device number of the distributed system (DS) device.
- If the remote computer is linked by NS 3000/XL, the left eight bits (0:8)

are the remote environment of the connection. The right eight bits (8:8) are the LDEV of the device on the remote computer where the file label resides.

• If the DS device for the RFA or the LDEV is 0, then *ldevnum* returns a 0

### hdaddr 16-bit unsigned integer by reference (optional)

Returns 2048. Maintained to provide backward compatibility with MPE V/E-based systems.

### filecode 16-bit signed integer by reference (optional)

Returns the file code of a disk file.

(ASC) Not valid for asynchronous device files.

### 1recptr 32-bit signed integer by reference (optional)

Returns the current logical record pointer setting. This value is the displacement in logical records from record number 0 in the file and identifies the record that would be accessed next by an FREAD or FWRITE call

(ASC) Not valid for asynchronous device files.

### eof 32-bit signed integer by reference (optional)

Returns the pointer setting of the last logical record currently in the file (equivalent to the number of logical records currently in the file). If the file does not reside on disk, this value is zero. For interprocess communication (IPC), when a call to FCONTROL with <code>itemnum=46</code> is in effect, the number of records returned in <code>eof</code> includes open, close, and data ecords.

(ASC) Not valid for asynchronous device files.

### filelimit 32-bit signed integer by reference (optional)

Returns a number representing the last logical record that could exist in the file (the physical limits of the file). If the file does not reside on disk, this value is zero.

(ASC) Not valid for asynchronous device files.

#### logcount 32-bit signed integer by reference (optional)

Returns the total number of logical records passed to and from the program during the current file access.

#### physcount 32-bit signed integer by reference (optional)

Returns the total number of physical I/O operations performed within the process, against the file, since the last FOPEN/HPFOPEN call.

#### blksize 16-bit signed integer by reference (optional)

Returns the file block size:

• If the file is binary, the value is positive and the size is in half words.

• If the file is ASCII, the value is negative and the size is in bytes.

Maintained for backward compatibility with MPE V/E-based systems. MPE V/E block size limits are imposed when <code>FGETINFO</code> returns block size information on all file types (STD, KSAM, RIO, CIR, MSG). If the block size of the specified file exceeds MPE V/E limits, 0 is returned. Use i temnum=68 of the <code>FFILEINFO</code> intrinsic or i temnum=31 of the <code>FLABELINFO</code> intrinsic to get valid MPE/iX block size data if the block size exceeds MPE V/E limits.

(ASC) Not valid for asynchronous device files.

### extsize 16-bit unsigned integer by reference (optional)

Maintained to provide backward compatibility with MPE V/E-based systems.

(ASC) Not valid for asynchronous device files.

### numextent 16-bit signed integer by reference (optional)

Maintained to provide backward compatibility with MPE V/E-based systems.

(ASC) Not valid for asynchronous device files.

### userlabels 16-bit signed integer by reference (optional)

Returns the number of user labels defined for the file during creation. If the file is not a disk file, this number is zero. When an old file is opened for overwrite output, the value of userlabels is not reset, and old user labels are not destroyed.

(ASC) Not valid for asynchronous device files.

#### creatorid character array (optional)

An unqualified form of the file owner's name is returned as the value of this parameter. The file owner is not necessarily the file's creator. File ownership may be changed using the :ALTFILE command.

A symbolic zero (ASCII 48 in decimal) is returned as the file owner for root directories, accounts, and MPE groups created prior to the POSIX release.

If the file is not located in the account in which the file owner is a member, a blank file owner name is returned.

(ASC) Not valid for asynchronous device files.

#### labaddr 32-bit signed integer by reference (optional)

Returns a zero. Maintained for backward compatibility with MPE V/E-based systems.

(ASC) Not valid for asynchronous device files.

## **Operation Notes**

Returns access and status information about a file located on any device. The file must be

opened by the calling process at the time of the FGETINFO call.

## **Condition Codes**

CCE (2) Request granted.

CCG (0) Not returned.

CCL (1) Request denied. An error occurred.

## **Related Information**

Intrinsics FFILEINFO, FOPEN

Manuals Using KSAM XL, and KSAM/3000 Reference Manual

### **FGETKEYINFO**

NM and CM callable.

Requests access and status information about a KSAM file.

**NOTE** For KSAM files only.

## **Syntax**

I16V BA BA FGETKEYINFO(filenum,param,control)

#### **Parameters**

filenum 16-bit signed integer by value (required)

Passes the file number of the file about which information is requested.

param byte array (required)

Returns information describing the key information for a KSAM file. The length depends on the number of keys in the file. The file size is given as

the number of sectors.

For KSAM XL files, refer to the *Using KSAM XL* for a complete description

of this parameter.

For KSAM/3000 files, refer to the KSAM/3000 Reference Manual for a

complete description of this parameter.

control byte array (required)

Passes 128-words of control information about the key file.

## **Operation Notes**

When a KSAM file is opened, information can be requested about it using this intrinsic. The returned <code>param</code> parameter provides static information defined for the keys at the time it was created. The <code>control</code> parameter provides dynamic information about the use of the file from the time it was created. It counts the number of times the file was referenced by intrinsics, and the date and time it was created, closed, updated, or written to.

### **Condition Codes**

CCE (2) Request granted.

CCG (0) Not returned.

CCL (1) Request denied. An error occurred; insufficient space was declared for

param or control, an illegal file number was specified, or the DB register

is not set to the user stack.

## **Related Information**

Manuals Using KSAM XL and KSAM/3000 Reference Manual

## **FINDJCW**

NM and CM callable.

Searches the job control word table for a specified job control word (JCW) and returns its value.

## **Syntax**

```
CA U16 I16 FINDJCW(jcwname,jcwvalue,jcwstatus);
```

## **Parameters**

jcwname	character	array (required)
	contain up	name of the job control word (JCW) to be found. This name can to 255 alphanumeric characters, starting with a letter and y a nonalphanumeric character, such as a blank.
jcwvalue	16-bit uns	igned integer by reference (required)
		e value of jcwname, if jcwname is found. If jcwname is not found, s unchanged.
jcwstatus	16-bit sign	ed integer by reference (required)
	Returns the	e execution status of the intrinsic, as follows:
	Value	Meaning
	0	Successful
	1	Jcwname > 255 characters
	2	Jcwname does not start with an alpha character
	3	Jcwname not found

## **Operation Notes**

There are three types of JCWs in the system:

- User-defined
- System-defined
- System-reserved

FINDJCW can return the value of any type of JCW. The system-reserved JCWs are:

- HPDATE
- HPDAY
- HPHOUR

- HPMINUTE
- HPMONTH
- HPYEAR

## **Related Information**

Intrinsics GETJCW, PUTJCW, SETJCW

Commands SETJCW, SHOWJCW

Manuals Interprocess Communication Programmer's Guide and Command

Interpreter Access and Variables Programmer's Guide

## **FINTEXIT**

NM and CM callable.

Causes the return from your interrupt procedure.

## **Syntax**

```
U16V
FINTEXIT(interruptstate);
```

### **Parameters**

interruptstate 16-bit unsigned integer by value (optional)

Passes the state in which software interrupts should be left. Bit (15:1) controls this as:

Value	Meaning
1	Enable software interrupts (Default)
0	Disable software interrupts

## **Operation Notes**

Software interrupts are set on return, according to interruptstate. If interruptstate is omitted, the software interrupts are enabled by default.

## **Related Information**

Manuals Acce.

Accessing Files Programmer's Guide and Interprocess Communication Programmer's Guide

### **FINTSTATE**

NM and CM callable.

Enables/disables all software interrupts against the calling process.

## **Syntax**

### **Functional Return**

oldstate

16-bit unsigned integer (assigned functional return)

Returns the previous state (enabled or disabled) of the software interrupts.

### **Parameters**

interruptstate 16-bit unsigned integer by value (required)

Passes a flag enabling/disabling software interrupts through bit (15:1):

Value	Meaning
1	Enable software interrupts (Default)
0	Disable software interrupts

## **Operation Notes**

The software interrupt facility enables FREAD/FWRITE completion processing with an interrupt procedure. A call to FREAD or FWRITE is necessary to initiate the I/O request. Both of these intrinsics return to the process as soon as the request has been started. When the operation completes, the program is interrupted and control goes to the chosen interrupt procedure. This performs whatever processing is necessary and then resumes the original program.

Software interrupts are armed for a particular file by specifying the interrupt procedure's <code>plabel</code> in an <code>FCONTROL</code> call with <code>itemnum=48</code>. If <code>aoption</code> (4:1) is set to 0, selecting <code>itemnum=48</code> resets it to 1. Use <code>IOWAIT</code> or <code>IODONTWAIT</code> if <code>itemnum=48</code> is used.

Software interrupts are inhibited just before entering an interrupt procedure. This is done to stop unwanted nesting of the interrupt procedures. Each interrupt procedure should call FINTEXIT to reenable other interrupts just before it exits.

Software interrupts are automatically inhibited before a CTRLY trap procedure. The trap procedure can allow software interrupts only by calling the FINTSTATE intrinsic. The RESETCONTROL intrinsic restores the interrupt state of the process to its pre-CTRLY value (unless the trap procedure issues an FINTSTATE call; RESETCONTROL makes no change).

The first parameter of the software interrupt procedure is the file number of the file that caused the interrupt.

It is necessary to issue a call to the <code>IODONTWAIT</code> intrinsic against the file in order to complete the request. When reading, the <code>buffer</code> parameter is ignored in the <code>FREAD</code> call. The data is moved to the array specified by the <code>buffer</code> parameter of <code>IODONTWAIT</code>.

An incomplete FREAD/FWRITE request can be aborted by issuing an FCONTROL call with an *itemnum* of 43 (abort nowait I/O).

#### Limitations:

- Only message (MSG) files allow software interrupts.
- No more than one incomplete FREAD/FWRITE can be outstanding for a particular file.
- The interrupt is held off while executing within the operating system, with the following exceptions:
  - PAUSE allows the interrupt.
  - IOWAIT allows the interrupt if the filenum parameter is set to 0.

In these instances, the intrinsic is reinvoked after the interrupt procedure executes.

• Do not use FINTSTATE with remote files.

### **Related Information**

Manuals Accessing Files Programmer's Guide and Interprocess Communication Programmer's Guide

### **FLABELINFO**

NM and CM callable.

Returns information from the file label of a disk file.

## **Syntax**

#### **Parameters**

formaldesig character array (required)

Passes a formal file designator interpreted according to MPE-escaped semantics. The file name must be terminated by a nonalphanumeric character other than a period (.), a slash (/), a hyphen (-), and an underscore (\_). The file referred to by <code>formaldesig</code> can be either an MPE file (i.e., one that uses MPE syntax), or it can be an HFS syntax name beginning with a dot or a slash.

If formaldesig is an escaped pathname:

- you cannot reference remote files
- it cannot express a name equivalent to filename:envid
- you cannot use the <code>device</code> parameter (<code>device=node#</code>) to specify the remote location of a device

If formaldesig follows MPE syntax, the file name can include password, group, and account specifications. The file name can backreference a file equation and optionally be preceded by an asterisk.

The file referred to by <code>formaldesig</code> may reside either in an MPE group or in an HFS directory. For files located in HFS directories, traverse directory entries (TD) access is required to all directories specified in <code>formaldesig</code>. If there is no TD access, <code>FLABELINFO</code> fails and a file system error code (398) is returned in the <code>fserrorcode</code> parameter.

If the file can be named using both MPE syntax and HFS syntax (for example, FILEA.MYGROUP.MYACCT and /MYACCT/MYGROUP/FILEA), the file can be either permanent or temporary. If a temporary and a permanent file have the same name, FLABELINFO returns information about the temporary file only.

### mode 16-bit signed integer by value (required)

Passes an option specifying the valid backreferencing to file equations for the file.

Bits	Value/Meaning
0:11	Reserved for future use.
11:1	Symbolic Link Traversal
	0
	To traverse through symbolic links, if they exist.
	1
	Do not traversing through symbolic links, if they exist.
12:2	Caller Privilege Level
	Allows the caller to pretend to be less privileged. The privilege level is passed in this field.
14:2	File Equations
	0
	Use file equations if they exist.
	1
	A file equation must be used.
	2
	Do not use a file equation.

#### fserrorcode 16-bit signed integer by reference (required)

Returns a value indicating whether an error or warning occurred when FLABELINFO attempted to return requested information:

- A value of zero indicates that no errors were encountered.
- A positive value is a file system error code and indicates that an error was encountered and no information was returned in item.
- A -1 indicates that an item error or warning has occurred. Check the itemerror parameter to determine which item(s) has an error/warning and what it is.

## itemnum 16-bit signed integer array (required)

Specifies which *item* value is to be returned. (Refer to Table 5-6., "FLABELINFO Itemnum/Item Values," on page 209.)

To indicate the end of the list, place a zero in the element following the last *itemnum*.

#### item record (required)

Returns the value of the item specified in the corresponding itemnum.

(Refer to Table 5-6., "FLABELINFO Itemnum/Item Values," on page 209.)

Itemnum/items are paired such that the nth field of the item record corresponds to the nth element of the itemnum array.

#### itemerror

### 16-bit signed integer array (required)

Returns an error number corresponding to the items specified in the <code>itemnum</code> array. The <code>itemnum/item</code> and <code>itemerror</code> parameters are paired such that the <code>nth</code> element of the <code>itemerror</code> array corresponds to the <code>nth</code> element of the <code>itemnum</code> array.

If a value in the *itemerror* array is negative, a warning exists for the corresponding item. If the value is positive, an error was detected for the corresponding item. The absolute value of each value is a file system error number.

**Table 5-6. FLABELINFO Itemnum/Item Values** 

Item num	Mnem onic	Item Description
1	CA	File name (8 bytes):
		The file name component for the file referenced in <code>formaldesig</code> is returned as the value. If the file name is not expressible using MPE-only semantics, a file system error code (391) is returned in the associated <code>itemerror</code> .
2	CA	Group name (8 bytes):
		The group name component for the file referenced in <code>formaldesig</code> is returned as the value. If the group name is not expressible using MPE-only semantics, a file system error code (391) is returned in the associated <code>itemerror</code> .
3	CA	Account name (8 bytes):
		The account name component for the file referenced in <code>formaldesig</code> is returned as the value. If the account name is not expressible using MPE-only semantics, a file system error code (391) is returned in the associated <code>itemerror</code> .
4	CA	File creator name (8 bytes):
		An unqualified form of the file owner's name is returned as the value. The file owner is not necessarily the file's creator.
		A symbolic zero (ASCII 48 in decimal) is returned as the file owner for root directories, MPE accounts, and MPE groups created prior to release 4.5.
		If the file is not located in the account where the file owner is a member, a blank file owner name is returned. Use <code>itemnum=43</code> to obtain the full file owner name.
5	U32	Security matrix for access:
		Returns the file's security matrix. This value does not indicate the actual security enforced for a file, since group and account security masks can also restrict access. This field is ignored if an ACD is active on a file.

Table 5-6. FLABELINFO Itemnum/Item Values

Item num	Mnem onic	Item Description
6	U16	File creation date:
		The date in CALENDAR intrinsic format. Either creator (C) or manager (AM if file is within account, otherwise SM) access required.
		Zero is returned as the creation date for root directories, MPE accounts, and MPE groups created prior to release 4.5.
7	U16	Last access date:
		The date in CALENDAR intrinsic format. May not be up-to-date when the file is open.
		Zero is returned as the last access date for root directories, MPE accounts, and MPE groups created prior to release 4.5.
8	U16	Last modification date:
		The date in CALENDAR intrinsic format. May not be up-to-date when the file is open.
		Zero is returned as the modification date for root directories, MPE accounts, and MPE groups created prior to release 4.5.
9	I16	File code of disk file
10	U16	Number of user labels written:
		May not be up-to-date when the file is open.
11	U16	Number of user labels available:
		May not be up-to-date when the file is open.
12	I32	Total number of logical records possible in the file:
		Equivalent to the file limit measured in logical records.
13	U16	File options:
		The record format extension bit is returned as the foption (1:1) bit. Byte stream record format is represented as a record format extension of one with a variable record format (foption (8:2) bits equal to 01).
		Directories, symbolic links, device links, pipes and FIFO's cannot be represented by foption. If the object referenced by filenum is is an object, MPE error 399 is returned in the associated <code>itemerror</code> .
		Refer to the foption figure.
14	I16	Record size:
		Maintained for compatibility with MPE V/E-based systems. (If a zero is returned, use <code>itemnum</code> 30 instead.)

**Table 5-6. FLABELINFO Itemnum/Item Values** 

Item num	Mnem onic	Item Description
15	I16	Block size:
		Maintained for compatibility with MPE V/E-based systems. (If a zero is returned, use <pre>itemnum</pre> 31 instead.)
16	I16	Maximum number of extents:
		Maintained for compatibility with MPE V/E-based systems. (If a zero is returned, use <pre>itemnum</pre> 32 instead.)
17	I16	Last extent size:
		Indicates sectors. May not be up-to-date when the file is open.
18	I16	Extent size:
		Indicates sectors. (If a zero is returned, use itemnum 32 instead.)
19	U32	Number of logical records in file:
		Equivalent to EOF. May not be up-to-date when the file is open.
20	U32	File allocation time:
		The time when file was last restored (in CLOCK intrinsic format).
		Zero is returned as the file allocation time for root directories, MPE accounts, and MPE groups created prior to release 4.5.
21	U16	File allocation date:
		The date when the file was last restored (in CALENDAR intrinsic format).
		Zero is returned as the file allocation date for root directories, MPE accounts, and MPE groups created prior to release 4.5.
22	I32	Number of open/close records:
		MSG files only. May not be up-to-date when the file is open.
23	CA	Device name (8 bytes)
24	U32	Last modification time:
		The time when the file was last modified (in CALENDAR intrinsic format). May not be up-to-date when the file is open.
25	CA	First user label (user label 0) (256 bytes):
		May not be up-to-date when the file is open. For all but PM files, Manager capability (AM if file is within account, otherwise SM) or read/write (R/W) access required. For PM files, Manager capability is required; otherwise, FLABELINFO fails with FSERR93.
27	REC	Unique file identifier (UFID) (20 bytes)
	L	

Table 5-6. FLABELINFO Itemnum/Item Values

Item num	Mnem onic	Item Description
28	U32	Total number of bytes allowed in file:
		Equivalent to the file limit measured in bytes. May not be up-to-date when the file is open. If the file limit of the file is larger than 4gb, this item will return FSERR 311. Item number 62 returns the file limit of the file in bytes, in a 64-bit value which can safely be used for all files.
29	U32	Start of file offset:
		Indicates the byte offset where user data starts.
30	U32	Record size (indicates bytes
31	U32	Block size (indicates bytes)
32	U32	Extent size (indicates bytes)
33	CA	File lockword (8 bytes):
		Returned if you are the file creator, account manager, or system manager.
34	CA	Volume restriction (34 bytes):
		The last two characters indicate the type of restriction, as follows:
		0 File is placed on the specified volume at creation
		File can be placed on any volume containing the specified class at creation
		File can be placed on any volume within the specified volume set at creation (Default)
35	CA	Volume set names (32 bytes)
		No restrictions.
36	U32	Transaction management log set id (4 bytes)
		No restrictions.
37	U16	Logical device number

**Table 5-6. FLABELINFO Itemnum/Item Values** 

Item num	Mnem onic	Item Description
38	REC	Terminated HFS-syntax system absolute pathname:
		Upon input, the first four bytes are interpreted as a 32-bit unsigned integer specifying the maximum available buffer size in bytes. This maximum available buffer size does not include the four bytes used to represent this size. Upon output, the first four bytes represent the pathname length excluding the null terminator as a 32-bit unsigned integer. The pathname is returned in bytes following the pathname length. Bytes beyond the pathname terminator are undefined. If the maximum available buffer size is incorrect upon input, variables allocated near the buffer can be overwritten or a bounds violation could occur. A zero pathname length is returned for unnamed new files and when an error occurs. Zero is the minimum buffer length upon input for this <code>itemnum</code> .
		Format of the buffer on input:
		byte #1 #2 #3 #4   #1 #N
		maximum
		Format of the buffer on output:
		byte #1 #2 #3 #4   #1 #L #N
		++   length =
		++
39	U32	The current number of hard links to the file
40	I32	Time of last file access (clock format):
		The bit assignments are:
		bits 0-7 = hours bits 8-15 = minutes bits 16-23 = seconds bits 24-31 = tenths of seconds

Table 5-6. FLABELINFO Itemnum/Item Values

Item num	Mnem onic	Item Description
41	I32	Time of last file status change (clock format):
		The bit assignments are:
		<pre>bits 0-7 = hours bits 8-15 = minutes bits 16-23 = seconds bits 24-31 = tenths of seconds</pre>
42	U16	Date of the last file status change (calendar format):
		The bit assignments are:
		bits 0-7 = years since 1900 bits 8-15 = day of the year
43	CA	File owner (32 bytes):
		The full file owner name. Unused characters are filled with blanks. A symbolic zero (ASCII 48 in decimal) is returned as the file owner for root directories, accounts, and MPE groups created prior to release 4.5.
44	I32	File owner identifier:
		The file owner identifier (UID). Zero is returned as the file owner ID for root directories, MPE accounts, and MPE groups created prior to release 4.5.
45	CA	File group (32 bytes):
		The file group name. Unused characters are filled with blanks. A symbolic zero (ASCII 48 in decimal) is returned as the group for root directories where GIDs have not been explicitly assigned.
46	I32	File group identifier:
		The file group identifier (GID). Zero is returned as the group ID for root directories where GIDs have not been explicitly assigned.

**Table 5-6. FLABELINFO Itemnum/Item Values** 

Item num	Mnem onic	Item Description
47	U32	File type: Following are valid file types that can be returned:
		<pre>0 = Ordinary file 1 = KSAM/3000 2 = RIO 3 = KSAM XL 4 = CIR 5 = Native Mode Spool File 6 = MSG 7 = KASM64 8 = N/A 9 = Directory 10-11= N/A 12 = Pipe 13 = FIFO 14 = Symbolic Link 15 = Device Link 16 = TTY Device link 17 = RAID Device link</pre>
48	U32	Record type:
		Following are valid record types that can be returned:  0 = fixed 1 = variable 2 = undefined 3 = spool block 4 = root directory 5 = N/A 6 = account directory 7 = group directory 8 = N/A 9 = byte stream 10 = hierarchical directory
49	I64	Current file size (in bytes):  The value returned represents the current position of the end-of-file (EOF) and may not reflect the number of bytes actually occupied by the file on disk if the file is sparsely allocated.

Table 5-6. FLABELINFO Itemnum/Item Values

Item num	Mnem onic	Item Description
50	I32	KSAM XL and KSAM64 File Version:
		This item returns a value indicating the version number of a KSAM XL or KSAM64 file. A value of 1 indicates an original type KSAM XL file. A value of 2 indicates the next generation KSAM XL file. A value of zero is returned if the file is not a KSAM XL file. A value of 4 indicates a KSAM64 file.
51	I32	KSAM XL/64 Parameters:
		This item returns the <i>ksamparam</i> for KSAM XL/64 files, which is an array that specifies the characteristics for up to 16 keys for the file.
52	I32	MPE/iX Device Type:
		This item returns the following values for the following types of devices:
		0=Disk device 1=Tape device 2=Terminal device 3=Printer device 4=Remote device 5=Ports device 6=Reserved 7=Streams device
53	I16	8=Sockets device Secure/Release:
33	110	This item returns a value indicating whether the file is currently secured or released. A value of 1 indicates that the file is secured. A value of zero indicates that the file is released.
54	I32	Setuid flag
		This item returns a value indicating whether or not the setuid flag is on for the specified file. When the setuid flag is on for a program file (the value is 1), the program will execute under the identity of the file's owner rather than assuming the identity of the process that invoked the program. A value of zero indicates the flag is off.
55	I32	Setgid flag
		This item returns a value indicating whether or not the setgid flag is on for the specified file. When the setgid flag is on for a program file (the value is 1), the program will execute with the GID membership of the file rather than assuming the GID membership of the invoking process. A value of zero indicates that the flag is off.

Table 5-6. FLABELINFO Itemnum/Item Values

Item num	Mnem onic	Item Description	
56	I32	File compressed flag	
		This value indicates whether or not the data in the specified file is compressed or not.	
		0 data is not compressed	
		1 data is compressed	
57	I32	File migrated flag	
		This value indicates wheter or not the data in the specidfied file has been migrated off of disk.	
		0 data has not been migrated	
		1 data has been migrated	
58	I32	Number of sectors allocated to file (32)	
		This value returns the number of 256 byte disk sectors that are currently allocated to this file. Note that this value is limited to returning valid data for files 512MB and less. To safely get this information for all file sizes, use item 63, which returns the same value in a 64-bit integer.	
59	I32	Number of extents in the file	
		This value returns the number of extents (contiguously allocated chunks of disk space) that are allocated to this file.	
60	I32	File create time	
		The time when the file was created (in CLOCK intrinsic format).	
61	I32	Number of Accessors	
		Returns the number of times the file has been opened at the moment of the call. Note that additional opens or closes may occur immediately after this value is computed., rendering the value stale.	
62	I64	64-bit file limit in bytes	
		This item is identical to item 28, except that the file size is returned in a 64-bit integer which can safely be used for files of all sizes.	
63	I64	64-bit number of sectors allocated to file	
		This item is identical to item 58, except that the value is returned in a 64-bit integer making it safe for use with files of all sizes.	

**Chapter 5** 217

**Table 5-6. FLABELINFO Itemnum/Item Values** 

Item num	Mnem onic		Item Description
64	I32	than 4GB- 64KE	es whether or not the specified file's file limit is large (greater or 4,294,901,760 bytes) Note that this applies to the file limit or ty of the file only, and not to the actural amount of disk space file
		0	file is not large file is large

# **Condition Codes**

CCE (2)	Request granted.
CCG (0)	Not returned. U
CCL (1)	Request denied. An error occurred. Refer to the fserrorcode and itemerror parameters for more information.

# **Related Information**

None

#### **FLOCK**

NM and CM callable.

Dynamically locks a file. If dynamically locking more than one RIN, multiple RIN (MR) capability is required.

# **Syntax**

```
I16V U16V
FLOCK(filenum,lockflag);
```

#### **Parameters**

filenum	16-bit signed integer by value (required)
---------	---

Passes the file number of the file whose global resource identification number (RIN) is to be locked.

lockflag 16-bit unsigned integer by value (required)

Specify either conditional or unconditional locking by setting bit (15:1) as follows:

Value	Meaning
0	Locking takes place only if the flock_semaphore of the global unique file descripter (gufd) is used to control access to the file. If the RIN is locked, control returns immediately to the calling process, with condition code CCG (0).
1	Locking takes place unconditionally. If the file cannot be locked immediately, the calling process suspends until the file can be locked.

#### **Condition Codes**

The following condition codes are possible when <code>lockflag</code> bit (15:1)=1:

CCE (2) Request granted.

CCG (0) Not returned.

CCL (1) Request denied. This file was not opened with the dynamic locking aoption bit (10:1) specified in the FOPEN/HPFOPEN intrinsic, or there was an attempt to lock more than one RIN and the calling process does not have multiple RIN (MR) capability.

Chapter 5 219

The following condition codes are possible when <code>lockflag</code> bit (15:1)=0:

CCE (2) Request granted.

CCG (0) Request denied. The file was locked by another process.

CCL (1) Request denied. This file was not opened with the dynamic locking

aoption bit (10:1) specified in the FOPEN/HPFOPEN intrinsic, or there was an attempt to lock more than one RIN and the calling process does not

have multiple RIN (MR) capability.

# **Operation Notes**

On MPE/iX when a file is created (opened as a new file) with dynamic locking only one accessor (the creator) is allowed. A subsequent call to <code>FLOCK</code> against such a file (although unnessary) will succeed because the dynamic locking bit is not set to zero. On MPE V, when a new file is created with dynamic locking the the dynamic locking bit is set to zero. For this reason, a subsequent call to <code>FLOCK</code> will fail on MPE V.

Accessors that have opened a file with the dynamic locking option enabled must access the file through the FLOCK intrinsic to gain exclusive access to the file. Since the use of this intrinsic is discretionary, however, all accessors must agree to use FLOCK when writing to a file to guarantee exclusive access. File locking is advised, but is not mandated by MPE/iX.

#### **Related Information**

Manuals Resource Management Programmer's Guide

# 6 Command Definitions (FLUSHLOG-GETUSERMODE)

This chapter describes MPE/iX intrinsics, arranged alphabetically.

Throughout this chapter, paragraphs beginning with the following acronyms should be interpreted as follows:

(NM) For use in native mode programming only.

(CM) For use in compatibility mode programming only.

(KSAM) For use with KSAM files only.

(ASC) For use with asynchronous serial communications only.

(SPL) For use with SPL programming language only.

# **FLUSHLOG**

NM and CM callable.

Flushes the contents of the user logging memory buffer to the user logging file. User logging (LG) or system supervisor (OP) capability is required.

## **Syntax**

I32 I16
FLUSHLOG(index,logstatus);

#### **Parameters**

index 32-bit sig	ed integer by	y reference (	(required)
------------------	---------------	---------------	------------

Passes the access to the user logging system. This is the value returned in the <code>index</code> parameter of the <code>OPENLOG</code> intrinsic.

# 10gstatus 16-bit signed integer by reference (required)

Returns one of the following values, indicating the success/failure of the intrinsic call:

Value	Meaning
0	Successful
4	Incorrect index parameter passed
7	Illegal capability; user logging (LG) or system supervisor (OP) capability required
9	Error occurred while writing
12	System is out of disk space, user logging cannot proceed
14	Invalid access
15	End-of-file encountered

# **Operation Notes**

The Flushlog intrinsic writes the contents of the user logging memory buffer to the disk destination file. This helps to preserve the contents of the memory buffer in the event of a system failure. This intrinsic does not write special records.

#### **Related Information**

Manuals User Logging Programmer's Guide (32650-90027)

## **FMTCALENDAR**

NM and CM callable.

Passes any calendar date, in the same format as the CALENDAR intrinsic, and returns it in the following format:

```
FRI, JAN 27, 1989
```

# **Syntax**

U16V CA
FMTCALENDAR(date,formatdate);

#### **Parameters**

date 16-bit unsigned integer by value (required)

Passes the calendar date, in the same format as the CALENDAR intrinsic:

Bits Value/Meaning	
7:9	Day of year
0:7	Year of century
character	rarray (required)

formatdate c

Returns the formatted calendar date in a 17-character array. If the day of the month is less than 10, a blank precedes it, for example,

FRI, JAN 6, 1989

# **Operation Notes**

If invalid input values are supplied, the output values returned are unpredictable; an error status is not returned.

# **Related Information**

none

# **FMTCLOCK**

NM and CM callable.

Passes the time of day, in the same format as the CLOCK intrinsic, and returns it in the following format:

12:39 AM

## **Syntax**

```
I32V CA
FMTCLOCK(time,formattime);
```

#### **Parameters**

time 32-bit signed integer by value (required)

Returns the time of day in the same format as the CLOCK intrinsic:

Bits	Value/Meaning
24:8	Tenths of seconds
16:8	Seconds
8:8	Minute of hour
0:8	Hour of day

formattime

character array (required)

Returns the formatted time of day in an 8-character array. If the hour is a single digit (prior to 10:00), the array contains a leading blank as follows:

7:39 AM

# **Operation Notes**

If invalid input values are supplied, the output values returned are unpredictable; an error status is not returned.

#### **Related Information**

none

#### **FMTDATE**

NM and CM callable.

Passes in the calendar date and time of day, in the same format as the CALENDAR and CLOCK intrinsics, and returns it in the following format:

```
FRI, JAN 27, 1989, 12:39 AM
```

# **Syntax**

```
U16V I32V CA
FMTDATE(date, time, datetime);
```

#### **Parameters**

date 16-bit unsigned integer by value (required)

Passes the date in the same format as the CALENDAR intrinsic:

Bits	Value/Meaning
7:9	Day of year
0:7	Years since 1900

time

32-bit signed integer by value (required)

Passes the time in the same format as the CLOCK intrinsic:

Bits	Value/Meaning
24:8	Tenths of seconds
16:8	Seconds
8:8	Minute of hour
0:8	Hour of day
_	

datetime

character array (required)

Returns the formatted date and time in a 27-character array. If the day of the month is less than 10 or the time is one digit (before 10:00), a blank precedes it. For example,

```
FRI, JAN 6, 1989, 7:39 AM
```

# **Operation Notes**

If invalid input values are supplied, the output values returned are unpredictable; an error status is not returned.

#### **Related Information**

None

#### **FOPEN**

NM and CM callable.

Establishes access to a file and defines the physical characteristics of the file prior to access.

## **Syntax**

```
I16
                              U16V
                                      U16V
                                               I16V
                  CA
                                                       CA
filenum:=FOPEN(formaldesig,foption,aoption,recsize,device,
                CA
                          I16V
                                      I16V
                                                I16V
              formmsg, userlabels, blockfactor, numbuffer
                  I32V
                           I16V
                                    I16V
              filesize,numextent,initialloc,filecode);
```

#### **Functional Return**

filenum

16-bit signed integer (assigned functional return)

Returns a unique file number identifying the opened file.

#### **Parameters**

formaldesig character array (optional)

Passes a formal file designator interpreted according to MPE-escaped semantics. The file name must be terminated by a nonalphanumeric character other than a period (.), a slash (/), a hyphen (-), and an underscore (\_).

The file referred to by <code>formaldesig</code> can be either an MPE file (i.e., one that uses MPE syntax) or it can follow HFS syntax. If <code>formaldesig</code> follows MPE syntax, the file name can include password, group, and account specifications. The file name can backreference a file equation and optionally be preceded by an asterisk. If <code>formaldesig</code> follows HFS syntax, the file name must start with either a dot (.) or a slash (/).

The file referred to by <code>formaldesig</code> may reside either in an MPE group or in an HFS directory. For files located in HFS directories, traverse directory entries (TD) access is required to all directories specified in <code>formaldesig</code>. If there is no TD access, <code>FOPEN</code> fails and a call to <code>FCHECK</code> with <code>filenum</code> set to 0 will return a system error code (398) in the <code>fserrorcode</code> parameter.

If formaldesig is an escaped pathname:

- you cannot reference remote files
- it cannot express a name equivalent to filename:envid
- you cannot use the <code>device</code> parameter (<code>device=node#</code>) to specify the remote location of a device

If formaldesig is the name of a user-defined file, it can begin with an asterisk (\*). If formaldesig is the name of a system-defined file, it can begin with a dollar sign (\$). When creating a KSAM file, formaldesig must be a unique file name, that is, one not currently existing in the permanent file directory.

The formal file designator can contain command interpreter variables and expressions that are evaluated before <code>formaldesig</code> is parsed and validated.

As the default, FOPEN creates a nameless file that can be read or written to, but not saved. (The domain option of a nameless file must specify a new file unless it is a device file.)

(ASC) This parameter is recommended for use with asynchronous device files because of the flexibility it provides.

#### foption

#### 16-bit unsigned integer by value (optional)

Specifies up to eight different file characteristics by setting corresponding bit groupings:

#### NOTE

For old files, default conditions are specified in the file label.

Device characteristics may override some foptions.

## Bits Value/Meaning

#### 14:2 Domain

Indicates which file domain is searched to locate a file. A nameless disk file must always be a new file. A device file (such as a tape or terminal) always resides in the system file domain (permanent file directory). Always specify a device file as old or permanent.

The following bit settings are valid:

00	The file is new. No search is necessary.
01	The file is a permanent file. The system file domain (permanent file directory) is searched.
10	The file is a temporary file. The job file domain (temporary file directory) is searched.
11	The file is an old (permanent or temporary) file. The job file domain (temporary file directory) is searched. If not found, the system file domain is searched.

Default: 00

#### Bits Value/Meaning

#### 13.1 ASCII/binary

Indicates which code, ASCII or binary, a new file is in when written to a device that supports both codes. For disk files, this also affects padding (zeros for a binary file, blank characters for an ASCII file) that can occur

when you issue a direct-write intrinsic call (FWRITEDIR) to a record that lies beyond the current logical end-of-file indicator. By default, magnetic tape and files are treated as ASCII files. This option is applicable only at file creation.

The following bit settings are valid:

0 Binary file1 ASCII file

(ASC) Not valid for asynchronous device files.

Default: 0

#### Bits Value/Meaning

#### 10.3 Designator

Passes a value indicating a special file opening. Any of the following special files can be specified with the formaldesig parameter. For example, a file name of \$STDLIST opens standard list.

The following bit settings are valid:

000	The actual file designator is the same as the formal file designator.
001	The actual file designator is \$STDLIST.
010	The actual file designator is \$NEWPASS.
011	The actual file designator is \$OLDPASS.
100	The actual file designator is \$STDIN.
101	The actual file designator is \$STDINX.
110	The actual file designator is \$NULL.

Default: 000

For example, if you pass MYFILE in the <code>formaldesig</code> parameter, then using the designator option to equate it with <code>\$STDIN</code> is equivalent to allowing the file equation <code>FILE MYFILE=\$STDIN</code>.

The designator option is not equated with the formaldesig parameter if both of the following conditions are true:

- The disallow file equation option foption bit (5:1) allows file equations for this file opening.
- An explicit or implicit FILE command equating the formal file designator to a different actual file designator occurs in the job/session.

A leading \* in a formal file designator passed by the formaldesig parameter overrides the disallow file equation option setting.

#### Bits Value/Meaning

#### 8.2 Record format

Bit settings indicate internal record structure for a file. This option is applicable only at file creation.

The following bit settings are valid:

00 Fixed-length records. The file contains logical records of

uniform length.

Fixed-length records are supported by disk and magnetic

tape devices only.

01 Variable-length records. The file contains logical records of

varying length. This format is restricted to records that are written in sequential order. The size of each record is recorded internally. The actual physical record size is determined by multiplying the record size (specified or default) plus one by the blocking factor, and adding one

word for the end-of-block indicator.

This format is the only valid combination with byte stream

(1) record format extension.

Variable-length records are supported by disk and

magnetic tape devices only.

10 Undefined-length records. The file contains records of

varying length that were not written as variable-length files. By default, all files not on disk or magnetic tape are treated as containing undefined-length records. The file system makes no assumption about the amount of data that is useful. You must determine how much data is required. For undefined-length records, only the data supplied is written, with no information about its length.

Undefined-length records are supported by all devices.

Default: 00

## 7.1 Carriage control

Indicates whether or not a carriage control directive is supplied in the calling sequence of each FWRITE call that writes records onto the file. This option is applicable only at file creation.

The following bit settings are valid:

0 No carriage-control directive is expected.

1 Carriage-control directives are expected.

Default: 0

A carriage-control character passed through the <code>controlcode</code> parameter of <code>FWRITE</code> is acted upon for files that have carriage-control specified in <code>HPFOPEN/FOPEN</code>. Embedded control characters are treated as data for files specified no carriage-control, and do not invoke spacing. Spacing action

can be specified on files specified with carriage-control either by embedding the control in the record or by sending the control code directly through the <code>controlcode</code> parameter of <code>FWRITE</code>.

Carriage control is supplied only for ASCII files. This option and the ASCII/binary option (foption bit (13:1)) are mutually exclusive, and attempts to open new files with both binary and carriage control directives result in an access violation.

If a carriage-control character is sent to a file where the control cannot be executed directly (for example, line-spacing characters sent to a disk or tape file), the control character is embedded as the first byte of the record. If a carriage-control character is sent to other types of files, the control is transmitted to the driver.

Control codes %400 through %403 are remapped to %100 through %103, so that they fit into one byte and thus can be embedded. Records written to the line printer with control codes %400 through %403 should contain only control information. A record written with control codes %400 through %403 and no data (count=0, or embedded control and count=1) does not cause physical I/O of any sort.

To compute record size, the file system assumes carriage-control information to be part of the data record. Therefore, specifying the carriage-control option adds one byte to the record size when the file is originally created. For example, a specification of REC=-132,1,F,ASCII;CCTL results in a recsize of 133 bytes.

In general, the entire record can be read (the size of which is returned in <code>itemnum=67</code> of the <code>FFILEINFO</code> intrinsic). However, on writes to files where carriage-control characters are specified, the data transferred is limited to <code>recsize-1</code> unless a control of 1 is passed, indicating that the data record is prefixed with embedded carriage-control characters.

#### 6.1 Labeled tape

0 No labeled tapes

1 Labeled tapes

(ASC) Not valid for asynchronous device files, but may be set if file direction is anticipated.

Default: 0

#### 5.1 Disallow file equation option

Indicates whether or not to allow file equations. A leading  $\star$  in a formal file designator can override the setting to disallow FILE. The following bit settings are valid:

O Allow FILE equations to override programmatic or system-defined file specifications.

Disallow FILE equations from overriding programmatic or system-defined file specifications.

Default: 0

#### 2.3 File type option

Indicates internal record structure used to access records in a file. If the file is old, this option is ignored. Specifying a designator option (foption bits (10:3)) value other than zero overrides this option. This option is applicable only at file creation.

The following bit settings are valid:

000	Standard (STD) file
001	KSAM/3000 file
010	Relative I/O (RIO) file
011	KSAM XL file
100	Circular (CIR) file
101	NM spoolfile
110	Message (MSG) file
111	KSAM64 file

Default: 000

#### 1.1 Record format extension

Byte stream record format is specified by setting the record format, foption (8:2), to variable-length records (01) and the record format extension, foption (1:1), to byte stream record format (1). Zero is the default value for this option. Using any record format value other than variable-length records with the record format extension results in an FSERR 49 (unimplemented function). Byte stream record format may only be specified for standard disk files. Specifying byte stream record format for any other type of file result in FSERR 49 error.

#### Record format extension

Files created using byte stream record format are assigned file attributes which override values specified by FOPEN parameters. The file attributes are as follows:

Option	<b>Description\Value</b>
foption $(13:1)$	ASCII/binary\ASCII (1)
<i>foption</i> (7:1)	Carriage control\NOCCTL (0)
recsize	Logical record size\1 Byte (-1)
blockfactor	Blockfactor\1 Record/block
0.1	Reserved for the operating system $ \\$

#### aoption 16-bit unsigned integer by value (optional)

Specifies up to eight different file access options by setting corresponding bit groupings:

#### Bits Value/Meaning

#### 12.4 Access type

Indicates the type of access intended for the file. This option restricts/allows minimal use of file system intrinsics.

The following bit settings are valid:

0000 Allows read access only, if the file's security provisions

> specify read access. FWRITE, FUPDATE, and FWRITEDIR intrinsic calls cannot reference this file. The end-of-file (EOF) is not changed; the record pointer starts at 0.

0001 Allows write access only, if the file's security provisions

> allow write access. (This only applies if the file is not open with shared access, otherwise you are given a "0010" access) Any data written in the file prior to the current FOPEN request is deleted. FREAD, FREADSEEK, FUPDATE, and FREADDIR intrinsic calls cannot reference this file. The EOF is set to 0; the record pointer starts at 0. On magnetic tape an EOF is written when the file is closed

even if no data is written.

0010 Allows write-save access only, if the file's security

> provisions allow write access. Previous data in the file is not deleted. FREAD, FREADSEEK, FUPDATE, and FREADDIR intrinsic calls cannot reference this file. The EOF is not changed; the record pointer starts at 0. Therefore, data is overwritten if a call to FWRITE is made. The system changes this value to append for message files.

0011 Allows append access only if the file's security provisions

> allow either append or write access. FREAD, FREADDIR, FREADSEEK, FUPDATE, FSPACE, FPOINT, and FWRITEDIR intrinsic calls cannot reference this file. Data written by the FWRITE intrinsic is appended to the EOF, thereby extending the EOF. When a file is opened for append access, it is impossible to overwrite data in the file. For disk files, the EOF is updated after each FWRITE call.

Therefore, data cannot be overwritten.

0100 Allows read/write (I/O) access only if the file's security

> provisions allows both read and write access. If both read and write access are not allowed, the access type specified in the security provisions (read or write) is allowed. Any file intrinsic except FUPDATE can be called for this file. The EOF is not changed; the record pointer starts at 0. This

option is not valid for message files.

Allows update access only if the file's security provisions

allows both read and write access. If both read and write access are not allowed, the access type specified in the security provisions (read or write) is allowed. All file

0101

intrinsics, including FUPDATE, can be called for this file. The EOF is not changed; the record pointer starts at 0.

This option is not valid for message files.

O110 Allows execute access only if the file's security provisions

allow execute access. This access allows read/write access to any loaded file. The program must be running in PM to specify execute access. This option is not valid for message

files.

1000 Reserved for the operating system.

1001 Allows directory read access. This access allows you to

open a directory and read its contents. Attempt to open a

file with this type of access will return an error.

#### 11.1 Multirecord

Indicates whether or not individual read or write requests are confined to record boundaries.

The following bit settings are valid:

Nonmultirecord mode (NOMULTI)

1 Multirecord mode (MULTI)

Default: 0

If the number of half words or bytes to be transferred (specified in the <code>length</code> parameter of the read or write request) exceeds the size of the physical record that is referenced, the remaining half words or bytes are taken from subsequent successive records until the number specified by <code>length</code> has been transferred. For message (MSG) files not accessed with the copy mode option (<code>aoption</code> bit (3:1)) enabled, the file system sets this option to zero. This option is available only if the inhibit buffering option (<code>aoption</code> bit (7:1)) is set to 1.

#### 10:1 Dynamic locking

Enables/disables file locking for the file. When this option is specified, the FLOCK and FUNLOCK intrinsics can be used to dynamically permit or restrict concurrent access to a disk file by other processes at specified times.

The following bit settings are valid:

O Disallow dynamic locking/unlocking

1 Allow dynamic locking/unlocking

Default: 0

The process can continue this temporary locking/unlocking until it closes the file. If several accessors are sharing the file, they must all specify, or not specify, this option. For example, if a file is opened with the dynamic locking option enabled, and a subsequent accessor tries to open the file with dynamic locking disabled, the subsequent attempt to open fails.

Dynamic locking/unlocking is made possible through the equivalent of a global resource identification number (RIN) assigned to the file and temporarily acquired by FOPEN.

Cooperating accessors that have opened a file with the dynamic locking option enabled must access the file using either the FLOCK and FUNLOCK intrinsics to ensure exclusive use of the file. These accessors are allowed concurrent access even when not using FLOCK and FUNLOCK, but exclusiveness is not guaranteed.

Lock access is available to a process if it has lock, execute, append, or write access to the file. This option is ignored for files not residing on disk.

If this option is specified for a new file, the dynamic locking bit is NOT changed to 0 as it is on MPE V systems. When a file is new, there can be only one accessor so setting this bit really makes no sense. When opening a directory, dynamic locking must be set to 0 (disallowed).

(ASC) Not valid for asynchronous device files.

#### 8:2 Exclusive option

Indicates continuous exclusive access to this file, from open to close. Use this option when performing a critical operation (for example, updating the file).

The following bit settings are valid:

If access type option (aoption bits (12:4)) specifies read only access, then read-share access takes effect. Otherwise, exclusive access takes effect. Regardless of

which access option was selected, FFILEINFO reports zero.

Exclusive access. After the file is opened, any additional HPFOPEN/FOPEN requests for this file are prohibited until this process issues the FCLOSE request or terminates. If any process is already accessing this file when an HPFOPEN/FOPEN call is issued with exclusive access specified, an error status is returned. If another HPFOPEN/FOPEN call is issued for this file while exclusive access is in effect, an error code is returned to the process that issued the call. Request exclusive access only if the lock access mode is allowed by the security provisions for the file.

> For message files, specifying this value indicates that there can be only one writer and only one reader.

Exclusive access cannot be specified for directories.

Read-share access (semi-exclusive access). After the file is opened, concurrent write access to this file through another HPFOPEN/FOPEN request is prohibited, whether issued by this process or another process, until this process issues the  ${\tt FCLOSE}$  request or terminates. A

00

01

10

subsequent request for the read/write or update access type option (aoption bits (12:4)) obtains read access. However, other types of read access are allowed. If a process already has write access to the file when this call is issued, an error code is returned to the calling process.

If another HPFOPEN/FOPEN call that violates the read only restriction is issued while read-share access is in effect, that call fails and an error code is returned to the calling process. Request read-share access only if the lock access mode is allowed by the security provisions for the file.

For message files, this value specifies there can be multiple writers, but only one reader.

Share access. After the file is opened, concurrent access to this file by any process is permitted, in any access mode, subject to other security provisions in effect.

For message files, this value specifies that there can be multiple readers and multiple writers.

Default: 00

#### 7:1 Inhibit buffering option

Enables/disables automatic buffering by the operating system.

The following bit settings are valid:

O Allow normal buffering (BUF)

1 Inhibit buffering (NOBUF)

Default: 0

NOBUF access is for physical block transfer; not logical record transfer.

NOBUF access assumes responsibility for blocking and deblocking of records in the file. To be consistent with files built using buffered I/O, records should begin on half word boundaries. When the information content of the record is less than the defined record length, pad the record with blanks if the file is ASCII, or with zeros if the file is binary.

The record size and block size for files with NOBUF specified follow the same rules as those files that are created using buffering. The default blocking factor for a file created under NOBUF is 1.

If a file is opened NOBUF without multirecord mode specified in multirecord option (aoption bit (11:1)), a maximum of only one block of data per read or write can be transferred.

The end-of-file (EOF) marker, next record pointer, and record transfer count are maintained in terms of logical records for all files. The number of logical records affected by each transfer is determined by the size of the transfer.

Transfers always begin on a block boundary. Those transfers that do not

Chapter 6 235

11

transfer whole blocks leave the next record pointer set to the first record in the next block. The EOF marker always points at the last record in the file.

For files opened NOBUF, the FREADDIR, FWRITEDIR, and FPOINT intrinsics treat the recnum parameter as a block number.

Indicate non-RIO access to an RIO file by specifying the file NOBUF. Use the physical block size from FFILEINFO to determine the maximum transfer length.

For message files, the file system normally resets the inhibit buffering option bit to zero. However, a message file can be opened with NOBUF if the copy mode option (aoption bit (3:1)) is set to 1; this determines whether access to the file is record-by-record or by block.

If you are reading a message file with the copy mode option enabled, the inhibit buffering option has the following meaning:

0 Read by logical record

1 Read by physical block

If writing to a message file, open it NOBUF; if the copy mode option is enabled, access the file block-by-block.

(ASC) Not valid for asynchronous device files.

#### 5:2 Multiaccess mode option

Indicates how the file's record pointer is to be shared. This option is useful for sharing standard input devices where there is some natural sequence of access to the file. This option permits processes located in different jobs or sessions to open the same file and share that file's record pointer.

The following bit settings are valid:

No MULTI access. A unique record pointer is created for

this access to the file.

For message files, the default value of bits (5:2) is 10 for

normal access, or is  $00\ for\ copy\ mode$  access.

01 Intrajob MULTI access only allowed. A record pointer is

shared with all other opened files of the same name in the same job/session who opened the file with this option set to

either 01 or 10.

10 Interjob MULTI access allowed. A record pointer is shared

with all other opened files of the same name on the

system.

Default: 0

(ASC) Not valid for asynchronous device files.

#### 4:1 Nowait I/O option

Enables/disables nowait I/O. Determines whether or not the accessor has control returned before the completion of an I/O request. The nowait I/O

implies the inhibit buffering option (aoption bit (7:1)); if NOBUF is not specified, the file system does it for you and multirecord access is not available. This option is not available if the file is located on a remote computer. When opening nonmessage files, the process must be running in privileged mode to specify this option.

The following bit settings are valid:

0 Nowait I/O not in effect

1 Nowait I/O in effect

Default: 0

Nowait I/O cannot be specified for directories.

#### 3:1 Copy mode option

1

Determines whether a file should be treated as a standard sequential file (copy by logical record) or physical block (copy to another file). Copy must be set to obtain EXCLUSIVE access. This causes the multiaccess bits to be set to 00. The following values are valid:

The file is accessed as its own file type.

The file is treated as a standard (STD) file, with variable-length records. For message files, this allows nondestructive reading of an old message file at either the logical record or physical-block-record level. Only block-level access is permitted if the file has message file format. This prevents incorrectly formatted data from being written to the message file while it is unprotected.

In order to access a message file in copy mode, a process must be able to obtain EXCLUSIVE access to the file. If opening the message file for read only, the file system tries to grant exclusive access; for write only access to the message file, the EXCLUSIVE bits (8:2) in the aoptions must be set to 01.

Default: 0

0:3 Reserved for the operating system.

#### recsize 16-bit signed integer by value (optional)

Passes the size, in half words or bytes, of the logical records in the file. If recsize=0, the system uses the default record size, 256 bytes. Positive values are half words; negative values are bytes. The valid range is dependent on storage and record formats:

- For fixed-length and undefined-length ASCII files, the valid range is 1..32,767 bytes.
- For variable-length ASCII files and fixed-length, variable-length, and undefined-length binary files, the range is 1..32,766 bytes (1..16,383 half words). All odd values specified are rounded up to the next even

value (the next half word boundary).

Default: Device dependent; refer to the Accessing Files Programmer's Guide for default record sizes.

#### character array (optional) device

Passes a string of ASCII characters terminating with any nonalphanumeric excluding a slash (/) or period (.), designating the device where the file is to reside. This parameter optionally specifies density for tape files (; DEN= parameter) and/or environment files for certain Hewlett-Packard laser printers (; ENV= parameter), a remote environment (node#), and whether the device is to be allocated on a remote machine (; VTERM).

Remote environments (device=node#) cannot be specified for directories, byte streams, or when the formal file designator specifies an escaped pathname.

Syntax of the options available through the *device* parameter are:

device= [node#] [\*\*\*vol\*volclassdevnamedevclass]

[;DEN=density]

[;ENV=printenv]

[;VTERM]

node# remote environment option

> Passes a remote node name to be accessed through remote file access (RFA). The node name string must be followed by a pound character (#) to delimit the string. The internal format of the name must match that defined by the NS 3000/XL subsystem. Refer to the Using NS3000/iX

Network Services.

Default: Local file access

volume set option

Passing only an asterisk character (\*) indicates to FOPEN that the disk file can span all volumes in the volume set bound to the group where the file resides. No set name is actually passed. This option is applicable only at file creation.

\*\*vol volume name option

> Passing a name, preceded by two asterisks (\*\*), indicates that the disk file is restricted to the volume whose name is specified in *vol*. The specified volume must reside within the volume set bound to the group where the file resides. This option is applicable only at file creation.

volume class option \*volclass

Passing a name, preceded by one asterisk (\*), indicates

that the disk file is restricted to the volume class whose name is specified in volclass. The specified volume class must reside within the volume set bound to the group where the file resides. This option is applicable only at file creation.

devname

device name option

Passes the logical device number, in ASCII format, of a specific device. The file is assumed to be permanent. If the logical device number of a nonshareable device is specified, the nonshareable device must be ready prior to the FOPEN call.

If the device name option is used to open a file residing on a disk, specify the logical device number of the disk drive where a volume which resides within the volume set bound to the group where the file resides is mounted (applicable only at file creation). Thereafter, the disk file is associated with that volume, not with the originally specified logical device number.

devclass

device class option

Passes a device class name or volume class name of up to eight alphanumeric characters beginning with an alpha character. For example, TAPE or DISC. If *devclass* is specified, the file is allocated to any available device in that class.

If the device class option is used to open a file residing on a disk, specify a device class name that corresponds to a valid and mounted volume class name; otherwise, it is assumed that the attempt is to open a device file not a disk file. Applicable only at file creation. The specified volume class must reside within the volume set bound to the group where the file resides. The file is free to span any of the volumes that fall within the specified volume class.

#### NOTE

If either <code>volumeset</code>, <code>vol</code>, <code>volclass</code>, <code>devname</code>, or <code>devclass</code> is not specified, <code>FOPEN</code> defaults to a disk file located on the volume class <code>DISC</code> bound to the group where the file resides. The file is free to span all volumes in the volume class <code>DISC</code>.

When opening a magnetic tape that is shared for a second time, open the device with the device name option instead of device class option. This ensures that the system operator is not confused by a second tape request.

; DEN= density tape density option

Passes the tape density to be used while writing to a tape file. This option is applicable only when writing to a tape on a drive that supports more than one density. When

reading from a tape, the density of the tape overrides the density value specified.

To specify density when writing to the tape file, use the keyword ;DEN=.

Default: The highest density available on the device opened

; ENV= printenv printer environment option

Passes the name of a file that contains a printer environment. Valid only for specified printers. If opening an Hewlett-Packard 268x page printer file, an optional printing environment can be specified for the job. The printing environment is defined as all of the characteristics of the printed page that are not part of the data itself, including the page size, the margin width, the character set, the orientation (horizontal or vertical), and the name of the forms to use. If an environment file is not specified, the file system selects a default printer environment.

To specify a printer environment, assign the keyword ;ENV=, followed by the name of the environment file, to the device parameter in the form ;ENV=printenv. Any environment selected remains active until replaced by a new environment or a call FCLOSE to close the printer.

Default: No printer environment file specified

; VTERM reverse VT option

Indicates that the specified device name is allocated on a remote machine. Specify the remote location of a device with the <code>device</code> parameter as VTERM. Specify the remote environment in the same open request, using either the <code>formaldesig</code> parameter or the remote environment option (see <code>node#</code> above) of the <code>device</code> parameter. Reverse VT is almost the same as a terminal opened up through remote file access, except that no session is required on the remote machine.

Default: No reverse VT

#### formmsg character array (optional)

Passes a forms message that can be used for sending messages (for example, telling the system operator what type of paper to use in the line printer) The message is a string of ASCII characters terminated by a period. The maximum number of characters allowed is 49, including the terminating period; more than 49 characters are truncated.

Used for tape label information if bit (6:1) of the foption parameter is set. The tape label information is formatted as follows:

.[volid[,type[,exp[,seq]]]];

The period is required so that the tape label information is not mistaken for a forms message.

volid Volume identifier, consisting of <=6 printable characters.

In a multivolume set, specify only the first volid.

Label type, identified by three alphabetic characters:

ANS - ANSI standard labels (default)

IBM - IBM standard labels

Month/day/year of the file expiration date or the date

when the file information is no longer valid. The file can be overwritten after this date. If the default is 00/00/00, the file can be overwritten immediately. In a volume set, file expiration dates must be equal to or earlier than the date

on the previous file.

Use one of the following methods to specify the position of the file in relation to other files on the tape:

- A zero, which causes a search of all volumes until the file is found.
- An unsigned integer (1-9999), which specifies the position of the file relative to the current file on the tape.
- ADDF which causes the tape to be positioned to add a new file on the end of the volume (or last volume in a multivolume set).
- NEXT which positions the tape at the next file on the tape. If this is not the first FOPEN for the file and a rewind occurred on the last close, then the position remains at the beginning of the previous file.

Default: NEXT

(KSAM) Contains a description of the primary key and up to 15 alternate keys:

- If a new file is being created, this parameter must be specified.
- If this is an existing file, check flagword field to see if the default values are acceptable; if not acceptable, specify this field explicitly.

For KSAM XL and KSAM64 files, refer to the *Using KSAM XL* (32650-90168) for a complete description of this parameter.

For KSAM/3000 files, refer to the *KSAM/3000 Reference Manual* (30000-90079) for a complete description of this

Chapter 6 241

exp

type

seq

parameter.

userlabels 16-bit signed integer by value (optional)

Passes the number, in the range 0..254, of user-label records to be created for the file. Applicable to new disk files only.

J

Default: 0

(ASC) Not valid for asynchronous device files.

blockfactor 16-bit signed integer by value (optional)

Passes the number of logical records in one physical record (block). This value is used to calculate the physical record size for disk and magnetic tape files. The valid range for this option is 1..255. If a value greater than 255 is specified, FOPEN resets the value to 255. If a value less than 1 is specified, FOPEN resets the value to the default blockfactor setting.

For fixed-length records, blockfactor specifies the actual number of records in a block. For variable-length records, blockfactor is interpreted as a multiplier used to compute the block size (recsize\*blockfactor). For undefined-length records, blockfactor is always one logical record per block.

Default: For files opened BUF, the default is calculated by dividing the specified recsize into the physical record size (block size) configured for the device. For files opened NOBUF, the default is 1.

(ASC) Not valid for asynchronous device files.

numbuffer 16-bit signed integer by value (optional)

Passes the number of buffers, number of copies, and output priority indicated by setting the following bits:

#### Bits Value/Meaning

#### 11:5 Numbuffers

Indicates the number of buffers to allocate to the file. The valid range is dependent on file type:

- For standard files, the valid range is 1..31.
- For circular and RIO files, the valid range is 1..16.
- For message files, the valid range is 2..16 (if a 1 is specified, the file system sets this option to 2 and no error is returned).
- For KSAM/3000 files, the valid range is 1..20.
- Not used for KSAM XL and KSAM64 files.

This option is ignored for standard disk files, useful only for slow devices

(such as tapes) used in a buffered mode, and is not applicable for files representing interactive terminals.

This option must not specify a number of buffers whose combined size exceeds the physical capacity of the file.

Default: 00010 (decimal 2)

#### 4:7 Spooler copies

Indicates the number of copies of the file to be produced by the spooling facility. The valid range is 0...127. This option is applicable to spooled devices only. Specify this option for a file already opened (for example, \$STDLIST), this is the highest value supplied before the last FCLOSE takes effect. The copies do not appear continuously if the system operator intervenes or if a file of higher output priority is ready before the last copy is complete.

Default: 0000001 (decimal 1)

## 0:4 Output priority

Indicate the output priority to be attached to the file for spooled output. Applicable only to spooled devices. The valid range for this option is the binary equivalent of 1..13. The output priority must be a number between 1 (lowest priority) and 13 (highest priority), inclusive. If a value less than the current outfence set by the system operator is specified, file printing is deferred until the operator raises the output priority of the file or lowers the outfence. Specify this option for a file already opened (for example, \$STDLIST), the highest value supplied before the last FCLOSE takes effect.

Default: 1000 (decimal 8)

#### filesize 32-bit signed integer by value (optional)

Passes the maximum file capacity. For variable-length records, the capacity is expressed in blocks (block = recordsize\*blockfactor). For fixed-length and undefined-length records, the capacity is expressed in logical records:

- The maximum file size for ordinary, fixed length record files and KSAM64 files is 128GB (137,438,953,472 bytes)
- The maximum file size for ordinary, byte stream record files is 2GB (2,147,483,648 bytes)
- The maximum file size for other standard and KSAM XL files is 4,294,901,759 bytes (4 gigabytes less 64K bytes).
- The maximum file size for RIO, circular, and message files is dependent upon both the record size and number of extents defined for the file:
  - For circular and RIO files, a maximum file size of 500 megabytes is possible if recsize=256 bytes and numextent=32.
  - For message files, a maximum file size of 500 megabytes is possible if recsize=128 bytes and numextent=32.

Applicable only at file creation.

Default: 1023 records

(ASC) Not valid for asynchronous device files.

#### numextent

#### 16-bit signed integer by value (optional)

Passes a value in the range 1..32 that determines the number of extents for the file. If a value of 1 and an <code>initialloc</code> value of 1 is specified, the file is created as one contiguous extent of disk space. If a value >1 is specified, a variable number of extents (with varying extent sizes) is allocated on a need basis. Applicable only at file creation.

Default: >8 extents

(ASC) Not valid for asynchronous device files.

#### initialloc

#### 16-bit signed integer by value (optional)

Passes an integer value in the range 1..32 that determines the number of extents to be allocated to the file initially. Applicable only at file creation.

Default: 1

(ASC) Not valid for asynchronous device files.

#### filecode

#### 16-bit signed integer by value (optional)

Passes a value that can be used as a file code to identify the type of file. This code is recorded in the file label and is accessible through the FFILEINFO intrinsic. Applicable only at file creation (except when opening an old file that has a negative file code).

If the program is running in user mode, specify a file code in the range 0..32,767 to indicate the file type being created; programs running in user mode can access files with non-negative file codes. If the program is running in privileged mode, specify a file code in the range -32,768..32,767; programs running in privileged mode can access files with a file code in the range -32,768..32,767. If an old file with a negative file code is opened, the file code specified must match the file code in the file label.

Negative file codes are only allowed for file in MPE groups.

Default: 0

(ASC) Not valid for asynchronous device files.

Table 6-1. FOPEN/HPFOPEN Parameter Equivalents

FOPEN Parameter	HPFOPEN Itemnum,Item
filenum (functional return)	filenum (parameter)
formaldesig	2,formaldesig

**Table 6-1. FOPEN/HPFOPEN Parameter Equivalents** 

	<u>-</u>
FOPEN Parameter	HPFOPEN Itemnum,Item
Bits (14:2) Domain Bit (13:1) ASCII/binary Bits (10:3) File designator Bits (8:2) Record format Bit (7:1) Carriage-control Bit (6:1) Labeled tape Bit (5:1) Disallow file equation Bits (2:3) File type	3, domain 53, ASCII/binary 5, file designator 6, record format 7, carriage-control 8, labeled tape 9, disallow file equation 10, file type
aoption:  Bits (12:4) Access type Bit (11:1) Multirecord Bit (10:1) Dynamic locking Bits (8:2) Exclusive Bit (7:1) Inhibit buffering Bits (5:2) Multiaccess mode Bit (4:1) Nowait I/O Bit (3:1) File copy	11, access type 15, multirecord 12, dynamic locking 13, exclusive 46, inhibit buffering 14, multiaccess mode 16, nowait I/O 17, file copy
recsize	19, record size
device	20, device name 22, volume class 23, volume name 24, density 25, printer environment 26, remote environment 42, device class 48, reverse VT
formmsg	8, labeled tape label 28, spooled message 30, labeled tape type 31, labeled tape expiration 32, labeled tape sequence 54, KSAM parms
userlabels	33, user labels
blockfactor	40, block factor
numbuffers: Bits (11:5) Numbuffers Bits (4:7) Spooler copies Bits (0:4) Output priority	44, numbuffers 34, spooler copies 27, output priority
filesize	35, filesize

Table 6-1. FOPEN/HPFOPEN Parameter Equivalents

FOPEN Parameter	HPFOPEN Itemnum,Item
numextent	47, numextent
initialloc	36, initial allocation
filecode	37, filecode

# **Operation Notes**

A file can be referenced by its formal file designator. When executed, a unique file number is returned to the process. This file number can be used, rather than the formal file designator, in other calls to this file.

<b>NOTE</b> If a file is opened with read access only (bits 12:4 = 0000) a subseque		
	FOPEN to write and set eof to 0 (bits 12:4 = 0001) succeeds but only after the	
	system changes the call to write but not set eof to 0 (bits 12:4 =0010). This	
	protects the reader, who opened the file first, from having the eof set to 0.	

#### **Condition Codes**

CCE (2) Request granted. The file is open.

CCG (0) Not returned.

CCL (1) Request denied. For example, another process already has exclusive or semi-exclusive access for this file, the privilege level of this file is not user (3), or an initial allocation of disk space cannot be made due to lack of disk space. If the file is not opened successfully, the file number value returned

by FOPEN is 0. Call the FCHECK intrinsic for more details.

#### **Related Information**

Intrinsics HPFOPEN

Manuals Accessing Files Programmer's Guide, Using KSAM XL, and KSAM/3000

Reference Manual

#### **FPARSE**

NM and CM callable.

Parses and validates file designators. Only MPE syntax names can be parsed. Escaped or POSIX syntax names will return errors.

# **Syntax**

```
CA I16A U16A I32A FPARSE(formaldesig,result,item,vector);
```

#### **Parameters**

formaldesig character array (required)

Passes the file reference string to be parsed. Terminate the string with any nonalphanumeric character except a slash (/), period (.), or colon (:).

If an error occurs, the first element of the *vector* array returns the byte offset of the invalid item in *formaldesig*.

result 16-bit signed integer array (required)

Returns two elements; the first element is the error number, the second element is reserved and always returns 0.

A positive value indicates the syntax of the specified file reference is correct and what type of file reference is being made. A negative value indicates a syntax error in the file reference.

The possible error number values are:

Value	Meaning
0	Regular file designator
1	Backreference (* is the first character in formaldesig)
2	System file (\$ is the first character in formaldesig)

The default designator numbers for system files, as defined for FOPEN foption, are:

0 File name

1 \$STDLIST

2 \$NEWPASS

3 \$OLDPASS

4 \$STDIN

5 \$STDINX

6 \$NULL

items	16-bit unsigned integer array (optional)
	If NS 3000/XL is not installed on the system, FPARSE returns a -9 for file designators with an <code>envidname</code> after the file name. This error indicates that everything up to <code>envidname</code> was valid, but a parsed <code>vector</code> array is not returned.
NOTE	Up to three identifiers can be specified, separated by a period (.), in an <code>envidname</code> ; errors -113 through -115 can reference one of the three identifiers. The error pointer indicates the location.
-115	Identifier for envidname too long
-114	Expected envidname in string
-113	First character of envidname not alphabetic
-112	Account name identifier too long
-111	Account name expected in string
-110	First character of the account name not alphabetic
-109	Group name identifier too long
-108	Group name expected in string
-107	First character of group name not alphabetic
-106	Lockword identifier too long
-105	Lockword expected in string
-104	First character of lockword not alphabetic
-103	File name identifier too long
-102	File name expected in the string
-101	First character of the file name not alphabetic
-9	NS 3000/XL not present; envidname was specified
-8	Lockword not allowed in backreferenced (*) file
-7	Undefined system file
-6	Item list not terminated by 0
-5	Illegal value in item
-4	Item specified without specifying vector
-3	Illegal delimiter; misuse of ., /, or :
-2	Parameter bounds violation
-1	Invalid item values

248 Chapter 6

Passes an item code, one value per element, indicating what the

vector	32-bit signed integer array (optional)
	Returns vectors, one per element, for the requested <code>item</code> .
NOTE	A vector cannot be passed without a corresponding item value.
	Information is returned as follows:
Bits	Value/Meaning
16:16	Return the length of the string specified by the corresponding <code>items</code> parameter.
	If zero is returned, the requested item in formaldesig was not specified.
0:16	Return the offset, in bytes, from the base of the <code>formaldesig</code> parameter to the first element of the string segment specified by the corresponding <code>item</code> parameter.
	The last element returns the file designator length passed in $formaldesig$ (bits (16:16)) and the default type (bits (0:16)) if the $result$ parameter indicates a system file.
NOTE	It is not recommended that applications parse file names on their own.  Instead, use the FPARSE intrinsic to do so.

corresponding vector parameter points to:

# **Related Information**

Manual Accessing Files Programmer's Guide

## **FPOINT**

NM and CM callable.

Sets the logical record pointer for a disk file containing fixed-length or undefined-length records to any logical record. When the next FREAD or FWRITE file request is made, this record is read or written to.

(KSAM) Sets both the chronological and logical record pointers to the next record in chronological sequence (the order records were written to the file).

# **Syntax**

```
I16V I32V
FPOINT(filenum, lrecnum);
```

#### **Parameters**

filenum 16-bit signed integer by value (required)

Passes the file number of the file where the pointer is to be set.

1recnum 32-bit signed integer by value (required)

Passes the relative logical record (or block number for a NOBUF file) where the logical record pointer is to be positioned. The number of the first logical record is 0.

On disk files, the EOF indicator is the file limit.

If the filenum parameter refers to a byte stream file, the *lrecnum* parameter is interpreted as a byte offset to which the file pointer is set.

(KSAM) For fixed-length files, record numbering starts with 0 or 1, depending on how the file was created.

(KSAM/3000) For KSAM/3000 files with variable-length records, the number of the first logical record is 0.

# **Condition Codes**

CCE (2) Request granted.

CCG (0) Request denied. The logical record pointer position is unchanged. Positioning was requested at a point beyond the file limit.

CCL (1) Request denied. The logical record pointer position is unchanged because of one of the following:

- Lrecnum < 0
- Invalid filenum parameter
- I/O is pending on a nowait request

- Spooled file
- · Not a direct access disk file
- · File does not contain fixed-length or undefined-length records
- Not allowed with append access

(KSAM) The filenum parameter was invalid or lrecnum specified a record marked for deletion.

# **Operation Notes**

Not applicable to message files.

#### **Related Information**

Manuals Accessing Files Programmer's Guide, Using KSAM XL, and KSAM/3000 Reference Manual

#### **FREAD**

NM and CM callable.

Reads a logical record or portion of a record from a file to the stack.

## **Syntax**

#### **Functional Return**

transfercount 16-bit signed integer (assigned functional return)

Returns the length of the data transferred to buffer:

- If a negative value is passed in the <code>length</code> parameter, <code>transfercount</code> is a positive value indicating the number of bytes transferred.
- If a positive value is passed in the <code>length</code> parameter, <code>transfercount</code> is a positive value indicating the number of half words transferred.
- If nowait I/O is specified in FOPEN/HPFOPEN, a zero is returned. The record length is returned in the <code>length</code> parameter of the <code>IOWAIT</code> or <code>IODONTWAIT</code> intrinsic.

NOTE

If the file was opened with the nowait I/O option enabled, transfercount is zero. The IOWAIT intrinsic can be used to determine the length of the data transferred.

#### **Parameters**

filenum	16-bit signed integer by value (required)		
		number of the file to be read. If filenum references a FREAD fails with a CCL file code.	
buffer	user-defined	structure (required)	
	Returns the record that was read. This structure must be large enough to hold all of the information to be transferred.		
length	16-bit signed integer by value (required)		
	Passes the length of the data to be transferred to buffer:		
	Value	Meaning	
	<0	Length in bytes	
	=0	No transfer occurs	

### >0 Length in half words

If <code>length</code> is larger than the size of the logical record, and the multirecord <code>aoption</code> in <code>FOPEN/HPFOPEN</code> was not specified, transfer is limited to the length of the logical record. If the multirecord <code>aoption</code> in <code>FOPEN/HPFOPEN</code> is specified, transfer continues until either <code>length</code> is satisfied or end-of-data is encountered, and each transfer begins at the start of the next physical record (block). Any data remaining in the last physical record read is inaccessible. Data transfer for byte stream files continues until either <code>length</code> bytes are read or an <code>end-of-file</code> occurs.

# **Operation Notes**

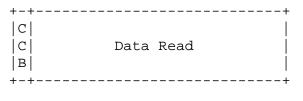
When the logical end-of-data is encountered, CCG (0) is returned to the process:

- On magnetic tape, the end-of-data is a physical indicator such as a tape mark. When the program reads a file that spans more than one volume of labeled magnetic tape, the program is suspended until an operator mounts the next tape. CCG (0) is not returned when end-of-tape is encountered.
- On disk, the end-of-data occurs when there is an attempt to read past the last logical record of the file. In this case, CCG (0) is returned, and no record is read.
- If the file is embedded in an input source containing commands, an end-of-data occurs when an EOD command is encountered. End-of-data is indicated by a hardware end-of-file, including EOF (on \$STDIN), any record beginning with a colon (:), or on \$STDINX, by EOD.
- On a standard input device for a job (not a session) JOB, EOJ, or DATA indicate end-of-data.

When reading from an empty message file and another process has opened that file for write access, the process waits. If the message file is empty and there are no writers, the process waits if there is an FCONTROL=45 in effect or if this is the first FREAD after the reader's FOPEN/HPFOPEN. Otherwise, CCG (0) is returned. If an FREAD is issued against a message file and an FCONTROL=46 is in effect, the writer's ID and the record type code are appended to the beginning of the record.

When an old file containing carriage-control characters supplied through the <code>controlcode</code> parameter of the <code>FWRITE</code> intrinsic is read, and you specified either the carriage-control <code>foption</code> parameter of the <code>FOPEN/HPFOPEN</code> intrinsic, or the <code>CCTL</code> parameter of the <code>FILE</code> command, the carriage-control byte is read as follows:

Figure 6-1. Carriage Control Byte



CCB = Carriage Control Byte

### **Condition Codes**

- CCE (2) Request granted. The information was read.
- CCG (0) Request denied. The logical end-of-data was encountered during reading. When reading a labeled magnetic tape file that spans more than one volume, CCG (0) is not returned when end-of-tape (EOT) is encountered. CCG (0) is returned at actual end-of-file, with a transmission log of 0 if there is an attempt to read past end-of-file.
- Request denied. The information was not read because a terminal read was terminated by a special character or timeout interval, as specified in the FCONTROL intrinsic, or a tape error was recovered and the FSETMODE option was enabled. Check the condition codes both in normal I/O and in nowait I/O.

### **Related Information**

Manual Accessing Files Programmer's Guide

### **FREADBACKWARD**

NM and CM callable.

Reads a logical record backward from the current record pointer. Data is presented as if read forward. Used for tape files only. Can recover tape errors when handling I/O management and data recovery routines.

# **Syntax**

#### **Functional Return**

transfercount 16-bit signed integer

Returns the length of the data transferred to buffer:

- If a negative value is passed in the *length* parameter, the *transfercount* is a positive value indicating the number of bytes transferred.
- If a positive value is passed in the <code>length</code> parameter, the <code>transfercount</code> is a positive value indicating the number of half words transferred.

#### NOTE

If the file is opened with the nowait I/O option enabled, transfercount is zero. The IOWAIT intrinsic can be used to determine the length of the data transferred.

### **Parameters**

filenum	16-bit signed integer by value (required)		
	Passes the	file number of the file to be read.	
buffer	user-defin	ed structure (required)	
		e specified record. This structure must be large enough to hold formation to be returned.	
length	16-bit sign	ed integer by value (required)	
	Returns the length of the data to be transferred to buffer:		
	Value	Meaning	
	<0	Length in bytes	
	=0	No transfer occurs	
	>0	Length in half words	

If <code>length</code> is larger than the size of the logical record, and the multirecord <code>aoption</code> in <code>FOPEN/HPFOPEN</code> was not specified, transfer is limited to the length of the logical record. If the multirecord <code>aoption</code> in <code>FOPEN/HPFOPEN</code> is specified, transfer continues until either <code>length</code> is satisfied or end-of-data is encountered, and each transfer begins at the start of the next physical record (block). Any data remaining in the last physical record read is inaccessible.

### **Operation Notes**

Three restrictions apply when using FREADBACKWARD:

- Used only with a magnetic tape drive with read-reverse capability.
- The magnetic tape drive must be located on an HP-IB system.
- The magnetic tape NOBUF must be accessed.

NOTE	Magnetic tape devices with read-reverse capability are not supported. A call
	to FREADBACKWARD results in an error (CCL (1)).

Not used for KSAM files.

### **Condition Codes**

- CCE (2) Request granted.
- CCG (0) Request denied. The logical beginning-of-data was encountered. When reading a labeled magnetic tape file that spans more than one volume, CCG (0) is not returned when beginning-of-tape (BOT) is encountered. CCG (0) is returned at actual beginning of file, with a transmission log of 0 if an attempt is made to read past beginning-of-file.
- CCL (1) Request denied. The information was not read because a tape error occurred, or a tape error was recovered and the FSETMODE option was enabled. Check the condition code in both normal I/O and nowait I/O.

#### **Related Information**

Manual Accessing Files Programmer's Guide

### **FREADBYKEY**

NM and CM callable.

Reads a logical record randomly from a KSAM file to the data stack.

NOTE

For KSAM files only.

# **Syntax**

#### **Functional Return**

16-bit signed integer by value (assigned functional return)

Returns the length of the information transferred. If tcount is positive, length is a word count; if negative it is a byte count.

#### **Parameters**

filenum 16-bit signed integer by value (required)

Passes the file number of the file to be read.

target logical array (required)

Contains the transferred record. It must be large enough to hold all the

information to be read.

tcount 16-bit signed integer by value (required)

Passes the number of words or bytes to be transferred. If tcount is positive, it is the length in words; if negative, it is the length in bytes.

If tcount is less than the size of the record to be transferred, only the first tcount words or bytes are transferred from the record. If the tcount is larger than the physical record size, only the physical record length is

transferred.

keyvalue character array (required)

Passes the value determining the record to be read. The first record found with an identical value in the key specified by <code>keylocation</code> is the record

read.

keylocation 16-bit signed integer by value (required)

Passes the relative byte location in the record of the key whose value

determines which record is to be read. The first byte is numbered as 1. If a value of zero is specified, the primary key is used.

# **Condition Codes**

CCE (2)	Request granted.
CCG (0)	Request denied. The logical end-of-data or beginning-of-data was encountered during the read.
CCL (1)	Request denied. An error occurred. Either an I/O error occurred or the key could not be located.

# **Related Information**

Manuals Using KSAM XL and KSAM/3000 Reference Manual

### **FREADC**

NM and CM callable.

FREADC returns records in physical sequence, not chronological sequence. For KSAM/XL files with the REUSE option, physical is not equal to chronological sequence and FREADC reads the file in physical sequence. Deleted records are not returned using the FREADC intrinsic, the FREADDIR intrinsic must be used if deleted records are required.

**NOTE** 

For KSAM files only.

# **Syntax**

### **Functional Return**

length 16-bit signed integer by value (assigned functional return)

Returns the length of the information transferred. If tcount is positive, it is a word count; if negative, it is a byte count.

#### **Parameters**

filenum	16-bit sign	ed integer	by valu	e (required)

Passes the file number of the file to be read in chronological sequence.

target logical array (required)

Returns the transferred record. It must be large enough to hold all the information to be read.

tcount 16-bit signed integer by value (required)

Passes the number of words or bytes to be transferred. If tcount is positive, it is the length in words; if negative, it is the length in bytes.

If tcount is less than the size of the record to be transferred, only the first tcount words are transferred from the record. If the tcount is larger than the physical record size, only the physical record length is transferred.

### **Condition Codes**

CCE (	(2)	) Re	guest	granted.
-------	-----	------	-------	----------

CCG (0) Request denied. The logical end-of-data or beginning-of-data was

encountered during the read.

CCL (1) Request denied. An error occurred.

Command Definitions (FLUSHLOG-GETUSERMODE) **FREADC** 

# **Related Information**

Manuals Using KSAM XL and KSAM/3000 Reference Manual

### **FREADDIR**

NM and CM callable.

Reads a specific logical record or portion of a record from a direct-access disk file to the data stack.

# **Syntax**

```
I16V UDS I16V I32V
FREADDIR(filenum,buffer,length,lrecnum);
```

#### **Parameters**

filenum 16-bit signed integer by value (required)

Passes the file number of the file to be read.

buffer user-defined structure (required)

Returns the record that was read. This structure should be large enough to

hold all of the information to be transferred.

length 16-bit signed integer by value (required)

Passes the number of half words or bytes to be transferred. If this value is positive, it signifies half words; if negative, bytes. Zero signifies that no transfer occurs. If <code>length</code> is less than the size of the logical record, only the first <code>length</code> half words or bytes are read from the record.

If <code>length</code> is larger than the size of the logical record and the multirecord <code>aoption</code> in <code>FOPEN/HPFOPEN</code> was not specified, the transfer is limited to the length of the logical record. If the multirecord <code>aoption</code> in <code>FOPEN/HPFOPEN</code> is specified, the remaining half words or bytes specified in <code>length</code> are read from the next records.

1recnum 32-bit signed integer by value (required)

The relative number, in the file, of the logical record or block number for the NOBUF files to be read. A value of zero indicates the first logical record.

(KSAM) Indicates the relative chronological record number where the the chronological pointer is positioned. Chronological record numbering for fixed-length records starts with 0 or 1, as specified when the file was built.

# **Operation Notes**

This intrinsic is different than the FREAD intrinsic. The FREAD intrinsic reads only the record already pointed to by the logical record pointer. Issue the FREADDIR intrinsic only for disk files composed of fixed-length or undefined-length records. If RIO access is used, FREADDIR inputs the specified logical record. If the record is inactive, the contents of the inactive record are transmitted and CCE (2) is returned; there is no indication of the block containing some inactive records. (FCHECK returns a nonzero error number to distinguish

active and inactive records.) If an RIO file is accessed using the non-RIO method (NOBUF), FREADDIR inputs the specified block.

After the FREADDIR intrinsic is executed, the logical record pointer is set to the beginning of the next logical record, or the first logical record of the next block for NOBUF files.

It is possible to skip portions of records inadvertently, if the multirecord <code>aoption</code> of <code>FOPEN/HPFOPEN</code> is set and the <code>length</code> parameter specified is greater than one logical record. For example, if all of record 11 and half of record 12 is read in a file, the logical record pointer is set to the beginning of record 13 after the <code>FREADDIR</code> intrinsic executes; the second half of record 12 is skipped.

Byte stream files are applicable with FREADDIR intrinsic. The *lrecnum* parameter specifies a byte offset in the byte stream file, which is equivalent to a logical record number, since the record size is one byte.

Not applicable to message files.

#### **Condition Codes**

CCE (2)	Request granted. The information was read.
CCG (0)	Request denied. End-of-file was encountered.
CCL (1)	Request denied. The information was not read; an error occurred.

#### **Related Information**

Manuals Accessing Files Programmer's Guide, Using KSAM XL, and KSAM/3000 Reference Manual

### **FREADLABEL**

NM and CM callable.

Reads a user-defined label from a disk or magnetic tape file.

### **Syntax**

```
I16V UDS I16V I16V
FREADLABEL(filenum,buffer,length,labelid);
```

#### **Parameters**

filenum 16-bit signo	ed integer by va	alue (required)
----------------------	------------------	-----------------

Passes the file number of the file whose label is to be read.

buffer user-defined structure (required)

Returns the label that was read. This structure must be large enough to

hold the number of half words specified by length.

length 16-bit signed integer by value (optional)

Passes the number of half words to be transferred from the label, <=128.

Default: 128 half words

labelid **16-bit signed integer by value (optional)** 

Passes the label number. For labeled tapes, labelid is ignored. The next

sequential label is read.

Default: Zero

# **Operation Notes**

When a disk file is opened, user labels can be read from, or written to, in any order, at any time, regardless of access capabilities to the rest of the file. A disk file can have <=254 128-half word user-defined labels.

A magnetic tape file (if labeled) must be labeled with an ANSI-standard or IBM-standard label. The operating system automatically skips over any unread user-defined labels when the first fread intrinsic call for files is issued. To read a user-defined label, you should call the freadlabel intrinsic immediately after an forenthipforen intrinsic has opened the file. The user-defined label must be 40 half words in length to conform to the length of the ANSI-standard or IBM-standard label.

#### **Condition Codes**

CCE (2) Request granted. The label was read.

CCG (0) Request denied. A label was referenced beyond the label written on the

file.

# Command Definitions (FLUSHLOG-GETUSERMODE) **FREADLABEL**

CCL (1) Request denied. The label was not read; an error occurred.

# **Related Information**

Manual Accessing Files Programmer's Guide

### **FREADSEEK**

NM and CM callable.

Moves a record from a disk file to a buffer in anticipation of a FREADDIR intrinsic call.

### **Syntax**

```
I16V I32V
FREADSEEK(filenum,lrecnum);
```

#### **Parameters**

filenum 16-bit signed integer by value (required)

Passes the file number of the file to be read.

1recnum 32-bit signed integer by value (required)

Passes the relative number of the logical record to be read. A value of zero

indicates the first logical record.

# **Operation Notes**

The FREADSEEK intrinsic enhances direct access of disk files. When a certain record is required, use FREADSEEK before a call to FREADDIR to transfer it to the stack. The FREADSEEK intrinsic directs the operating system to move the record from disk into a buffer in anticipation of the FREADDIR call, which moves the record directly to the stack.

Issue the FREADSEEK intrinsic call only for direct-access files where I/O buffering and fixed-length or undefined-length records are in effect.

FREADSEEK fails with a CCL condition code when filenum references a NOBUF file. Byte stream files are opened NOBUF, and not applicable to FREADSEEK intrinsic.

Not applicable to message files.

(KSAM) This intrinsic cannot be used for KSAM files. If called for a file created as a KSAM file, CCL (1) is returned.

#### **Condition Codes**

CCE (2) Request granted.

CCG (0) Request denied. A logical end-of-file indication was encountered.

CCL (1) Request denied. An error occurred.

#### **Related Information**

Manuals Accessing Files Programmer's Guide

#### **FREEDSEG**

NM and CM callable.

Releases an extra data segment assigned it by the GETDSEG intrinsic. Data segment management (DS) capability is required.

NOTE

Data segment management (DS) intrinsics are not recommended for use in the native mode programming environment. Use of DS intrinsics in NM will degrade your program's performance.

# **Syntax**

```
U16V U16V
FREEDSEG(index,id);
```

#### **Parameters**

index 16-bit unsigned integer by value (required)

Passes the index assigned to the data segment, obtained from a  ${\tt GETDSEG}$ 

intrinsic call.

id 16-bit unsigned integer by value (required)

Passes the identification assigned to the segment. Enter zero if none is

assigned.

# **Operation Notes**

If this is a private data segment or a shareable (nonprivate) segment not currently assigned to any other process in the job/session, the segment is deleted from the entire job/session. If it is a shareable segment that is currently assigned to another process, it is deleted from the calling process but continues to exist in the job/session.

If the process is running in privileged mode when the extra data segment is acquired, then the process must be in privileged mode when it invokes FREEDSEG.

### **Condition Codes**

CCE (2) 1	Request granted.	The data segment is o	deleted from the	job/session.

CCG (0) Request granted. The data segment is deleted from the calling process but continues to exist in the job/session; it is being shared by another process.

CCL (1) Request denied. Either the index is invalid, or index and id do not

specify the same shared data segment.

# **Related Information**

Manual Introduction to MPE XL for MPE V Programmers

# **FREELOCRIN**

NM and CM callable.

Frees all local resource identification numbers (RINs) from allocation to a job/session.

# **Syntax**

FREELOCRIN;

# **Operation Notes**

The FREELOCRIN intrinsic must be called before a second call to GETLOCRIN.

### **Condition Codes**

CCE (2) Request granted.

CCG (0) Request denied. No RINs are currently reserved for the job.

CCL (1) Request denied. A minimum of one RIN is currently locked by a process.

### **Related Information**

Manual Resource Management Programmer's Guide

### **FRELATE**

NM and CM callable.

Determines whether a file pair (on any device) is interactive, duplicative, or both interactive and duplicative.

# **Syntax**

### **Functional Return**

intordup	16-bit unsigned integer (assigned functional return)
	Returns values indicating whether the two files referenced are interactive and/or duplicative:
Bits	Value/Meaning
15:1	O Files specified by <code>infilenum</code> and <code>listfilenum</code> do not form an interactive pair.
	1 Files specified by infilenum and listfilenum form an interactive pair.
0:1	O Files specified by <code>infilenum</code> and <code>listfilenum</code> do not form an interactive pair.
	1 Files specified by <i>infilenum</i> and <i>listfilenum</i> form an duplicative pair.

#### **Parameters**

infilenum	16-bit signed integer by value (required)
	Passes the file number of the input file.
listfilenum	16-bit signed integer by value (required)
	Passes the file number of the list file.

# **Operation Notes**

A device file is interactive if it requires human intervention for all input operations; this is necessary to establish the person/machine dialog required to support a session.

A device file is duplicative if all input operations are echoed to a corresponding display without intervention by the operating system software.

The interactive/duplicative attributes of a file pair do not change between the time the files are opened and closed.

(KSAM) This intrinsic cannot be used for KSAM files. If called for a file created as a KSAM file, CCL (1) is returned.

# **Condition Codes**

CCE (2) Request granted.

CCG (0) Request denied. Infilenum and/or listfilenum corresponds to \$NULL (a

logical file that contains no data). No data can be read from this file, and all data written to it is discarded. Interactive or duplicative functions do

not apply.

CCL (1) Request denied. An error occurred.

## **Related Information**

Manual Accessing Files Programmer's Guide

### **FREMOVE**

NM and CM callable.

Marks the current record in a KSAM file for deletion.

**NOTE** 

For KSAM files only.

### **Syntax**

I16V
FREMOVE(filenum)

#### **Parameters**

filenum

16-bit signed integer by value (required)

Passes the file number of the file where the record is to be deleted.

### **Operation Notes**

Split stack calls are permitted.

Deleted records can be read with this intrinsic.

(KSAM/3000) When executed, the first word of the current record is set to 1's; the record is not physically deleted from the file. When the file is read by a KSAM read intrinsic, the deleted records are not read.

(KSAM/XL or KSAM64) When executed, the first bit in the record header is set to 1.

### **Condition Codes**

CCE (2) Request granted.

CCG (0) Request denied. The logical end-of-data was encountered.

CCL (1) Request denied. An error was encountered or the record does not contain the requested key value; the record is not deleted.

### **Related Information**

Manuals Using KSAM XL and KSAM/3000 Reference Manual

### **FRENAME**

NM and CM callable.

Renames an open disk file (and its lockword, if applicable). The file being renamed must be either:

- · A new file.
- An old file (permanent or temporary), opened for exclusive access with the *exclusive* option of the HPFOPEN/FOPEN intrinsics, and with security provisions allowing write access.

# **Syntax**

```
I16V CA
FRENAME(filenum, formaldesig);
```

#### **Parameters**

filenum 16-bit signed integer by value (required)

Passes the file number of the file to be renamed.

formaldesig character array (required)

Passes a formal file designator interpreted according to MPE-escaped semantics. The file name must be terminated by a nonalphanumeric character other than a period (.), a slash (/), a hyphen (-), and an underscore (\_).

The file referred to by <code>formaldesig</code> can be either an MPE file (i.e., one that uses MPE syntax) or it can follow HFS syntax. If <code>formaldesig</code> follows MPE syntax, the file name can include password, group, and account in the following format:

```
filename/lockword.group.account
```

To keep or add a lockword to the file, enter it in the ASCII string. If you do not specify a group, the file will remain in the same group it was assigned before you invoked FRENAME. If you are renaming a new or temporary file, specify any account that shares the same volume set as the file referred to by <code>formaldesig</code>.

If formaldesig follows HFS syntax, the file name must start with either a dot (.) or a slash (/).

If formaldesig is an escaped pathname:

- you cannot reference remote files
- it cannot express a name equivalent to filename:envid
- you cannot use the device parameter (device=node#) to specify the

#### remote location of a device

If formaldesig is the name of a user-defined file, it can begin with an asterisk (\*). If formaldesig is the name of a system-defined file, it can begin with a dollar sign (\$). When creating a KSAM file, formaldesig must be a unique file name, that is, one not currently existing in the permanent file directory.

The formal file designator can contain command interpreter variables and expressions that are evaluated before formaldesig is parsed and validated.

The file referred to by formaldesig may reside either in an MPE group or in an HFS directory.

If renaming a file, a process must have the following:

TD	Traverse directory entry to access to all directories
	specified in formaldesig. If formaldesig is specified as
	file.group.account, the directories are the root
	directory, the account, and the MPE group. If there is no
	TD access, FRENAME fails and a call to FCHECK with
	filenum set to 0 will return a system error code (398) in
	the fserrorcode parameter.
CD	Create directory entry to access to the new parent

directory.

Delete directory entry to access to the old parent directory. DD

SF Save files capability.

The file referred to by formaldesig may reside either in an MPE group or in an HFS directory.

If a file is referenced by filenum, you can rename it within the hierarchical directory as long as the process invoking FRENAME has sufficient access and the restrictions are satisfied. FRENAME intrinsic fully qualifies the file owner name. Only file owners and users with appropriate privilege can manipulate a file's lockword.

The home volume set of formaldesig must be the same as the file being renamed. Volume sets cannot be spanned when renaming files.

# **Operation Notes**

The following restrictions apply tofrename:

- Directories cannot be renamed.
- Lockwords cannot be assigned to hierarchical directories.
- Files cannot be renamed across volume sets.
- Files with KSAM/3000, RIO, and CIR file types may only be assigned names in the MPE name space.

#### Command Definitions (FLUSHLOG-GETUSERMODE)

#### FRENAME

If a file without an ACD is renamed from an MPE group to a directory (although not within the same account), an ACD is automatically assigned to the file.

All errors will set the condition codes to CCL.

(KSAM) Although FRENAME will work on CM KSAM files, it renders them unuseable until they are reassigned their original names. To rename a CM KSAM file, use the KSAMUTIL RENAME command.

### **Condition Codes**

CCE (2) Request granted.

CCG (0) Not returned.

CCL (1) Request denied. An error occurred.

### **Related Information**

Manual Accessing Files Programmer's Guide

### **FSETMODE**

NM and CM callable.

Controls the following access modes of files or devices:

- Issuing carriage return and line feed to terminal after a terminal read.
- · Reporting tape automatic error recovery.
- Guaranteeing chronological order of user program write requests.
- Blocking program execution until physical completion of write requests.

**NOTE** 

FSETMODE is ignored for message files

### **Syntax**

I16V U16V
FSETMODE(filenum, modeflags);

#### **Parameters**

filenum	16-bit signed integer by value (	(required)
---------	----------------------------------	------------

Passes the file number of the file whose access modes are to be set.

modeflags 16-bit unsigned integer by value (required)

Passes the access mode option:

### Bits Value/Meaning

15:1 Controls chronological order of user program writes. This mode controls

write requests to the file from all writers on the system.

O Do not change the write queue where this file is being

accessed

1 Access this file through the serial write queue

(ASC) Not used for asynchronous serial devices.

(KSAM) Set this bit to zero.

**NOTE** A file placed on the serial write queue remains until the file is purged.

### Bits Value/Meaning

14:1 Controls blocking of program execution until completion of physical write operations. This mode controls writes to *filenum* only from the calling process.

Return control to the program from a write request without waiting for completion of the physical write operation

Force the program to wait until the physical write operation is completed (the record is posted)

(ASC) Not used for asynchronous serial devices.

(KSAM) Bit (14:1) only is returned. The possible values are:

1 Activate output verification:

All output to the file is verified as physically complete before an FWRITE, FUPDATE, or FREMOVE intrinsic returns control to the user. When a logical record is written, a CCE (2) condition is returned.

0 Deactivate output verification:

Output is not verified.

13:1 Controls issuing line feed to a terminal after each terminal read.

Issue a line feed at the completion of each read from a terminal.

Inhibit issuance of a line feed at the completion of each read from a terminal.

(KSAM) Set this bit to zero.

12:1 Reporting tape device automatic error recovery.

O Do not report automatic error recovery on a tape device.

1 Report tape device automatic error recovery by returning CCL (1) to FREAD and FWRITE.

This does not work on MPE/XL with SCSI DDS tape drives.

(ASC) Not used for asynchronous serial devices.

(KSAM) Set this bit to zero.

0:12 Reserved for the operating system

### **Operation Notes**

There are two ways to service a program's write request to a file:

- In an order that maximizes overall system throughput, using the normal write queue.
- In the order that the program requested the writes, using the serial write queue. Write requests placed on the serial write queue are guaranteed to be completed in chronological order.

FSETMODE intrinsic fails with a CCL condition:

- If filenum references a byte stream file.
- If FCHECK intrinsic is called to obtain the error code associated with a CCL condition code.

# **Condition Codes**

CCE (2) Request granted.

CCG (0) Not returned.

CCL (1) Request denied. An error occurred.

# **Related Information**

Manual Accessing Files Programmer's Guide

### **FSPACE**

NM and CM callable.

Moves a record pointer forward or backward on a magnetic tape or disk file, spaces physical records on magnetic tape files and logical records on disk files.

# **Syntax**

```
I16V I16V
FSPACE(filenum, displacement);
```

#### **Parameters**

filenum 16-bit signed integer by value (required)

Passes the file number of the file on which spacing is to be done.

displacement 16-bit signed integer by value (required)

Passes the number of logical records for buffered disk files, or blocks for NOBUF files and all tape files, to be spaced over, relative to the current position of the logical record pointer.

A positive value signifies forward spacing, a negative value signifies backward spacing. The maximum positive value is 32,767, the maximum negative value is -32,768.

If RIO access is used, <code>displacement</code> includes both active and inactive records. Attempts to backspace beyond the beginning of the file are ignored by the system. The logical record pointer points to record 0 (the first record), and no error codes are returned.

# **Operation Notes**

The FSPACE intrinsic cannot be used with variable-length record files, message files, or with spooled files on disk. An attempt to use this intrinsic on such files results in CCL (1), and the logical record pointer is left at its current position.

FSPACE intrinsic fails with a CCL condition:

- If filenum references a byte stream file.
- If FCHECK intrinsic is called to obtain the error code associated with a CCL condition code.

(KSAM) The logical record pointer is repositioned in key sequence. The spacing is based on the primary key unless an alternate key has been specified in a prior call to  ${\tt FFINDN}$ ,  ${\tt FFINDBYKEY}$ , or  ${\tt FREADBYKEY}$ .

#### **Condition Codes**

CCE (2) Request granted.

- CCG (0) Request denied. An end-of-file indicator was encountered during spacing. For disk files, this is the file limit, and the logical record pointer is not changed. For magnetic tape files, this is the end-of-file mark, and the logical record pointer points to the (logical) end-of-file. The magnetic tape is positioned to one record past the file mark on the tape. For labeled tape, the logical record pointer is at the file mark.
- CCL (1) Request denied. An error occurred; for example, the file resides on a device that prohibits spacing. Not allowed with append access.

### **Related Information**

Manuals Accessing Files Programmer's Guide, Using KSAM XL, and KSAM/3000 Reference Manual

# **FUNLOCK**

NM and CM callable.

Dynamically unlocks a file's global resource identification number (RIN) that was locked with the FLOCK intrinsic.

# **Syntax**

```
I16V
FUNLOCK(filenum);
```

#### **Parameters**

filenum 16-bit signed integer by value (required)

Passes the file number of the file whose global RIN is to be unlocked.

### **Condition Codes**

CCE (2) Request granted.

CCG (0) Request denied. The calling process did not lock the file.

CCL (1) Request denied. The file was not opened with the dynamic locking

aoption of the FOPEN/HPFOPEN intrinsic, or the filenum parameter is

invalid.

### **Related Information**

Manual Resource Management Programmer's Guide

### **FUPDATE**

NM and CM callable.

Updates (writes) a logical record in a disk file.

### **Syntax**

```
I16V UDS I16V
FUPDATE(filenum,buffer,length);
```

### **Parameters**

filenum 16-bit signed integer by value (required)

Passes the file number of the file to be updated.

buffer user-defined structure (required)

Passes the record to be written in the update.

length 16-bit signed integer by value (required)

Passes the number of half words or bytes to be written to the file. A positive value is in half words; a negative value is in bytes.

For files opened BUF:

- If length <= record size, the length is transferred in half words or bytes and remaining portions of the record are padded with fill characters.
- If length = 0, no transfer occurs, and the record address is overwritten with default fill characters (blanks for ASCII files and null characters for binary files).
- If *length* > record size, CCL (1) is returned and no transfer occurs.

For files opened NOBUF:

- If *length* <= block size, the length is transferred in half words or bytes and remaining portions of the record are padded with fill characters.
- If length > block size, CCL (1) is returned and no transfer occurs.

### **Condition Codes**

CCE (2) Request granted.

CCG (0) Request denied. An end-of-file condition was encountered during updating.

CCL (1) Request denied. An error occurred; the file is not residing on disk, or length exceeds the size of the block when multirecord mode is not in effect.

# **Operation Notes**

This intrinsic affects the logical record (or block for NOBUF files) of the file last referenced by any intrinsic call, except an FPOINT call, which affects the record prior to the last record referenced. FUPDATE moves the specified information from the stack into this record. The file containing this record must be opened with the update <code>aoption</code> specified in the FOPEN/HPFOPEN call and the file cannot have variable-length records. If RIO access is used, the modified record is set to the ACTIVE state.

FUPDATE intrinsic fails with a CCL condition:

- If filenum references a byte stream file.
- If FCHECK intrinsic is called to obtain the error code associated with a CCL condition code.

The FUPDATE intrinsic is not applicable to message files.

### **Related Information**

Manual Accessing Files Programmer's Guide

### **FWRITE**

NM and CM callable.

Writes a logical or physical record or portion of a record from the stack to a file on any device.

# **Syntax**

```
I16V UDS I16V U16V
FWRITE(filenum,buffer,length,controlcode);
```

#### **Parameters**

filenum 16-bit signed integer by value (required)

Passes the file number of the file to be written on.

buffer user-defined structure (required)

Passes the record to be written.

length 16-bit signed integer by value (required)

Passes the number of half words or bytes to be written to the record. If this value is positive, it signifies half words; if negative, bytes. Zero indicates that no transfer occurs.

If <code>length</code> is less than the <code>recsize</code> parameter associated with the record, only the first <code>length</code> (half words or bytes) is written.

If length is larger than the logical record size and NOBUF (aoption in FOPEN/HPFOPEN) is not specified, the FWRITE request is refused and CCL (1) is returned. If NOBUF is specified, length cannot exceed the physical record size unless the multirecord aoption is specified also.

If the multirecord <code>aoption</code> in <code>FOPEN/HPFOPEN</code> is specified, the excess half words or bytes are written to succeeding physical records and carriage-control is specified, the actual data transferred is limited to <code>recsize</code> minus one byte.

(ASC) For asynchronous devices, the physical data transfer is byte-by-byte. If half words are specified, an even number of bytes is output.

controlcode 16-bit unsigned integer by value (required)

Passes a carriage-control code, effective if the file is transferred to a line printer or terminal (including a spooled file whose destination is a line printer or a terminal). This parameter is effective only for files opened with carriage-control specified.

The options are:

Bits Value/Meaning

#### **FWRITE**

1

O Print the full record transferred, using single spacing. This results in a maximum of 132 characters per printed line.

Use the first character of the data written to satisfy space control and suppress this character on the printed output. This results in a maximum of 132 characters of data per printed line.

Use any octal code from Table 6-2. on page 284 to determine space control and print the full record transferred. This results in a maximum of 132 characters per printed line.

If the *controlcode* parameter is not 0 or 1, and *length* is 0, only the space control is executed and no data is transferred.

Determine whether the carriage-control directive takes effect before printing (prespace movement) or after printing (postspace movement), with the FCONTROL intrinsic.

For spooled files, use FWRITE instead of FCONTROL to set the prespace/postspace control and the auto/no auto page eject control; use control codes %100 through %103 and %400 through %403 for this. If one of the above controls is specified with <code>length=0</code>, no physical I/O occurs.

When a file is opened with CCTL, use the carriage-control codes in one of the following ways:

- As the value of the controlcode parameter.
- When controlcode=1, as the first byte of the buffer array.

The default carriage-control code is postspacing with automatic page eject. This applies to all Hewlett-Packard subsystems except FORTRAN 77/XL and COBOLII/XL (these have prespacing with automatic page eject).

NOTE	Channel assignments shown in Table 6-2. are the Hewlett-Packard standard
	defaults.

(KSAM) This parameter must be specified to satisfy internal requirements, but it is ignored.

**Table 6-2. Carriage Control Directives** 

Octal Code (ASCII)	Description of Carriage Action	
%2 - %52 (" ")	Single space (with or without automatic page eject)	
%53 ("+")	No space (next printing at column 1), cannot be used more than once on the Hewlett-Packard 2608A/S without losing data	
%54 (" ")	Single space (with or without automatic page eject)	
%55 ("-")	Triple space (with or without automatic page eject)	

**Table 6-2. Carriage Control Directives** 

Octal Code (ASCII)	Description of Carriage Action		
%56 - %57 (" ")	Single space (with or without automatic page eject)		
%60 ("0")	Double space (with or without automatic page eject)		
%61 ("1")	Conditional page eject (form feed) performed by the software; if the printer is not at top-of-form, a page eject is performed. Ignored if:		
	Postspace mode The current request has a transfer count of 0 and the previous request was FOPEN, HPFOPEN, FCLOSE, or FWRITE specifying a carriage-control directive of %61.		
	Prespace mode The previous request has a transfer count of 0, and the current request and previous request are any combination of FOPEN, HPFOPEN, FCLOSE, or FWRITE specifying a carriage-control directive of %61.		
%62	Skip to one line before top of form (valid for Hewlett-Packard 2608S and 2563A printers only)		
%63	A conditional page eject form feed is performed by the printer; not at top-of-form, a page eject is performed (valid for Hewlett-Packard 2608S and 2563A printers only)		
%62 - %77 (" ")	Single space (with or without automatic page eject; for terminals and serial printers)		
%104 - %177 (" ")	Single space (with or without automatic page eject; for terminals and serial printers)		
% <b>2</b> nn	Space nn lines (no automatic page eject); nn is any octal number from 0 through 77		
%300 - %313	Select VFC Channel 1 - 12 (Hewlett-Packard 2613, 2617, 2618, 2619)		
%300 - %317	Select VFC Channel 1 - 16 (Hewlett-Packard 2608A/S)		
%300	Skip to top of form (page eject)		
%301	Skip to bottom of form		
%302	Single spacing with automatic page eject		
%303	Skip to next odd line with automatic page eject		
%304	Skip to next third line with automatic page eject		
%305	Skip to next 1/2 page		
%306	Skip to next 1/4 page		
%307	Skip to next 1/6 page		

**Table 6-2. Carriage Control Directives** 

Octal Code (ASCII)	Description of Carriage Action		
%310	Skip to bottom of form		
%311	User option (Hewlett-Packard 2613/17/18/19), skip to one line before bottom of form (Hewlett-Packard 2608A/S)		
%312	User option (Hewlett-Packard 2613/17/18/19), skip to one line before top of form (Hewlett-Packard 2608A/S)		
%313	User option (Hewlett-Packard 2613/17/18/19), skip to top of form (Hewlett-Packard 2608A)		
%314	Skip to next seventh line with automatic page eject		
%315	Skip to next sixth line with automatic page eject		
%316	Skip to next fifth line with automatic page eject		
%317	Skip to next fourth line with automatic page eject		
%310 - %317	(Hewlett-Packard 2607)		
%314 - %317	(Hewlett-Packard 2613/17/18/19)		
%320	No space, no return (next printing physically follows this)		
%321-%377 (" ")	Single space (with or without automatic page eject)		
%400 or %100	Set postspace movement option (prints first, then spaces). If previous option was prespace movement, the driver outputs a line with a skip to VFC Channel 3 (automatic page eject in effect) or a one line advance (equivalent to an octal code of %201 without automatic page eject) to clear the buffer		
%401 or %101	Set prespace movement option (spaces first, then prints)		
%402 or %102	Set single-space option, with automatic page eject (60 lines per page)		
%403 or %103	Set single-space option, without automatic page eject (66 lines per page)		

### **NOTE**

If octal codes %55 and %60 are selected with automatic page eject in effect (by default or following an octal code of %102 or %402), the resulting skip is to a location absolute to the page. A code of %60 is replaced by %303, and a code of %55 is replaced by %304. Therefore, the resulting skip can be less than two or three lines, respectively.

If automatic page eject is not in effect, a true double or triple space results,

but the perforation between pages is not automatically skipped. For the Hewlett-Packard 2608S and 2563A, if auto-eject and feature mode are in effect, a code of %60 is replaced by two codes of %302, and a code of %55 is replaced by three codes of %302. The resulting skip is double or triple space with auto-eject, respectively.

Figure 6-2. Carriage-Control Data

FOPEN	FWRITE Controlcode				
or :FILE	= 0	= 1	= Greater than 1		
Carriage Control Foption or CCTL	Byte recsize 1 133 0 record = 132  Data output contains 132 characters; the prefix byte is added and contains 0.	recsize 132  record = 132  Data output contains 132 characters; the control character in the first byte is not printed if output is to a list device.	Byte recsize  1 133  con record = 132  Data output contains 132 characters; the prefix character added is a carriage control character specified by the FWRITE control character.		
Carriage Control Foption not specified or NOCCTL	record = 132  Data output contains 132 characters.	record = 132  Data output contains 132 characters.	record = 132  Data output contains 132 characters.		
	Effect on Data Output				

# **Operation Notes**

If information is written to a fixed-length record and the NOBUF aoption in FOPEN/HPFOPEN is not specified, any unused portion of the record is padded with binary zeros or ASCII blanks.

When the FWRITE intrinsic is executed, the logical record pointer is set to the record immediately following the record just written, or to the first logical record in the next block for NOBUF files. If RIO access is used, the modified record is set to the ACTIVE state.

When an FWRITE call writes a record beyond the current logical end-of-file indicator, this

indicator is advanced. However, this is noted in the file label only when the file is closed or when an extent is allocated. If the physical bounds of the file are reached, CCG (0) is returned.

If a magnetic tape is unlabeled (as specified in the FOPEN/HPFOPEN intrinsic, or in the FILE command) and the program attempts to write over or beyond the physical or simulated end-of-tape (EOT) marker, the FWRITE intrinsic returns CCL (1). The actual data is written to the tape, and a call to FCHECK reveals an end-of-tape file error. After the EOT marker is crossed, all writes to the tape transfer the data successfully but return CCL (1) until the tape crosses the EOT marker again in the reverse direction (rewind or backspace).

If a magnetic tape is labeled (as specified in the FOPEN/HPFOPEN intrinsic, or in the FILE command), CCL (1) is not returned when the tape passes the EOT marker. Attempts to write to the tape after an EOT marker cause end-of-volume (EOV) markers to be written. A message is printed on the system console requesting another volume (reel of tape) be mounted.

For message files and circular files, this intrinsic logically appends the record to the end of the file. If a circular file is full, the first block is deleted, the remaining blocks are logically shifted to the file's head, and the new record is appended to the end of the file. If a message file is full and there are no readers, the process waits if there is an FCONTROL=45 in effect or if this is the first FWRITE after an FOPEN/HPFOPEN call. Otherwise, CCG (0) is returned.

Control codes are ignored for byte stream files. Byte stream files can not be opened with carriage control.

### **Condition Codes**

- CCE (2) Request granted.
- CCG (0) Request denied. The physical bounds of the file prevented further writing.
- CCL (1) Request denied. An error occurred; <code>length</code> exceeded the size of the record in nonmultirecord mode, the <code>FSETMODE</code> option was enabled to signify recovered tape errors, or the end-of-tape marker was sensed. If the file is being written to a multivolume labeled magnetic tape set, CCL (1) is not returned when the end-of-tape marker is sensed. Instead, end-of-volume labels are written, and a request is issued to mount the next volume.

#### **Related Information**

Manual Accessing Files Programmer's Guide

## **FWRITEDIR**

NM and CM callable.

Writes a specific logical record from the stack to a disk file.

## **Syntax**

```
I16V UDS I16V I32V
FWRITEDIR(filenum, buffer, length, lrecnum);
```

## **Parameters**

## filenum 16-bit signed integer by value (required)

Passes the file number of the file to be written to.

#### buffer user-defined structure (required)

Passes the record to be written. This structure should be large enough to hold all of the information to be transferred.

## length 16-bit signed integer by value (required)

Passes the number of half words or bytes to be written to the file. A positive value is in half words; a negative value is in bytes.

For files opened BUF:

- If length <= record size, the length is transferred in half words or bytes and remaining portions of the record is padded with fill characters.
- If length = 0, no transfer occurs and the record address is overwritten with default fill characters (blanks for ASCII files; null characters for binary files).
- If *length* > record size, CCL (1) is returned and no transfer occurs.

For files opened NOBUF and nonmultirecord:

 Length is transferred in half words or bytes up to the file limit (ignores all block boundaries) and remaining portions of the last block written to is padded with fill characters.

## 1recnum 32-bit signed integer by value (required)

Passes the relative number of the logical record, or block number for NOBUF files, to be written. Zero indicates the first record.

## **Operation Notes**

This intrinsic differs from the FWRITE intrinsic, the FWRITE intrinsic writes only the record pointed to by the logical record pointer. Use the FWRITEDIR intrinsic only for disk files

composed of fixed-length or undefined-length records.

When information is written to a fixed-length record and NOBUF is not specified in the FOPEN/HPFOPEN call that opens the file, any unused portion of the record is padded with binary zeros or ASCII blanks.

When the FWRITEDIR intrinsic is executed, the logical record pointer is set to the record immediately following the record just written, or the first logical record of the next block for NOBUF files.

If RIO access is used, the modified record is set to the ACTIVE state.

When an FWRITEDIR call writes a record beyond the current logical end-of-file indicator, the indicator is advanced. This can result in the creation of dummy records to pad the records between the previous end-of-file and the newly written record. When the new record is in the same extent, these dummy records are filled with binary zeros or with ASCII blanks.

When the physical bounds of the file prevent further writing because all allowable extents are filled, the end-of-file condition (CCG (0)) is returned to the program.

Not applicable to message files.

(KSAM) This intrinsic cannot be used for KSAM files. If called for a file created as a KSAM file, CCL (1) is returned.

## **Condition Codes**

CCE (2) Request granted.

CCG (0) Request denied. The physical end-of-file was encountered.

CCL (1) Request denied. An error occurred.

## **Related Information**

Manuals Accessing Files Programmer's Guide

## **FWRITELABEL**

NM and CM callable.

Writes a user-defined label onto a disk file or magnetic tape file that is labeled with an ANSI-standard or IBM-standard label. It also overwrites old user labels.

## **Syntax**

```
I16V UDS I16V I16V
FWRITELABEL(filenum,buffer,length,labelid);
```

#### **Parameters**

filenum	16-bit signed integer by value (required)
---------	---

Passes the file number of the file to be labeled.

buffer user-defined structure (required)

Passes the label to be written. If the file is a labeled magnetic tape file, this

label must be 40 half words in length.

length 16-bit signed integer by value (optional)

Passes the number of half words or bytes passed by buffer. A positive

value is in half words; a negative value is in bytes.

labelid **16-bit signed integer by value (optional)** 

Passes the number of the label to be written. The first label is zero. This parameter is ignored for labeled tapes. The next sequential tape label is

written. The default is zero.

## **Operation Notes**

Once a disk file is opened, it is possible to read from or write to user-defined labels regardless of the access to the rest of the file. If the file is on labeled magnetic tape, the user-defined label must be 40 half words in length to conform to the length of the ANSI-standard or IBM-standard label.

#### **Condition Codes**

CCE (2)	Request grant	ed.
---------	---------------	-----

CCG (0) Request denied. The calling process attempted to write a label beyond the

limit specified in the FOPEN/HPFOPEN intrinsic when the file was created.

CCL (1) Request denied. An error occurred.

## **Related Information**

Manuals Accessing Files Programmer's Guide, Using KSAM XL, and KSAM/3000

# Command Definitions (FLUSHLOG-GETUSERMODE) **FWRITELABEL**

Reference Manual

## **GENMESSAGE**

NM and CM callable (differences noted below).

Default: 72 bytes

buffer size of 72 bytes.)

Provides access to messages in catalogs that were formatted with the MAKECAT utility.

## **Syntax**

## **Functional Return**

msglength 16-bit signed integer (assigned functional return)

Returns the length of the message (in bytes).

16-bit signed integer by value (required)

#### **Parameters**

filenum

	Passes the file number that specifies the message catalog.
setnum	Positive 16-bit signed integer by value (required)
	Passes the message set number within the catalog (>0,<63).
msgnum	Positive 16-bit signed integer by value (required)
	Passes the message number within the message set (>0,<32767).
buffer	character array (optional)
	Returns the assembled message.
buffersize	16-bit signed integer by value (optional)
	Returns the length of <i>buffer</i> . If <i>buffer</i> is specified, the length is in bytes. If <i>buffer</i> is not specified, returns the length (in bytes) of the records to be written to the destination file.

Chapter 6 293

(For a single-line message, the combined length of the message number, a blank space separator, and message text must not exceed the default

## parmask 16-bit signed integer by value (optional)

Passes a mask indicating parameter types for param1 through param5. The bit settings are:

## Bits Value/Meaning

13:3, 10:3, 7:3,

4:3, 1:3 param5-4-3-2-1 type:

000

String, terminated by an ASCII null (0)

001

16-bit signed integer

010

32-bit signed integer by reference

011

**Ignored** 

0:1 value:

1

Ignore rest of word and parameters param1 through

param5

0

Rest of word, in 3-bit groupings, specifies parameter types

for param1 through param5

Default: param1 through param5 are ignored.

#### param1 through param5 type varies (optional)

(NM) Passes the parameter to be inserted into the message. If <code>parmask</code> is 000 (string), pass the 32-bit address of the array containing the string. If <code>parmask</code> is 001 (16-bit signed integer), pass a signed 16-bit integer (a value from -32,768 through 32,767). If <code>parmask</code> is 010 (32-bit signed integer by reference), pass the 16-bit address of the word identifier that returns the value.

(CM) Passes the parameter to be inserted into the message. If parmask is 000 (string), pass the 16-bit address of the array containing the string. If parmask is 001 (16-bit signed integer), pass a signed 16-bit integer (a value from -32,768 through 32,767). If parmask is 010 (16-bit signed integer by reference), pass the 16-bit address of the word identifier that returns the value.

## msgdestination 16-bit signed integer by value (optional)

Returns the file number of the message's destination file (0 or -1=\$STDLIST, >2=file number of the destination file).

	Default: \$STDLIST if you do not specify buffer, no file if you do specify buffer.
errornum	16-bit signed integer by reference (optional)
	Returns one of the following values, indicating the success or failure of the intrinsic call.
Value	Meaning
0	Successful
1	FREADLABEL call on catalog file failed
2	FREAD call on catalog file failed
3	Specified setnum not found in catalog
4	Specified msgnum not found in catalog
6	$\begin{tabular}{ll} \textbf{Message overflowed buffer (if $\textit{msgdestination specified}$, message routed correctly) \\ \end{tabular}$
7	Write to destination file failed
8	Catalog file opened with improper access options
11	filenum was not specified
12	setnum was not specified
13	msgnum was not specified
14	setnum < 0 was specified
15	setnum > 62 was specified
16	msgnum <= 0 was specified
17	buffersize <= 0 was specified
18	msgdestination <= -2 was specified
19	Reference parameter out of bounds

## **Operation Notes**

The calling program opens a message catalog, allowing the insertion parameters supplied by GENMESSAGE. Depending on how the <code>msgdestination</code> and <code>buffer</code> parameters are defined, GENMESSAGE then routes the message to its destination. To route the message to a file, specify <code>msgdestination</code>. To return the message to a calling program, specify <code>buffer</code>. To do both, specify both <code>msgdestination</code> and <code>buffer</code>.

Open the catalog file as a permanent ASCII file with the NOBUF and MULTI access options enabled.

## **Condition Codes**

CCE (2)	Request granted.
CCL (1)	Request denied. File system error.

## Command Definitions (FLUSHLOG-GETUSERMODE) **GENMESSAGE**

CCG (0) Request denied. Missing required parameter, invalid parameter, or invalid file number of catalog or destination file.

## **Related Information**

Manual Message Catalogs Programmer's Guide

## **GETDSEG**

NM and CM callable.

Creates or acquires an extra data segment for use by the process. Data segment management (DS) capability is required.

NOTE

Data segment management (DS) intrinsics are not recommended for use in native mode programming environment. Use of DS intrinsics in NM degrades your program's performance.

## **Syntax**

```
U16 I16 U16V
GETDSEG(index,length,id);
```

#### **Parameters**

## index 16-bit unsigned integer by reference (required)

Returns the index of the extra data segment assigned by the operating system. When GETDSEG is called in user mode, <code>index</code> is a logical index of the assigned data segment; if an error is found, <code>index</code> is set to %2000-%2004. When GETDSEG is called in privileged mode, <code>index</code> is the actual data segment table (DST) entry number assigned for the data segment.

#### length **16-bit signed integer by reference (required)**

Passes the user-specified maximum size, in half words, of the newly created data segment. If the data segment already exists, <code>length</code> returns the maximum size, in half words, of the data segment.

#### id 16-bit unsigned integer by value (required)

Passes the identity that declares the extra data segment shareable between other processes in the job/session, or private to the calling process. For a shareable extra data segment, specify id as a nonzero value. If an extra data segment with the same identification already exists, it is made available to the calling process; otherwise, a new extra data segment, shareable within the job/session, is created with id. For a private extra data segment, specify an id of zero.

## **Operation Notes**

The number of extra data segments that can be requested, and the maximum size allowed these segments, is limited by parameters specified when the system is configured. When an extra data segment is created, the GETDSEG intrinsic returns a logical index number to the process. This index number is assigned by the operating system and allows the process

to reference the extra data segment in later intrinsic calls.

Assign the extra data segment to an identity that either allows other processes in the job or session to share the extra data segment, or that declares it private to the calling process. If the extra data segment is shareable, other processes can obtain its index (through GETDSEG) and use this index to reference the extra data segment. Thus, the index is a local name that identifies the extra data segment throughout any process that obtained the index with the GETDSEG call. The index does not need to be the same value in all processes sharing the extra data segment. However, the identity is a job-wide or session-wide name that permits any process to determine the index of the extra data segment. If GETDSEG is called in user mode, the extra data segment is initially filled with zeros.

When GETDSEG is called in user mode, all subsequent calls to intrinsics that use *index* must be in user mode. When GETDSEG is called in privileged mode, all subsequent calls to intrinsics that use *index* must be in privileged mode.

When a data segment is created through GETDSEG, sufficient virtual space is allocated by the system to accommodate the original length of the data segment. This virtual space is allocated in increments of 512 half words. For example, creation of an extra data segment with a length of 600 half words results in the allocation of 1024 half words of virtual space.

## **Condition Codes**

CCE (2)	Request granted. A new extra data segment was created.
CCG (0)	Request granted. An extra data segment with this identity exists already.
CCL (1)	Request denied. The following values are returned in index:
Value	Meaning
%2000	An illegal length was specified.
%2001	The process requested more than the maximum allowable number of data segments.
%2002	Sufficient storage was not available for the data segment.
%2003	A stack expansion necessary to satisfy the request could not be done because the stack was frozen or the stack is already at its maximum size (stack expansion is usually not necessary to get an extra data segment).
%2004	There is not enough room in the job definition table to make an entry for the extra data segment.

#### **Related Information**

Manuals Introduction to MPE XL for MPE V Programmers

## **GETINFO**

NM and CM callable.

Returns user-supplied information that was passed to a process when it was created.

## **Syntax**

## **Functional Return**

## result 16-bit signed integer (assigned functional return)

Returns an execution value:

Value	Meaning
0	Successful execution.
1	Execution error, one of the following conditions exist:
	• Infostring was specified, but infolength was not specified.
	• Infolength was specified, but infostring was not specified.
	• Either an invalid infostring or infolength value was specified.
	<ul> <li>An invalid parm value was specified.</li> </ul>

## **Parameters**

infostring character array (optional)

Returns an information string (the contents of an array) passed to the calling process by the <code>info</code> parameter of the RUN command, or by the item associated with <code>itemnum 11</code> of the CREATEPROCESS intrinsic.

If the information string was not supplied at process creation time, or if it is of length zero, <code>infostring</code> is returned unmodified.

If infostring is specified, infolength must pass the length, in bytes, of infostring.

infolength 16-bit signed integer by reference (optional)

Passes and receives a value.

If infostring is specified, infolength must pass the length, in bytes, of infostring.

When returning from the call, infolength contains the smaller of either

the length of the information string returned in *infostring* or the original value of *infolength*.

#### NOTE

Specify a value at least as large as the length of the information string supplied at process creation time. If <code>infolength</code> is too small, the information string is truncated upon return to <code>infostring</code>.

Infostring and infolength must be specified as a pair.

parm

16-bit signed integer by reference (optional)

Returns a value passed to the calling process at process creation time by one of the following sources:

- The parm parameter of the RUN command.
- The item associated with itemnum 2 of the CREATEPROCESS intrinsic.
- The param parameter of the CREATE intrinsic.

A zero is returned if none of the above are used to pass a value.

## **Operation Notes**

Returns user-supplied information to the calling process from one of the following sources:

- If the process was created with the RUN command, the contents of the <code>info</code> and <code>parm</code> parameters can be retrieved.
- If the process was created with the CREATEPROCESS intrinsic, retrieve the items associated with *itemnums* 11 and 2.
- If the process was created with the CREATE intrinsic, retrieve the contents of the param parameter.

#### **Related Information**

Manuals Process Management Programmer's Guide

## **GETJCW**

NM and CM callable.

Returns the value of the system-defined job control word (JCW) to the calling process.

## **Syntax**

```
U16
jcw:=GETJCW;
```

## **Functional Return**

jcw 16-bit unsigned integer (assigned functional return)

Returns the JCW. This word is structured by the calling program through

the SETJCW or PUTJCW intrinsic.

## **Related Information**

Intrinsics FINDJCW, PUTJCW, SETJCW

Commands SETJCW, SHOWJCW

Manuals Interprocess Communication Programmer's Guide and Command

Interpreter Access and Variables Programmer's Guide

## **GETLOCRIN**

NM and CM callable.

Acquires local resource identification numbers (RINs) for a job/session.

## **Syntax**

```
U16V
GETLOCRIN(rincount);
```

## **Parameters**

rincount 16-bit unsigned integer by value (required)

Passes the number of local RINs to be acquired by the job/session. The maximum number of RINs available is defined when the system is configured.

## **Operation Notes**

All local RINs required by a job/session must be acquired in a single call to GETLOCRIN. If more local RINs are required, all local RINs must be released with the FREELOCRIN intrinsic before GETLOCRIN can return more.

## **Condition Codes**

CCE (2)	Request granted.
CCG (0)	Request denied. RINs already allocated to this job. Additional RINs cannot be allocated until these RINs are released.
CCL (1)	Request denied. There are not enough RINs available for this call. RINs

## **Related Information**

Manual Resource Management Programmer's Guide

not allocated to this job.

## **GETORIGIN**

NM and CM callable.

Returns the source of the activation call for the calling process that has been previously suspended and subsequently reactivated. The source of the activation request can be the parent process, a child process, or another source (for example, an interrupt or the timer). Process handling (PH) capability is required.

## **Syntax**

I16

source:=GETORIGIN;

## **Functional Return**

source	16-bit signed integer	(assigned functional return)
DOGECO	TO DIE SIGNICE INTEGRAL	(assigned rancelonal recarn)

Returns one of the following values:

Value	Meaning
0	Was not activated by either the parent or a child process
1	Activated by the parent process
2	Activated by a child process

## **Related Information**

Manual Process Management Programmer's Guide

## **GETPRIORITY**

NM and CM callable.

Changes the priority of a process. Process handling (PH) capability is required.

## **Syntax**

```
I16V U16V I16V
GETPRIORITY(pin,priorityclass,rank);
```

## **Parameters**

pin 16-bit signed integer by value (required)

Passes the process whose priority is to be changed. To specify the calling process, set *pin* to zero. To specify a child process, set *pin* to the process identification number (PIN) of a child process.

priorityclass 16-bit unsigned integer by value (required)

Contains the priority class in which the new process is scheduled (AS, BS, CS, DS, ES), computed in the following manner:

```
(ASCII of first character * 256) + (ASCII of second character)
```

The integer equivalents are:

AS = 16,723 BS = 16,979 CS = 17,235 DS = 17,491 ES = 17,747

Aborts the calling process if <code>priorityclass</code> exceeds the maximum allowable priority class of the rescheduled process or specifies an invalid priority class.

Specify any priority class except AS, if in user mode; this function is limited by the maximum priority assigned to the account by the system manager. If in privileged mode, processes can be scheduled into all subqueues including AS. Processes in the linear queues, AS or BS, do not give up the CPU voluntarily; it could loop indefinitely and prevent other processes from accessing the CPU.

If in privileged mode, specify the priorityclass parameter as an absolute priority by xA, where x is an 8-bit priority number and A is the ASCII character A. For example, to request a priority class of 31 in the master queue, set priorityclass to %017501. An absolute priority must be specified in order to overcome the MAXPRI setting of an account.

Default: The priority class of the calling process

NOTE	Scheduling a process into the AS or BS priority class can result in the rescheduled process deadlocking the system or locking out system and user processes from execution.
rank	16-bit signed integer by value (optional)
	Used for backward-compatibility with pre-MPE IV operating systems only.

## **Operation Notes**

A process must be running in privileged mode to specify absolute priority.

A process can change its own priority or that of its child, but it cannot reschedule its parent.

## **Condition Codes**

CCE (2)	Request granted.
CCG (0)	Request denied. The process specified is not currently accessible (for example, unborn or dying).
CCL (1)	Request denied. An illegal or invalid PIN was specified.

## **Related Information**

Manual Process Management Programmer's Guide

## **GETPRIVMODE**

NM and CM callable.

Dynamically enters privileged mode. Privileged mode (PM) capability is required.

#### **CAUTION**

Normal operating system checks and limitations are bypassed in privileged mode (PM). It is possible for a PM program to destroy file integrity, including the operating system software itself. Hewlett-Packard will investigate and attempt to resolve problems resulting from the use of PM code. This service, which is not provided under the standard service contract, is available on a time and materials billing basis. Hewlett-Packard will not support, correct, or attend to any modification of the operating system software.

## **Syntax**

GETPRIVMODE;

## **Condition Codes**

CCE (2)	Request granted. The program was in nonprivileged mode at the time of
	the intrinsic call

CCG (0) Request granted. The program was already in privileged mode at the time of the intrinsic call.

CCL (1) Not returned.

## **Operation Notes**

After a successful call to GETPRIVMODE, the program remains in privileged mode until a call to GETUSERMODE or the program exits the current procedure. (A procedure refers to a Pascal procedure or function, a C function, a Fortran subprogram, an SPL procedure, or a COBOL program). Any procedures called while in privileged mode will execute in privileged mode. When the procedure that called GETPRIVMODE exits, the previous privilege level is restored.

## **Related Information**

None

## **GETPROCID**

NM and CM callable.

Returns the process identification number (PIN) of a child process. Process handling (PH) capability is required.

## **Syntax**

#### **Functional Return**

pin 16-bit signed integer (assigned functional return)

Returns the PIN of the specified child process.

#### **Parameters**

## numchild 16-bit signed integer by value (required)

Passes a number indicating which child's PIN GETPROCID returns. The value of numchild corresponds to the order of creation of the current children of the calling process, as follows:

Value	Meaning
<=1	PIN of the oldest child process
2	PIN of second oldest child process
n	PIN of the most recently created child process (where $n$ is the number of children currently in existence)
>n	A value greater than the number of children in existence, returns a zero.

## **Related Information**

Manual Process Management Programmer's Guide

## **GETPROCINFO**

NM and CM callable.

Returns status information about the parent or a child process. Process handling (PH) capability is required.

## **Syntax**

## **Functional Return**

processinfo 32-bit signed integer (assigned functional return)

Returns the process management information about a parent or child process:

	process:	ocess menugement morning as a par one or comm
Bits	Value/Meanir	ıg
31:1	Activity state:	
	0	Process suspended
	1	Process active
29:2	Suspension cor	ndition:
	If bit (31:1)=0:	
	00	Not used
	01	Parent activation source
	10	Child activation source
	11	Either parent or child activation source
25:4	Reserved for th	ne operating system
23:2	Origin of the la	ast ACTIVATE intrinsic call:
	00	operatiang system activation
	01	Parent activation
	10	Child activation
	11	Not used
20:3	Queue character	ristics:
	001	DS or ES priority class
	010	CS priority class
	100	Linearly scheduled (AS, BS, or master queue)
16:4	Reserved for th	ne operating system

8:8 Process priority number in master queue

0:8 Reserved for the operating system

#### **Parameters**

## pin 16-bit signed integer by value (required)

Passes the PIN of the process that the returned message pertains to. If requesting a parent process, set pin to zero. If requesting a child process, set pin to the process identification number (PIN) of that process.

## **Condition Codes**

CCE (2) Request granted.

CCG (0) Request denied. The process is already being terminated.

CCL (1) Request denied. An illegal PIN was specified.

## **Related Information**

Manual Process Management Programmer's Guide

## **GETUSERMODE**

NM and CM callable.

Dynamically returns a program to nonprivileged mode.

## **Syntax**

GETUSERMODE;

## **Condition Codes**

CCE (2)	Request granted. The program was in privileged mode at the time of the intrinsic call.
CCG (0)	Request granted. The program was in nonprivileged mode at the time of the intrinsic call.
CCL (1)	Not returned.

## **Related Information**

None

# 7 Command Definitions (HP32208-HPLOACNMPROC)

This chapter describes MPE/iX intrinsics, arranged alphabetically.

Throughout this chapter, paragraphs beginning with the following acronyms should be interpreted as follows:

(NM) For use in native mode programming only.

(CM) For use in compatibility mode programming only.

(KSAM) For use with KSAM files only.

(ASC) For use with asynchronous serial communications only.

(SPL) For use with SPL programming language only.

## **HP32208**

CM callable only.

Returns the current VUF (version, update, fix level) of KSAM/3000.

## **Syntax**

D

version:=HP32208

## **Functional Return**

version 32-bit signed integer (assigned functional return)

Returns the VUF in the following format:

Bits	Value/Meaning
0:8	Version (ASCII format)
8:8	Update (binary format)
16:16	Fix level (binary format)

## **Operation Notes**

This intrinsic is for use with KSAM files only.

## **Related Information**

Manual Using KSAM XL

## **HPACDINFO**

Lists security information from the access control definition (ACD) of a specified file or device.

## **Syntax**

#### NOTE

A maximum of four <code>itemnum2/item2</code> pairs can be specified. The last specified <code>itemnum2/item2</code> pair takes precedence over all identical <code>itemnum2/item2</code> pairs specified. Any conflict produces a warning message.

#### **Parameters**

#### status

## 32-bit signed integer by reference (required)

Returns the status of the HPACDINFO call. If no errors or warnings are encountered, *status* returns 32-bits of zero. If errors or warnings are encountered, *status* is interpreted as two 16-bit fields:

Bits (0:16) comprise status.info. A negative value indicates an error condition, and a positive value indicates a warning condition. Refer to the MPE/iX Error Message Manual Volumes 1, 2 and 3 for a description of its value.

Bits (16:16) comprise status.subsys. The value represents the subsystem that sets the status information. The subsystem identifier for HPACDINFO is 246.

#### itemnum1

#### integer by value (required)

Passes the number indicating the *item*. Refer to Table 7-1., "HPACDINFO Itemnum1/Item1 Values," on page 314.

#### item1

#### Type varies (required)

Passes the file or device identification information as specified in *itemnum*. Refer to Table 7-1., "HPACDINFO Itemnum1/Item1 Values," on page 314.

#### itemnum2

#### integer by value (optional)

Passes the number indicating the *item2*. Refer to Table 7-2., "HPACDINFO Itemnum2/Item2 Values," on page 314.

#### item2

## Type varies (optional)

Returns the variable information as specified in itemnum2. Refer to Table 7-2., "HPACDINFO Itemnum2/Item2 Values," on page 314.

Chapter 7 313

Table 7-1. HPACDINFO Itemnum1/Item1 Values

Itemnum	Mnemonic	Item Description	
The follow	The following constants have been defined for a file or device request:		
1	BA	Specifies the target file name. The <code>item1</code> value specified must be a byte array of 1 to 35 characters (for MPE filenames), word aligned. Note that no wildcard characters are allowed, a lockword can be included, and the file name specified does not need to be fully qualified and can be specified using either MPE or HFS name syntax file name. HFS pathnames must begin with a dot (.) or slash (/) character and cannot exceed 1024 characters, including the dot or slash and the null character terminator. MPE filenames < 35 characters must be terminated with a null character or a carriage return.	
3	UDS	Specifies the unique file identifier (UFID). The <pre>item1</pre> value specified must be a 20-byte structure, which can be obtained from the file system through the HPFOPEN, FLABELINFO, or FFILEINFO intrinsics.	
4	I	Specifies the file identifier of a previously opened file or directory. The <pre>item1</pre> value specified must be a 16-bit integer value.	
6	I	Specifies the logical device number (ldev). The <pre>item1</pre> value specified must be a 16-bit integer value.	
7	BA	Specifies the name of a specific device. The <i>item1</i> value specified must be a 1 to 8 character byte array.	
15	BA	Specifies the target filename. The $item1$ value specified must be a byte array of $< 1024$ characters long inluding the terminating carriage return, blank, or null character.	

Table 7-2. HPACDINFO Itemnum2/Item2 Values

Itemnum	Mnemonic	Item Description		
Security information that is not user-dependent can be requested using the following <pre>itemnum2/item2 pairs:</pre>				
20	A	Returns a unique identifier representing the current version of the ACD. Currently the version number is 5. The <pre>item2</pre> value returned is a 16-bit integer.		
21	I	Returns the number of ACD entries located in the target file ACD. The <pre>item2</pre> value returned is a 16-bit integer.		
22	BA	Returns a unique identifier representing the first user specified in the ACD. The <i>item</i> value returned is a 1 to 18 character byte array.		
Security information that is user-dependent can be requested using the following <pre>itemnum2/item2 pairs:</pre>				

Table 7-2. HPACDINFO Itemnum2/Item2 Values

Itemnum	Mnemonic	Item Description
30	BA	Specifies the user whose ACD information is to be returned. The $item2$ value specified must be an 18-character byte array, word aligned. If it is <18 characters, it must be terminated with a null character or a carriage return. This entry is required for subsequent user-dependent requests.
31	BA	Returns ACD modes in ASCII format. The <pre>item2</pre> value returned is a 25-character byte array.
32	I	Returns ACD modes as a bit mask. The <pre>item2</pre> value returned is a 16-bit integer whose bits have the following meaning:
		r (0:1) - READ w (1:1) - WRITE x (2:1) - EXECUTE a (3:1) - APPEND l (4:1) - LOCK z (8:1) - Permission to read rd (11.1) - td (12.1) - cd (13.1) - dd (14.1) - n (15:1) - No access
33	BA	Returns ACD modes in ASCII format as access is granted the particular user. The <code>item2</code> value returned is a 25-character byte array. All wildcards are matched from the user specification. The access granted the user in the selected ACD pair can be greater than the access specified in the ACD pair if the user has AM or SM capability.
34	I	Returns ACD modes as a bit mask of all accesses granted the particular user. The <code>item2</code> value returned is a 16-bit integer whose bits have the following meanings:
		r (0:1) - READ  w (1:1) - WRITE  x (2:1) - EXECUTE  a (3:1) - APPEND  l (4:1) - LOCK  z (8:1) - Permission to read  rd (11.1) -  td (12.1) -  cd (13.1) -  dd (14.1) -  n (15:1) - No access
		All wildcards are matched from the user specification. The access granted the user in the selected ACD pair can be greater than the access specified in the ACD pair if the user has AM or SM capability.

**Chapter 7** 315

Table 7-2. HPACDINFO Itemnum2/Item2 Values

Itemnum	Mnemonic	Item Description
35	BA	Returns the next user in the ACD. The <i>item2</i> value returned is a 1 to 18 character byte array.

## **Operation Notes**

The HPACDINFO intrinsic lists the requested security attributes of a specified file or device. Three types of <code>itemnum/item</code> pair descriptors can be used to define supplied input or to specify returned ACD information. Such descriptors identify the file or device and request nonuser-dependent and user-dependent data.

## **Related Information**

Intrinsics HPACDPUT, HPFOPEN

Commands LISTF, LISTFILE, SHOWDEV

Manuals MPE/iX Commands Reference Manual; System Startup, Configuration,

and Shutdown Reference Manual; and MPE/iX Utilities Manual

## **HPACDPUT**

Manipulates security information in the access control definition (ACD) of a specified file or device.

## **Syntax**

I32 IV \* IV \*
HPACDPUT(status,itemnum1,item1,itemnum2,item2);

#### **Parameters**

## status 32-bit signed integer by reference (required)

Returns the status of the HPACDPUT call. If no errors or warnings are encountered, *status* returns 32-bits of zero. If errors or warnings are encountered, *status* is interpreted as two 16-bit fields:

Bits (0:16) comprise status.info. A negative value indicates an error condition, and a positive value indicates a warning condition. Refer to the MPE/iX Error Message Manual Volumes 1, 2, and 3 for a description of its value.

Bits (16:16) comprise status. subsys. The value represents the subsystem that sets the status information. The subsystem identifier for HPACDPUT is 246.

#### itemnum1 integer by value (required)

Passes an identifier code defining the accompanying paired input (item1). The values for itemnum1 are described in the item1 parameter description. Refer to Table 7-3., "HPACDPUT Itemnum1/Item1 Values," on page 318.

## item1 Type varies by reference (required)

Passes the file or device identification information. The file or device identifier must be specified using one of the following predefined <code>itemnum1/item1</code> pairs. Refer to Table 7-3., "HPACDPUT Itemnum1/Item1 Values," on page 318.

#### itemnum2 Integer by value (required)

Passes the function code defining the accompanying paired input (*item2*). The values for *itemnum2* are described in the *item2* parameter description. Refer to Table 7-4., "HPACDPUT Itemnum2/Item2 Values," on page 319.

Chapter 7 317

## item2 Type varies by reference (required)

Passes the information to be used to manipulate the ACD of the specified file or device.

Functionality requests can be made using one of the predefined itemnum2/item2 pairs. Refer to Table 7-4., "HPACDPUT Itemnum2/Item2
Values," on page 319.

Table 7-3. HPACDPUT Itemnum1/Item1 Values

Itemnum	Mnemonic	Item Description
1	BA	Specifies the target file name. The <pre>item1</pre> value specified must be a byte array, word aligned.
		No wildcard characters are allowed, a lockword can be included, the file name specified does not need to be fully qualified and can be specified using either MPE or HFS name syntax. HFS pathnames must begin with a dot (.) or slash (/) character and cannot exceed 1024 characters including the dot or slash and a null character terminator. MPE filenames < 35 characters must be terminated with a null character or a carriage return.
2	BA	Specifies the target file name. The <pre>item1</pre> value specified must be a byte array of 1 to 35 characters, word aligned.
		Wildcard characters are allowed, the file name specified does not need to be fully qualified, and a file name < 35 characters must be terminated with a null character or a carriage return.
3	UDS	Specifies the unique file identifier (UFID). The <code>item1</code> value specified must be a 20-byte structure, which can be obtained from the file system through the <code>HPFOPEN</code> , <code>FLABELINFO</code> , or <code>FFILEINFO</code> intrinsics.
4	I	Specifies the file number of a previously opened file. The <pre>item1</pre> value specified must be a 16-bit integer value.
5	N/A	Specifies all devices configured on the system. An <pre>item1</pre> value is not required with the option.
6	I	Specifies the logical device number (ldev). The <pre>item1</pre> value specified must be a 16-bit integer value.
7	BA	Specifies the name of a specific device. The <pre>item1</pre> value specified must be a 1 to 8 character byte array.
8	BA	Specifies the name of a specific device class. The <pre>item1</pre> value specified must be a 1 to 8 character byte array.
15	BA	Specifies the target filename. The $item1$ value specified must be a byte array of < 1024 characters long, including the terminating carriage return, blank, or null character.

Table 7-4. HPACDPUT Itemnum2/Item2 Values

Itemnum	Mnemonic	Item Description
20	BA	Create a new ACD. The <pre>item2</pre> value specified must be a 1 to 279 character byte array.
21	BA	Add ACD pairs. The <i>item2</i> value specified must be a 1 to 279 character byte array.
22	BA	Replace ACD pairs. The <i>item2</i> value specified must be a 1 to 279 character byte array.
23	BA	Delete ACD pairs. The <i>item2</i> value specified must be a 1 to 279 character byte array.
24	N/A	Delete an ACD. An <pre>item2</pre> value is not required with this option.
25	BA	Create a new ACD. The <code>item2</code> value specified must be an MPE or HFS name syntax file name. HFS pathnames must begin with a dot (.) or slash (/) character and cannot exceed 1024 characters, including the dot or slashand the null character terminator. MPE filenames < 35 characters must be terminated with a null character or a carriage return.
26	ВА	Copy an ACD from a specified file. The <pre>item2</pre> value specified must be specified using MPE or HFS name syntax file name. HFS pathnames must begin with a dot (.) or slash (/) character and cannot exceed 1024 characters, including the dot or slash and the null character terminator. MPE filenames < 35 characters must be terminated with a null character or a carriage return.
27	UDS	Copy an ACD from the specified unique file identifier (UFID). The $i  t  em2$ value specified must be a 20-byte structure containing the UFID obtained from the file system through the <code>FLABELINFO</code> and <code>FFILEINFO</code> intrinsics.
28	I	Copy an ACD from a previously opened file number. The <pre>item2</pre> value specified must be a 16-bit integer containing the <pre>filenum</pre> of the file containing the ACD to be copied.
29	I	Copy an ACD from the specified logical device number (ldev). The <pre>item2 value specified must be a 16-bit integer value.</pre>
30	BA	Copy an ACD from the specified device name. The <pre>item2</pre> value specified must be a 1 to 8 character byte array.
31	ВА	Add ACD pairs. The <code>item2</code> value specified must be an MPE or HFS name syntax file name. HFS pathnames must begin with a dot (.) or slash (/) character and cannot exceed 1024 characters, including the dot or slash and the null character terminator. MPE filenames < 35 characters must be terminated with a null character or a carriage return.

**Chapter 7** 319

Table 7-4. HPACDPUT Itemnum2/Item2 Values

Itemnum	Mnemonic	Item Description
32	BA	Replace ACD pairs. The item2 value specified must be specified using either MPE or HFS name syntax file name. HFS pathnames must begin with a dot (.) or slash (/) character and cannot exceed 1024 characters, including the dot or slash and the null character terminator. MPE filenames < 35 characters must be terminated with a null character or a carriage return.
33	BA	Delete ACD pairs.The <code>item2</code> value specified must be either MPE or HFS name syntax file name. HFS pathnames must begin with a dot (.) or slash (/) character and cannot exceed 1024 characters, including the dot or slash. MPE filenames < 35 characters must be terminated with a null character or a carriage return.
50	I	File class indicating the maximum access to be calculated and assigned in the class mask. The $item2$ value specified must be a 32-bit integer.

## **Operation Notes**

The HPACDPUT intrinsic allows programmatic adjustment, creation, and deletion of ACDs and their security provisions. The intrinsic is used to create, copy, and delete an ACD and to add, replace, modify, and delete pairs within an ACD.

## **Related Information**

Intrinsics HPACDINFO, HPFOPEN

Commands ALTSEC, COPY, PASSWORD, RELEASE, SECURE, STORE, RESTORE

Manuals MPE/iX Commands Reference Manual; System Startup, Configuration,

and Shutdown Reference Manual; and MPE/iX Utilities Manual

## **HPCALENDAR**

## NM callable only.

This intrinsic returns the date in the supported date type code 4 listed in the table, "Supported Date Formats."

## **Syntax**

I32

date := HPCALENDAR;

## **Operation Notes**

Where date is the 32-bit unsigned integer (assigned functional return).

This returns the calendar date in the following format:

Bits	Value/Meaning
23:9	Day of year
0:23	Year since 1900

## **Related Information**

Intrinsics HPFMTCALENDAR, HPDATECONVERT, HPDATEFORMAT, HPDATEOFFSET,

HPDATEVALIDATE, HPFMTCALENDAR

Chapter 7 321

## **HPCICOMMAND**

NM callable only.

Executes a command programmatically.

## **Syntax**

CA I16 I16 I16V HPCICOMMAND(cmdimage,cmderror,parmnum,msglevel);

## **Parameters**

#### cmdimage

## character array (required)

Passes an ASCII string of <=279 characters consisting of a command and parameters, terminated by a carriage return. The carriage return character (%15) must be the last character of the command string. Do not include a prompt character in this string.

#### cmderror

## 16-bit signed integer by reference (required)

Returns any error code set by the last executed command. When the CI displays multiple errors for a single command, <code>cmderr</code> contains only the last error number displayed.

- If cmderror is zero, no error occurred.
- If cmderror is negative, a warning was detected.

This is the same error that would be returned by the command interpreter if <code>cmdimage</code> were executed interactively or in batch. The error message can be found in message set two of <code>CATALOG.PUB.SYS</code>.

Remote commands executed through the COMMAND or HPCICOMMAND intrinsics may not return a meaningful error status.

#### parmnum

#### 16-bit signed integer by reference (optional)

Returns a number indicating the error:

- If parmnum is positive, it is a file system error number and cmderror is non-zero.
- If parmnum is negative, it is the column number where the error occurred and cmderror is non-zero. (The command interpreter (CI) prints a caret there.)
- If parmnum is zero, then no additional error-related data is available.

NOTE	Check the <i>cmderror</i> parameter to verify if <i>cmdimage</i> succeeded. The <i>parmnum</i> may provide additional information.
msglevel	16-bit signed integer by value (optional)

Passes one of the following values, indicating how to handle error and warning messages:

_	
Value	Meaning
0	All error/warning messages will be printed to \$STDLIST (Default)
1	All CI error messages will be printed to \$STDLIST; warning messages will be suppressed
2	No error/warning messages will be printed to \$STDLIST.

If a value other than 0, 1, or 2 is specified, msglevel defaults to 0 and CIWARN 9007 (Invalid message level - expected 0, 1, 2) is sent to \$STDLIST.

HPCICOMMAND prints a caret if the CI does, when given the same cmdimage parameter and msglevel<2.

## **Operation Notes**

The HPCICOMMAND intrinsic allows the execution of UDCs and command files. RUN and other process creation commands are allowed if you or the program calling HPCICOMMAND have process handling (PH) capability.

The cmdimage parameter can contain any MPE/iX command except the following:

ABORT	JOB
BYE	LISTREDO
CHGROUP	MOUNT
DATA	MRJE
DISMOUNT	NRJE
DO	REDO
EOD	RESUME
EOJ	RJE
EXIT	SETCATALOG
HELLO	VSUSER

To control the error message display, use the  ${\it msglevel}$  parameter.

## **Related Information**

Intrinsics COMMAND

Manuals Command Interpreter Access and Variables Programmer's Guide and

MPE/iX Commands Reference Manual

Chapter 7 323

## **HPCIDELETEVAR**

NM callable only.

Removes a valid variable name from the session-level variable table.

## **Syntax**

CA I32 HPCIDELETEVAR(varname, status);

#### **Parameters**

## varname character array (required)

Passes the name of a session-level variable whose value is to be retrieved. The name must begin with either an alphabetic character or the underscore character. It must consist of alphanumeric or underscore characters. The name is delimited by a nonalphanumeric, nonunderscore character, and can be up to 255 characters long. The name is not case-sensitive.

## status 32-bit signed integer by reference (optional)

Returns the status of the HPCIDELETEVAR call. If no errors or warnings are encountered, status returns 32 bits of zero. If errors or warnings are encountered, status is interpreted as:

Bits (0:16) comprise status.info. A negative value indicates an error condition, and a positive value indicates a warning condition. Refer to the MPE/iX Error Message Manual Volumes 1, 2 and 3 for a description of its value.

Bits (16:16) comprise *status.subsys*. The value represented by these bits defines the subsystem that sets the status information. The subsystem identifier for HPCIDELETEVAR is 166.

#### **Related Information**

Intrinsics HPCIPUTVAR, HPCIGETVAR

Commands SETVAR, DELETEVAR, SHOWVAR

Manuals Command Interpreter Access and Variables Programmer's Guide and

MPE/iX Commands Reference Manual

## **HPCIGETVAR**

NM callable only.

Retrieves a valid variable name from the session-level variable table and returns the current value and/or attributes.

## **Syntax**

```
CA I32 U32V *
HPCIGETVAR(varname, status[, itemnum, item] [...])
```

**NOTE** 

You can specify up to six itemnum/item pairs.

## **Parameters**

#### varname

## character array (required)

Passes the name of a session-level variable whose value is to be retrieved. The name must begin with either an alphabetic character or the underscore character. It must consist of alphanumeric or underscore characters. The name is delimited by a nonalphanumeric, nonunderscore character, and can be up to 255 characters long. The name is not case-sensitive.

#### status

## 32-bit signed integer by reference (optional)

Returns the status of the HPCIGETVAR call. If no errors or warnings are encountered, status returns 32 bits of zero. If errors or warnings are encountered, status is interpreted as two 16-bit fields.

Bits (0:16) comprise <code>status.info</code>. A negative value indicates an error condition, and a positive value indicates a warning condition. Refer to the <code>MPE/iX Error Message Manual Volumes 1, 2 and 3</code> for a description of its value.

Bits (16:16) comprise status.subsys. The value represents the subsystem that set the status information. The subsystem identifier for HPCIGETVAR is 166.

#### itemnum

## 32-bit unsigned integer by value (optional)

Passes a number indicating the *item*, refer to Table 7-5., "HPCIGETVAR Itemnum/Item Values," on page 326.

#### item

#### type varies (optional)

Returns variable information as specified in *itemnum*, refer to Table 7-5., "HPCIGETVAR Itemnum/Item Values," on page 326.

**NOTE** 

If the type of variable is unknown, pass the maximum number of itemnum, item pairs (6) and check itemnum 13 (variable type) to determine which item holds the variable's value.

Table 7-5. HPCIGETVAR Itemnum/Item Values

Itemnum	Mnemonic	Item Description	
0		Itemnum/item pair ignored	
1	I32	Integer value of variable (output):	
		0 if variable is not an integer.	
		Default: No value returned	
2	CA	String value of variable (output):	
		An ASCII 0 is returned if the value of the variable is not a string.	
		Default: No value returned	
3	I32	Boolean value of variable (output):	
		1 for a true value, 0 for a false value, 0 if variable is not a boolean.	
		Default: No value returned	
10	I32	Length of array passed to hold variable's string value (input):	
		If a length is passed and an array is not, an error occurs.	
		Default: 255	
11	I32	Actual length (in bytes) of variable's string value (output)	
		Default: No value returned	
12	I32	Recursion used (input):	
		Nonzero if the variable is to be recursively dereferenced; zero if the variable should not be recursively dereferenced (that is, it should retain its level one value).	
		Default: 1 (nonzero)	
13	I32	Type of variable (varname, if found) (output):	
		The variable found returns the following:	
		1 Integer	
		2 String	
		3 Boolean	
		Default: No value returned	

NOTE For *itemnum*=12, recursively dereferenced variables are always returned as string values.

## **Related Information**

**Intrinsics** HPCIPUTVAR, HPCIDELETEVAR Commands DELETEVAR, SETVAR, SHOWVAR

Command Interpreter Access and Variables Programmer's Guide and MPE/iX Commands Reference Manual Manuals

## **HPCIPUTVAR**

NM callable only.

Sets the value of a session-level variable.

## **Syntax**

```
CA I32 U32V *
HPCIPUTVAR(varname, status[, itemnum, item] [...])
```

NOTE

Up to three *itemnum/item* pairs can be specified.

#### **Parameters**

varname

## character array (required)

Passes the name of a session-level variable for which the value needs to be set. This name must begin with either an alphabetic character or the underscore character and consists of alphanumeric or underscore characters. The name is delimited by a nonalphanumeric, nonunderscore character, and must be <= 255 characters long. The name is not case-sensitive.

#### NOTE

It is not a good practice to define CI variables with the same names as JCW's (job control words). Defining CI variables with the same names as JCW's may cause unpredictable results.

#### status

## 32-bit signed integer by reference (required)

Returns the status of the HPCIPUTVAR call. If no errors or warnings are encountered, status returns 32 bits of zero. If errors or warnings are encountered, status is interpreted as two 16-bit fields:

Bits (0:16) comprise status.info. A negative value indicates an error condition, and a positive value indicates a warning condition. Refer to the MPE/iX Error Message Manual Volumes 1, 2 and 3 for a description of its value.

Bits (16:16) comprise *status.subsys*. The value represents the subsystem that set the status information. The subsystem identifier for HPCIPUTVAR is 166.

#### itemnum

#### 32-bit unsigned integer by value (optional)

Passes an item number indicating the *item*. Refer to Table 7-6., "HPCIPUTVAR Itemnum/Item Values," on page 329.

#### item

## type varies by reference (optional)

Passes the variable information specified in *itemnum*. Refer to Table 7-6., "HPCIPUTVAR Itemnum/Item Values," on page 329.

Table 7-6. HPCIPUTVAR Itemnum/Item Values

Itemnun	Mnemonic	Item Description	
0		Itemnum/item pair ignored	
1	I32	Integer value assigned to specified variable name (input):	
		No other pairs are needed and, if specified, will cause an error. Default: Not considered an integer value.	
2	CA	String value assigned to specified variable name (input):	
		Default: Not a string variables.	
		Note: Requires itemnum 11. Itemnum 14 may be used with strings to set the type and value of <i>varname</i> .	
3	I32	The Boolean value to be assigned to the specified variable name (input).	
		Nonzero for a true value, zero for a false value.	
		Default: Not a boolean variable.	
11	I32V	Actual length of value string assigned to variable name (input):	
		Itemnum/item pair 11 must be passed whenever itemnum2 is passed.	
14	I32	String interpretation (strings only; may be used only with <pre>itemnum=2</pre> ) (input).	
		If you specify <code>itemnum=14</code> , the value of its corresponding <code>item</code> defines the type-representation (and the value) of <code>varname</code> based upon an interpretation of the <code>item</code> paired with <code>itenum=2</code> . Refer to "Itemnum 14".	
		Default: 0 (zero).	

## **Itemnum 14**

Given the (Pascal) code fragment

The value of *item* will set the type (and value) of *my\_var* based upon an interpretation of *var\_value*:

Table 7-7. HPCIPUTVAR itemnum 14 with item values

Value of item	Value of var_value	Type/Value of my_var
=0	"TRUE"	Boolean (TRUE)
	"FALSE"	Boolean (FALSE)
	"123"	Integer (123)
	"other chars"	String ("other chars")
<>0	"TRUE"	String ("TRUE")
	"FALSE"	String ("FALSE")
	"123"	String ("123")
	"other chars"	String ("other chars")

## **Operation Notes**

Allows the value of a session-level variable to be set. The name must be a valid MPE/iX variable name. The variable's value can be either a 32-bit signed integer, an array of characters, or a boolean (TRUE/FALSE).

## **Related Information**

Intrinsics HPCIGETVAR, HPCIDELETEVAR

Commands SETVAR, DELETEVAR, SHOWVAR

Manuals Command Interpreter Access and Variables Programmer's Guide and

MPE/iX Commands Reference Manual

## **HPDATECONVERT**

#### NM callable only.

Converts the dates from one supported format to another.

## **Syntax**

I32V \* I32V \* I32V I32V HPDATECONVERT(inputcode,inputdate,outputcode,outputdate,status,cutoff)

## **Parameters**

## inputcode is a 32-bit signed integer by value.

The value should be one of the date type codes listed in the table, "Supported Date Formats."

## inputdate varies for type by reference.

The interpretation depends upon the value of inputcode. See the table, "Supported Date Formats," for the supported date codes and their layouts.

## outputcode is a 32-bit signed integer by value

The value should be one of the date type codes listed in the table, "Supported Date Formats."

# outputdate returns the date as per the format chosen by the outputcode parameter

See the table "Supported Date Formats" for the supported datecodes and their layouts.

## is the HPE STATUS parameter through which the error codes are returned.

A value of 0 indicates no error and no warnings.

## cutoff is a 32-bit signed integer by value (optional)

This is used in validating the input parameter when the input date hastwo-digit year. This is a required parameter for dates with two-digit years. In all other cases, this parameter is ignored.

If the cutoff parameter is given as -1, the value of the CI environment variable HPSPLITYEAR is used as the cutoff year. This parameter's value should be in the range 0..100. If the value of the parameter is 50, two digit years in the range 0..49 will translate to 2000..2049 and those in the range 50..99 will be translated to 1950..1999. If you specify the cutoff year as 70, the mapping will be 0..69 as 2000..2069 and 70..99 as 1970..1999.

**Table 7-8. Supported Date Formats** 

Date Type Code	Storage Type	#Bytes	Explanation	Sortable	Y2K Ready?
1	longint	8	MPE tune-stamp (miroseconds since 1970-01-01)	yes	yes
2	integer	4	Upper 2 bytes: year next byte: month of year bottom byte: day of month	yes	yes
3	integer	4	Upper 2 bytes: year bottom 2 bytes: day of year	yes	yes
4	integer	4	Upper 23 bits: #years since 1900 bottom 9 bits: day of the year. (analogous to the existing CALENDAR format.)	yes	yes
10	integer	4	Seconds since 1970-01-01 (POSIX.1 time() format; valid through 2038-01-18	yes	yes
14	shortint	2	Upper 7 bits: #years snce 1900 Lower 9 bits: day of the year (CALENDAR format; valid up to 2027-12-31)	yes	yes
15	integer	4	YYMMDD date	yes	no
16	integer	4	MMDDYY date	no	no
17	integer	4	DDMMYY date	no	no
18	integer	4	YYYYMMDD date	yes	yes
25	ASCII	6	YYMMDD date	yes	no
26	ASCII	6	MMDDYY date	no	no
27	ASCII	6	DDMMYY date	no	no
35	ASCII	6	YYMMDD date YY:MM3000 date <sup>1</sup>	yes	yes
36	ASCII	6	MMDDYY date YY:MM3000 date	no	yes
37	ASCII	6	DDMMYY date YY:MM3000 date	no	yes
38	ASCII	8	YYYYMMDD date	yes	yes

## **Operation Notes**

The date intrinsics support dates in the range 0001-01-01 through 9999-12-31. They use the Gregorian calendar for all calculations, including the rule for leap years (even though the Gregorian calendar was not in use prior to year 1582). This calendar also ignores the fact that calendars in

different countries changed at different times (around the year 1753). All the "DATE" intrinsics accept byte aligned input/output date parameters. On an error, the intrinsics initialize the output parameters to either a binary zero or a blank string depending on the type of the parameter. Though the date type "4" can represent years beyond 9999, a year beyond 9999 (which needs five digits/characters) is considered an error.

## **Related Information**

Intrinsics HPCALENDAR, HPDATEFORMAT, HPDATEDIFF, HPDATEOFFSET,

HPDATEVALIDATE, HPFMTCALENDAR

Commands none
Manuals none

## **HPDATEDIFF**

## NM callable only.

This intrinsic determines the number of days that separate two given dates.

## **Syntax**

## **Parameters**

datecode is a 32 bit signed integer by value

The value should be one of the date type codes listed in the table, "Supported Date Formats."

firstdate is the first input date. The interpretation depends on the value of

datecode

See the table, "Supported Date Formats," for the supported date

codes and their layouts.

seconddate is the second input date. The interpretation depends on the value of

datecode

See the table, "Supported Date Formats," for the supported date

codes and their layouts.

diffindays is the number of days difference between the two dates, computed

as: seconddate-firstdate. Thus if seconddate is earlier than

firstdate, diffindays will be negative.

status is the HPE\_STATUS parameter through which the error codes are

returned. A value of 0 indicates no errors and no warnings.

cutoff is a 32 bit signed integer by value (optional).

This is used in validating and converting the two-digit years

to four digit ones before computing the difference. (See

HPDATECONVERT documentation for more information.)

## **Operation Notes**

#### **Related Information**

Intrinsics HPCALENDAR, HPDATECONVERT, HPDATEFORMAT, HPDATEOFFSET,

HPDATEVALIDATE, HPFMTCALENDAR

Commands none

## **HPDATEFORMAT**

## NM callable only.

You can use this routine to format the dates that can be combinations of display formats as explained below. Many of these elements are taken from ALLBASE/SQL date formats.

You can convert dates in the \Supported Date Formats" to a display string of your choice (with restrictions). The HPDATEFORMAT intrinsic will accept these format strings. The format specification strings can have the following syntax:

## **Syntax**

[{Format Element}{Punctuation}]

## **Parameters**

## Valid Parameters for Format Element

## **Table 7-9. Format Specification Strings**

String	Definition		
CC	Century (01 to 99)		
YYYY	Year (0001 to 9999)		
YY	Year of century (00 to 99) with leading zeros suppressed (0 to 99)		
Q	Calendar quarter of the year (1 to 4)		
MM	Month of the year (01 to 12)		
ZMM	Month of the year with leading zeros suppressed (1 to 12)		
DD	Day of the month (01 to 31)		
ZDD	Day of the month with leading zero suppressed (1 to 31)		
DDD	Day of the year (001 to 366).		
ZDDD	DDD with leading zeros suppressed (1 to 366)		
D	Day of the week (1 to 7 where Sunday is 1, Monday is 2,)		
ww	Week of the year (01 to 53)		
ZWW	Week of the year with leading zero suppressed (1 to 53)		
Mon	Month of the year in ASCII format (Jan, Feb, )		
Day	Day of the week in ASCII format (Sun, Mon, )		
MON	Month of the year in ASCII (uppercase) format (JAN, FEB, )		

## **Table 7-9. Format Specification Strings**

String	Definition
DAY	Day of the week in ASCII (uppercase) format (SUN, MON, )

## **Table 7-10. Valid Characters for Punctuation**

Character	Definition
-	Hyphen
/	Slash
	Dot
	Blank
,	Comma
"	Null

Thus, YYYY.MON.DAY, YY/MM/DD, DDMONYY, and DD-ZMM-YYYY are valid date formts. For example, "31 jan 1997" when formatted through DD-ZMM-YYYY results in "31-1-1997," formatted through YYYY/MM/DAY results in "1997.JAN.FRI," while YYYYMMDD results in "19970131."

NOTE	Mixing the NULL punctuation character with other punctuation characters is not allowed. Thus, YYYY/MM/DD is a valid format, while YYYYMM/DD is
	not.

## **Syntax**

I32V \* CA CA I32 I32
HPDATEDIFF(datecode, inputdate, formatspec,fmtdate, fmtdatlen, status, I32V
cutoff)

## **Parameters**

datecode	is a 32 bit signed integer by value		
	The value should be one of the date type codes listed in the table, "Supported Date Formats."		
inputdate	is the input date. The interpretation depends on the value of datecode		
	See the table, "Supported Date Formats," for the supported date codes and their layouts.		
formatspec	<b>is a character array (required).</b> This should be a NULL terminated string as per the syntax explained above in the table, "Format Specification Strings."		

#### fmtdate

**is a character array (required)**. This array size should be at least that of formatspec. On return, it will contain the date formatted as per the formatspec.

If an invalid date is passed, on return from the intrinsic its contents will be "UNKNOWN." For the "HP Standard Formats," if special values in the table, "Special Date Values," are passed for date parameter, on return from the intrinsic, the value of the string will be appropriately initialized. For example, for the date type 18, the initialized values for different special date values are as follows:

## **Date Value Returned Contents**

00000000	"UNKNOWN"
00000101	"INVALID"
00000102	"NEVER"
00000103	"NEEDED"
00000104	"EXPIRED"
00000105	"ILLEGAL"

If the character array passed does not have enough space to hold the special values or the formatted date, the behavior is undefined.

#### fmtdatelen

#### is a 32 bit integer by reference (required).

On input, it is the length of the formatspec parameter.

On return, it represents the number of characters HPDATEFORMAT

placed into fmtdate.

status

**is the HPE\_STATUS parameter** through which the error codes are returned. A value of 0 indicates no errors and no warnings.

#### cutoff

## is a 32 bit signed integer by value (optional).

This is used in validating and converting the two-digit years to four digit ones before computing the difference. (See HPDATECONVERT documentation for more information.)

## **Operation Notes**

## **Related Information**

#### **Intrinsics**

HPCALENDAR, HPDATECONVERT, HPDATEDIFF, HPDATEOFFSET, HPDATEVALIDATE, HPFMTCALENDAR

## **HPDATEOFFSET**

## NM callable only.

This intrinsic adds or subtracts a specified offset to or from the given date.

## **Syntax**

#### **Parameters**

datecode is a 32 bit signed integer by value

The value should be one of the date type codes listed in the table, "Supported Date Formats."

table, "Supported Date Formats."

input date input date. The interpretation depends on the value of datecode

See the table, "Supported Date Formats," for the supported date

codes and their layouts.

offset is a 32 bit signed integer by value. The interpretation depends on the

value of datecode

outputdate is the output date. The result of the date offset operation. The

interpretation depends upon the value of datecode. See the

table, "Supported Date Formats," for the supported date codes

and their layouts.

status is the HPE\_STATUS parameter through which the error codes are

returned. A value of 0 indicates no errors and no warnings.

cutoff is a 32 bit signed integer by value (optional).

This is used in validating and converting the two-digit years

to four digit ones before computing the difference. (See

HPDATECONVERT documentation for more information.)

## **Operation Notes**

#### **Related Information**

Intrinsics HPCALENDAR, HPDATECONVERT, HPDATEFORMAT, HPDATEOFFSET,

HPDATEVALIDATE, HPFMTCALENDAR

## **HPDATEVALIDATE**

## NM callable only.

This intrinsic checks the validity of the given date with respect to the supported formats given in the table, "Supported Date Formats.".

## **Syntax**

#### **Parameters**

datecode is a 32 bit signed integer by value

The value should be one of the date type codes listed in the table, "Supported Date Formats."

input date input date. The interpretation depends on the value of datecode

See the table, "Supported Date Formats," for the supported date

codes and their layouts.

cutoff is a 32 bit signed integer by value (optional).

This is used in validating and converting the two-digit years to four digit ones before computing the difference. (See

HPDATECONVERT documentation for more information.)

result is a 32 bit signed integer (assigned functional return). This value

will be 0 if the *inputdate* conforms to the date format represented by datecode. If is is not so, its value will be positive. If an error has occurred in evaluating the conformance, its value will be negative. This return

value ranges from -999 to 1.

## **Operation Notes**

## **Related Information**

Intrinsics HPCALENDAR, HPDATECONVERT, HPDATEFORMAT, HPDATEOFFSET,

HPDATEVALIDATE, HPFMTCALENDAR

## **HPDEBUG**

NM callable only.

Enters the system debugger and optionally executes a defined set of system debug commands.

## **Syntax**

```
I32 CA I32V *
HPDEBUG(status, cmdstr[, itemnum, item][...]);
```

#### **Parameters**

status

## 32-bit signed integer by reference (optional)

Returns the status of the HPDEBUG call. If no errors or warnings are encountered, status returns 32-bits of zero. If errors or warnings are encountered, status is interpreted as two 16-bit fields:

Bits (0:16) comprise <code>status.info</code>. A negative value indicates an error condition, and a positive value indicates a warning condition. Refer to the <code>MPE/iX Error Message Manual Volumes 1, 2 and 3</code> for a description of its value.

Bits (6:16) comprise status. subsys. The value represents the subsystem that sets the status information. The subsystem identifier for HPDEBUG is 165.

cmdstr

#### character array (optional)

Passes an array of <=1024 characters containing the system debugger commands. The first character in the buffer is recognized as the delimiter. The last character in the command string must be immediately followed by that same delimiter.

This command string is executed when the system debugger is called:

- For processes in jobs, process execution is resumed when the command string is exhausted.
- For processes in sessions, control remains in the debugger unless cmdstr contains a CONTINUE command.

itemnum

## 32-bit signed integer by value (optional)

Passes an item number indicating the *item*, refer to Table 7-11., "HPDEBUG Itemnum/Item Value," on page 341.

item

## type varies by value (optional)

Passes the information specified in *itemnum*, refer to Table 7-11., "HPDEBUG Itemnum/Item Value," on page 341.

Table 7-11. HPDEBUG Itemnum/Item Value

Itemnum	Mnemonic	Item Description
1	I32	Output file number:
		Passes an opened file number where all output generated by Debug is sent. It must be an ASCII file with write access. The value 1 is valid and specifies that \$STDLIST is used.
		Default: Terminal LDEV for sessions and \$STDLIST for jobs.
2	I32	Welcome banner flag:
		Passes a value indicating whether the Debug welcome banner is printed or not. A value of 0 indicates do not print the welcome banner. Any other value causes the welcome banner to be displayed.
		Default: Print welcome banner (1)

## **Operation Notes**

The HPDEBUG intrinsic calls the system debugger with an optional character array containing Debug commands. This option distinguishes HPDEBUG from the DEBUG intrinsic. If the command list is defined, the debugger pushes the commands onto its command stack and executes them. If no command in the command string causes control to be returned to the calling procedure (for example, a CONTINUE command), the user is left in the debugger as long as the process is being run from a session environment. Processes run from a job are not allowed to stop in the system debugger. If the command string does cause control to return to the calling procedure, any remaining commands are left pending on the debugger's command stack to be executed the next time the debugger is called.

## **Related Information**

Intrinsics DEBUG, HPSETDUMP, STACKDUMP

Commands DEBUG

Manuals MPE/iX System Debug Reference Manual

## **HPDEVCONTROL**

NM callable only.

Provides access to specified peripheral functionality without the device being opened. Allows access to device utilities; not for general control (for example, reading or writing). Nonshareable device (ND) capability is required.

## **Syntax**

```
I32 CA I32 I32
HPDEVCONTROL(status, ldev, itemnum, item);
```

#### **Parameters**

status

## 32-bit integer (required)

Returns the status of the HPDEVCONTROL call. If no errors or warnings are encountered, status returns 32-bits of zero. If errors or warnings are encountered, status is interpreted as two 16-bit fields:

Bits (0:16) comprise status.info. A negative value indicates an error condition, and a positive value indicates a warning condition. Refer to the MPE/iX Error Message Manual Volumes 1, 2 and 3 for a description of its value.

Bits (16:16) comprise *status.subsys*. The value represents the subsystem that sets the status information. There is no specific subsystem identifier for HPDEVCONTROL.

1dev

## character array (required)

Passes the LDEV number of the device to be accessed. This parameter is a 200-character packed array.

NOTE

This parameter *must* be delimited with a printable, non-numeric character and *must* be zero left-filled:

```
"00000007" or a0000007a
```

Whatever delimiter *begins* the parameter must also *end* the parameter. The delimiter itself must not appear within the parameter.

a0000a007a will cause an error because a appears within the parameter.

NOTE

The LDEV parameter must be defined as 200 characters in the calling program. However, because logical device numbers are currently limited in size to 10 bytes only the leftmost 10 bytes of the array is used. For this reason, the ldev should be loaded into the leftmost 10 bytes of the

#### 200-character array before the call is made.

It also may be important to understand that the system converts this parameter to a *pointer* before passing it to the intrinsic. It should *not* be coded as a pointer in the calling program, however.

itemnum 32-bit integer (required)

Specifies which operation is to be performed.

item 32-bit integer (required)

Itemnum/

**Mnemonic** Item Description

100/I32 Load Media:

Attempts to load the media (tape devices only).

101/I32 Online:

Programmatically places the peripheral online (tape

devices only).

This intrinsic is not supported for the following devices: 7974, 7976 and 7978A. If a call is made against one of these devices an error is returned. Only item number 100 is supported for the 7978B.

NOTE

A call with an item number 100 (load) to a device which is already loaded is acceptable (produces no harmful result). However a tape device would go offline (only an HPIB DAT drive would not go offline). It is recommended that this intrinsic be called with item 100 followed by 101 whenever it is used for a tape device.

## **Related Information**

None

## **HPDEVCREATE**

Provides an application interface to create a streams, fifo, and device link file.

## **Syntax**

```
CA
                         I32V
                                       I32V
HPDEVCREATE(pathname,path_syntax,path_length,status,
               I32V
           [,itemnum,item] [...]);
```

## **Parameters**

pathname

## 32-bit pointer to a packed array of characters (required)

The name of the device file to be created. If the path\_length does not indicate the length of the pathname, the device file name is assumed to be terminated with a null.

## path syntax 32-bit integer by value (optional)

Indicates the syntax of the name in the pathname parameter. The valid values are:

**MPE Escaped Syntax** 0 **MPE Only Syntax** 1 2 **POSIX Syntax** 

A value other than those listed above results in an error. The default value is 0 (MPE escaped syntax). MPE escaped syntax allows a name to be expressed in either MPE or POSIX syntax.

## path\_length 32-bit integer by value (optional)

Indicates the length of the name in the pathname parameter. A positive value is taken as the exact length of the name, excluding any terminating characters.

If an invalid character is found in the pathname, an error is returned. Passing a -1 value indicates that the length of the name is unknown. HPDEVCREATE parses the name in the pathname parameter until it finds either a terminating character, an invalid character, or the name is 1023 characters. Passing a value of zero indicates a null or empty name will result in an error. Passing a negative value other than -1 will result in an error.

Default is -1.

#### status

## 32-bit integer by reference (optional)

Returns an indication of the success or failure of the intrinsic call.

- If no errors or warnings occur, status returns 32-bits of zero.
- If errors or warnings occur, status is interpreted as two 16-bit fields:

# **Bits (0:16)** Comprise status.info. A negative value indicates an error condition, and a positive value indicates a warning condition.

# Bits (16:16) Comprise status.subsys. The value represents the subsystem that sets the status information. For HPDEVCREATE intrinsic, the subsystem is File System (143).

If the *status* parameter is not specified and an error occurs during the processing of HPDEVCREATE call, the calling process aborts.

## keyword# 32-bit integer by value (optional)

Specifies a keyword value used in combination with the corresponding **keyvalue** parameter. Specifies the type of device file options used to create a device file. Up to 32 **keyword/keyvalue** pairs may be specified in a call to HPDEVCREATE. The following table lists the defined **keyword/keyvalue** pairs. Specifying a keyword other than those below will result in a error.

- If duplicate keywords are specified in a call to HPDEVCREATE, the last keyvalue is used, and a warning is returned to the caller.
- If no keyword/keyvalue pairs are specified, an error is returned.

## keyvalue# Type varies by reference (optional)

The **keyvalue** parameter is matched with its corresponding keyword to pass information to HPDEVCREATE. If a keyword is specified and the keyvalue is not present, an error will occur.

Table 7-12. HPDEVCREATE Keywords/keyvalues

Key word	Туре	Description
0	None	End of option list.
		There is no corresponding keyvalue. Terminates the keyword/keyvalue list and is equivalent to not passing a keyword/keyvalue pair.

Table 7-12. HPDEVCREATE Keywords/keyvalues

Key word	Туре	Description
1	I32	Device File Category.
		This option allows you to create one of several types of device files. The following is a list of valid categories:
		1 FIFO
		Specifying this category creates a FIFO file. You can specify the ACD option with this item number. Any other option will result in an error.
		2 STREAMS
		Specifying this category creates a STREAMS file using the attributes specified in the major number (item 3), minor number (item 4), and the link name (item 5). If this category is specified, then the major or minor number options are required.
		3 DEVICE LINK
		Specifying this category creates a device_link file using the LDEV number specified in item 2 (LDEV). If you specify this category, then item 2 is required.
2	I32	LDEV
		Specifying this option causes a logical symbolic link to a device created using the LDEV numbet provided in the keyvalue parameter. This option is only valid when the device file category 3 (device link) is specified. If other options are specified, an error is returned.
3	I32	Major Number.
		This option allows specifications of device files in a traditional UNIX manner of major and minor numbers. If the major number is specified, the minor number option must also be specified, or an error is returned. The following major numbers are valid:
		1-254 Used to indicate a streams device file.
		Specifying a major number value other than 1-254 will result in an error.
4	I32	Minor Number.
		This option is used in conjunction with option 3 to provide UNIX compatible device specification. If the minor number is specified, the major number must be specified, or an error is returned. The interpretation of the minor number is dependent on the value of the major number. The minor number represents a streams connection to a driver.
		A minor number is valid in the range from 0 to 16777215 (represented by 24 bits).

Table 7-12. HPDEVCREATE Keywords/keyvalues

Key word	Туре	Description
5	CA	Link Name.
		This option may be used with the major and minor number options (3 and 4) when a streams device is being created. An error is returned if this option is specified with any device file category other than STREAMS.
		The maximum size of this option is 8 characters (from the NMMGR link screen). A character placed in the first element designates the delimiter used to search to the end of the character array. For example:
		%linkname% (% is the delimiter)
6	BA	Access Control Definition (ACD):
		Passes a byte array defining the access control definition (ACD) to be attached to the streams or FIFO file. The array has a length of 1 to 279 bytes. This option expects a trailing carriage return character as a delimiter. For example:
		(X:@.@;R,W:JOE.SYS;RACD:SUE.SMITH) <cr></cr>
		The <cr> is the carriage return character (13,0x0D).</cr>
		An error is returned if this item is specified when creating a device_link file.

## **Operation Notes**

When creating a device link, you are creating a symbol to a device with its default configuration parameters.

## **Related Information**

## **HPENBLTRAP**

NM callable only.

Selectively enables or disables arithmetic traps.

## **Syntax**

```
132V 132
HPENBLTRAP(mask,oldmask);
```

## **Parameters**

## mask 32-bit signed integer by value (required)

Passes a value indicating which arithmetic traps are enabled and which are not:

- If a bit is on (=1), the corresponding trap is enabled.
- If a bit is off (=0), the corresponding trap is disabled.

The bits and their associated arithmetic errors are

Bits	Value/Meaning
31:1	3000 mode floating-point divide by zero
30:1	Integer divide by zero
29:1	3000 mode floating-point underflow
28:1	3000 mode floating-point overflow
27:1	Integer overflow
26:1	3000 mode double-precision overflow
25:1	3000 mode double-precision underflow
24:1	$3000\ mode$ double-precision divide by zero
23:1	Decimal overflow
22:1	Invalid ASCII digit
21:1	Invalid decimal digit
19:2	Reserved for the operating system
18:1	Decimal divide by zero
17:1	IEEE floating-point, inexact result
16:1	IEEE floating-point underflow
15:1	IEEE floating-point overflow
14:1	IEEE floating-point divide by zero

13:1	IEEE floating-point, invalid operation
12:1	Range errors
11:1	Software-detected NIL pointer reference
10:1	Software-detected misaligned result of pointer arithmetic or error in conversion from long pointer to short pointer
9:1	Unimplemented condition traps
8:1	Paragraph stack overflow
7:1	3000 mode packed decimal error
1:7	Reserved for MPE/iX
0:1	Assertion trap

#### **NOTE**

The following apply to various trap conditions represented in the mask parameter:

- Native mode supports two floating-point formats: IEEE and 3000 mode. Both execute in native mode, but 3000 mode performs HP 3000 type manipulations. Since it is possible to use both formats during program execution, there are separate bits in the mask for enabling/disabling traps of these formats.
- Some error conditions specified are not strictly arithmetic traps (for example, range errors, nil pointers, and paragraph stack overflow).
   However, many arithmetic traps are caught by reserved instructions that raise the conditional traps. For this reason, all are enabled/disabled by HPENBLTRAP.
- Some of the instructions that raise conditional traps are reserved to indicate some of the above trap conditions. A nonreserved instruction is one not generated by a compiler. If a nonreserved instruction causes a conditional trap, this is reported as an unimplemented condition trap.

oldmask

#### 32-bit signed integer by reference (required)

Returns the value of the previous *mask* to the program.

## **Operation Notes**

Allows selective enabling or disabling of arithmetic traps. It provides more flexibility than the ARITRAP intrinsic, which collectively enables or disables traps.

There is a difference between arming and enabling traps:

- Enabling a trap means that the occurrence of a trap condition is not ignored.
- Arming a trap is required so that, on a trap condition, a user-written routine is invoked and can take appropriate recovery actions.

The following list summarizes what can occur when an arithmetic trap condition arises:

- If a trap is both enabled and armed, the user-written trap handler is invoked whenever a trap condition occurs.
- If a trap is enabled but not armed, one of two situations applies:
  - If a Pascal/XL TRY statement has been executed, control is passed to the recover block by doing an escape.
  - If a Pascal/XL TRY statement has not been executed, an error message is output and the process aborts.
- If a trap is disabled, irrespective of whether it is armed, the trap is ignored, and execution of the process continues without any interruption.

NOTE	By default, all traps except IEEE floating-point exceptions are enabled, and
	the system trap handler is armed. Many floating-point operations result in an
	inexact result. Consequently, most compiler libraries doing floating-point
	operations result in an inexact trap if the IEEE inexact result trap is enabled.

## **Condition Codes**

- CCE (2) Request granted. All traps were originally disabled.
- CCG (0) Request granted. At least one trap was originally enabled.
- CCL (1) Not returned.

## **Related Information**

Manuals Trap Handling Programmer's Guide

## **HPERRDEPTH**

NM callable only.

Returns the current depth of the process error stack.

## **Syntax**

```
I32 I32
HPERRDEPTH(depth, status);
```

## **Parameters**

depth 32-bit signed integer by reference (required)

Returns the current number of entries on the process error stack.

status 32-bit signed integer by reference (optional)

Returns the status of the HPERRDEPTH call. If no errors or warnings are encountered, status returns 32-bits of zero. If errors or warnings are encountered, status is interpreted as two 16-bit fields:

Bits (0:16) comprise *status.info*. A negative value indicates an error condition, and a positive value indicates a warning condition. Refer to the *MPE/iX Error Message Manual Volumes 1, 2 and 3* for a description of its value.

Bits (16:16) comprise *status.subsys*. The value represents the subsystem that set the status information. The subsystem identifier for HPERRDEPTH is 187.

Default = NIL

**CAUTION** 

If an error or warning is encountered and the *status* parameter was not specified, HPERRDEPTH causes the calling process to abort.

## **Operation Notes**

HPERRDEPTH can be used to check the depth of the error stack before using HPERRMSG.

**NOTE** 

With the exception of HPERRMSG, HPERRREAD, and HPERRDEPTH, all intrinsics that are called clear the process error stack.

If other intrinsics are called before or during the process of reading the error stack, then the stack is cleared and the information it contained is lost.

# Command Definitions (HP32208-HPLOACNMPROC) **HPERRDEPTH**

## **Related Information**

Manual MPE/iX Error Message Manual Volumes 1, 2 and 3

## **HPERRMSG**

NM callable only.

Obtains or displays error messages from the system catalog.

## **Syntax**

```
I32V I32V I32V I32V
HPERRMSG(displaycode,depth,errorproc,errornum,
CA I16 I32
buffer,buflength,status);
```

## **Parameters**

displaycode 32-bit signed integer by value (required)

Specifies the operation to be performed:

Value	Meaning
1	Dump the error stack to \$STDLIST and display any errors that are detected by HPERRMSG (returned in status).
2	Display to \$STDLIST the error message corresponding to the value in errornum and display any errors that are detected by HPERRMSG (returned in status).
3	Obtain the error message corresponding to the value in errornum and place it in the buffer specified by buffer.
4	Display to \$STDLIST the number of stack errors specified in depth and display any errors detected by HPERRMSG (returned in status).
5	Display to \$STDLIST the error message corresponding to errornum. Do not display any errors that are detected by HPERRMSG (returned in status), but save information in the status parameter.
6	Obtain the subsystem/error identification number corresponding to the error number in errornum, and place it in the buffer specified by buffer.
7	Get messages for the number of stack errors specified in depth and place them in the buffer specified by buffer. The contents of buffer contains the same information as if the user had specified displaycode 4, including errors that are detected by HPERRMSG. All messages are separated by carriage return/line feed characters.
8	Dump the error stack to the buffer specified by buffer. The result is the same as with displaycode 1, except

**HPERRMSG** 

that the messages are placed in *buffer*, separated by carriage return/line feed characters.

depth 32-bit signed integer by value (optional)

Specifies the number of error entries from the stack that are to be displayed. A 1 (one) implies the last error entry made.

Default = 0

errorproc 16-bit signed integer (reserved)

Do not specify this parameter, but maintain parameter position.

Default = 0

errornum 32-bit signed integer by value (optional)

Passes a subsystem error identification number whose corresponding message from the system catalog is to be displayed or returned. An *errornum* is interpreted as two 16-bit fields.

Bits (0:16) comprise *status.info*. A negative value indicates an error condition, and a positive value indicates a warning condition.

Bits (16:16) comprise *status.subsys*. The value represented by these bits defines the subsystem that set the status information.

If not specified, defaults to 0.

buffer character array (optional)

Specifies the buffer where text from the system catalog error messages are to be placed.

If not specified, defaults to NIL.

buflength 16-bit signed integer by reference (optional)

Passes the length of the buffer input:

- As an input parameter, the length of the buffer where the error messages are to be placed. If the resulting messages are longer than this length, they are truncated. This procedure does not verify that the <code>buffer</code> parameter has enough storage to hold the number of bytes specified by <code>buflength</code>. If there is not enough storage, the caller's stack may be corrupted.
- As an output parameter, the actual length (in bytes) of the messages that were returned.

If buffer is specified, buflength must also be specified.

If not specified, defaults to NIL.

status 32-bit signed integer by reference (optional)

Returns the status of the HPERRMSG call. If no errors or warnings are encountered, status returns 32-bits of zero. If errors or warnings are encountered, errornum is interpreted as two 16-bit fields.

Bits (0:16) comprise *status.info*. A negative value indicates an error condition, and a positive value indicates a warning condition. Refer to the *MPE/iX Error Message Manual Volumes 1, 2 and 3* (32650-90066, 32650-90152, and 32650-90368) for a description of its value.

Bits (16:16) comprise status. subsys. The value represented by these bits defines the subsystem that set the status information. The subsystem identifier for HPERRMSG is 187.

If not specified, defaults to NIL.

#### **CAUTION**

If an error or warning is encountered and the *status* parameter was not specified, HPERRMSG causes the calling process to abort.

## **Operation Notes**

Allows the user to obtain or display error messages from the system catalog by supplying the corresponding error statuses. The caller can supply a status whose corresponding message is to be displayed, or specify that the messages corresponding to one or more errors in the process error stack be displayed. The caller can optionally provide a buffer and ask that the error messages be placed in that buffer rather than be displayed to the user.

For errors that are displayed from the process error stack, any parameters that were pushed with the errors are inserted into the corresponding messages. Also, when dumping the entire stack, the user is warned if any entries on the process stack were overwritten. (This happens if more than 16 entries were pushed onto the stack.) If any entries were overwritten, the oldest entries are the ones lost.

#### **NOTE**

With the exception of HPERRMSG, HPERRREAD, and HPERRDEPTH, all intrinsics that are called clear the process error stack.

If other intrinsics are called before or during the process of reading the error stack, then the stack is cleared and the information it contained is lost.

#### **NOTE**

The internal software which moves error codes onto the error stack is a proprietary part of the MPE/iX operating system. Hewlett-Packard currently provides no user-callable procedure to move error codes onto the error stack.

#### **Related Information**

Manual MPE/iX Error Message Manual Volumes 1, 2 and 3

## **HPERRREAD**

NM callable only.

Reads any specified error from the process stack.

## **Syntax**

I32V I32 I32 I32 HPERRREAD(depth,errornum,procnum,status

## **Parameters**

## depth 32-bit signed integer by value (required)

Passes the index of the stack entry to read from. A 1 (one) implies the last entry that was pushed. Specification of depth equal to that of the actual stack depth implies the oldest entry on the stack. An error is returned if the value of this parameter does not correspond to an error in the stack.

## errornum 32-bit signed integer by reference (required)

Returns the error status that was read from the stack. This value is only valid if *status* is zero.

Bits (0:16) comprise *status.info*. A negative value indicates an error condition, and a positive value indicates a warning condition.

Bits (16:16) comprise *status.subsys*. The value represented by these bits defines the subsystem that set the status information.

#### procnum 32-bit signed integer by reference (optional)

Do not specify this parameter. Instead, maintain the parameter position with a comma. Always returns zero.

If not specified, defaults to NIL.

#### status 32-bit signed integer by reference (optional)

Returns the status of the HPERREAD call. If no errors or warnings are encountered, status returns 32-bits of zero. If errors or warnings are encountered, errornum is interpreted as two 16-bit fields.

Bits (0:16) comprise status.info. A negative value indicates an error condition, and a positive value indicates a warning condition. Refer to the MPE/iX Error Message Manual Volumes 1, 2 and 3 for a description of its value.

Bits (16:16) comprise *status.subsys*. The value represented by these bits defines the subsystem that set the status information. The subsystem identifier for HPERRREAD is 187.

If not specified, defaults to NIL.

CAUTION	If an error or warning is encountered and the status parameter was not
	specified, HPERRREAD causes the calling process to abort.

## **Operation Notes**

Allows the user to read any specified error from the process stack. The user specifies how far down into the stack to read, and the corresponding error status is returned in <code>errornum</code>. If any parameters were pushed onto the stack with the specified error, this intrinsic does not return them. Refer to the <code>HPERRMSG</code> intrinsic for information on how to display errors with their parameters.

NOTE	With the exception of HPERRMSG, HPERRREAD, and HPERRDEPTH, all intrinsics that are called clear the process error stack.
	If other intrinsics are called before or during the process of reading the error stack, the stack is cleared, and the information it contained is lost.
NOTE	The internal software which moves error codes onto the error stack is a proprietary part of the MPE/iX operating system. Hewlett-Packard currently provides no user-callable procedure to move error codes onto the error stack.

## **Related Information**

Manual MPE/iX Error Message Manual Volumes 1, 2 and 3

## **HPFADDTOPOINTER**

NM callable only.

This routine can be used to perform arithmetic on a 64-bit pointer value. Byte offsets can be added to or subtracted from a pointer by specifying eithger a positive or negative *offset* value.

## **Syntax**

## **Parameters**

base\_ptr 64-bit pointer by reference (required)

The base\_ptr can be a 64-bit pointer to an object of any type.

offset 64-bit signed integer by reference (required)

The offset can be any positive or negative value. Specifying a positive value will move the return\_ptr forward from the previous base\_ptr, while a negative value will move the return\_ptr backward from the base\_ptr

return\_ptr 64-bit pointer by reference (required)

The return\_ptr is an output parameter that will have the new pointer value returned to it. It can be a 64-bit pointer to an object of any type

status 32-bit signed integer by reference (optional)

Returns the status of the HPFADDTOPOINTER call. If no errors or warnings are encountered, status returns 32 bits of zero. If errors or warnings are encountered, status is interpretted as two 16-bit fields.

Bits (0:16) comprise status.info. A negative value indicates an error condition and a negitive value indicates a granting and thin

tion, and a positive value indicates a warning condition.

Bits (16:16) comprise status.subsys. The value represents the subsystem

that set the status information.

## **Operation Notes**

No attemt is made to verify that the pointer value returned is a legitimate pointer to a valid object. Any invalid pointers will be detected and generate errors when the pointers are dereferenced.

## **Related Information**

Manual Accessing Files Programmer's Guide

## **HPFFILLDATA**

NM callable only.

This routine can be used to efficiently initialize a buffer with a specified character value.

## **Syntax**

```
I64 @64 CV I32 HPFFILLDATA(count,buffer_ptr,fill_char,status,
```

## **Parameters**

count 64-bit signed integer by reference (required)

A positive count of the number of bytes in the buffer indicated by the

buffer\_ptr parameter that should be initialized.

buffer\_ptr 64-bit pointer by value (required)

A pointer to the buffer that should be initialized. The buffer\_ptr may point to any valid object in your stack, heap, or a file that has been opened with

user mapped access.

fill\_char Character value by value (required)

The character value that should be used to initialize the specified buffer. Any value in the range of 0 through 255 can be specified, including all

printable and non-printable ASCII characters.

status 32-bit signed integer by reference (optional)

Returns the status of the HPFFILLDATA call. If no errors or warnings are encountered, status returns 32 bits of zero. If errors or warnings are

encountered, *status* is interpretted as two 16-bit fields.

Bits (0:16) comprise status.info. A negative value indicates an error condi-

tion, and a positive value indicates a warning condition.

Bits (16:16) comprise status.subsys. The value represents the subsystem

that set the status information.

## **Operation Notes**

None.

## **Related Information**

Manual Accessing Files Programmer's Guide

## **HPFMOVEDATA**

NM callable only.

This routine can be used to efficiently move data from a source buffer to a target buffer.

## **Syntax**

I64 @64 @64 I32
HPFMOVEDATA(count, source\_ptr, target\_ptr, status,

## **Parameters**

## count 64-bit signed integer by reference (required)

The count parameter allows the caller to specify the number of bytes to move from the source buffer to the target buffer.

## source\_ptr 64-bit pointer by value (required)

The source\_ptr can be a 64-bit pointer to any valid object that the calling process has access to. The buffer may be in the caller's stack, heap, or obtained by opening a file with user mapped access

## target\_ptr 64-bit pointer by value (required)

The target\_ptr can be a 64-bi pointer to any valid object that the calling proceThis intrinsic is especially useful when the source and target buffers are overlapping. The HPFMOVEDATARTOL intrinsic is typically used when the target buffer's address is to the right (larger) of the source buffer's address. Moving the data from the right to the left ensures that the data in the source buffer is copied to the target buffer before it is overwritten itselfss has access to. The buffer may be in the caller's stack, heap, or obtained by opening a file with user mapped access.

## status 32-bit signed integer by reference (optional)

Returns the status of the HPFMOVEDATA call. If no errors or warnings are encountered, status returns 32 bits of zero. If errors or warnings are encountered, *status* is interpretted as two 16-bit fields.

Bits (0:16) comprise status.info. A negative value indicates an error condition, and a positive value indicates a warning condition.

Bits (16:16) comprise status.subsys. The value represents the subsystem that set the status information.

## **Operation Notes**

When calling the HPFMOVEDATA intrinsic it is important to ensure that the source and target buffers are not overlapping. The results of a HPFMOVEDATA call when source and target buffers are overlapping are undefined. If source and target buffers are overlapping, the HPFMOVEDATALTOR or HPFMOVEDATARTOL intrinsics should be used.

# **Related Information**

Manual Accessing Files Programmer's Guide

## **HPFMOVEDATALTOR**

NM callable only.

This routine can be used to efficiently move data from a source buffer to a target buffer. If the source and target buffers were viewed horizontally, like a line of text, the data movement is performed by starting at leftmost position of the source buffer (to the leftmost position of the target buffer) and proceeding to the rightmost

## **Syntax**

164 @64 @64 I32
HPFMOVEDATALTOR(count, source\_ptr, target\_ptr, status,

#### **Parameters**

count 64-bit signed integer by reference (required)

The count parameter allows the caller to specify the number of bytes to

move from the source buffer to the target buffer.

source\_ptr 64-bit pointer by value (required)

The source\_ptr can be a 64-bit pointer to any valid object that the calling process has access to. The buffer may be in the caller's stack, heap, or

obtained by opening a file with user mapped access

target\_ptr 64-bit pointer by value (required)

The target\_ptr can be a 64-bi pointer to any valid object that the calling process has access to. The buffer may be in the caller's stack, heap, or

obtained by opening a file with user mapped access.

status 32-bit signed integer by reference (optional)

Returns the status of the HPFMOVEDATALTOR call. If no errors or warnings are encountered, status returns 32 bits of zero. If errors or warnings

are encountered, status is interpretted as two 16-bit fields.

Bits (0:16) comprise status.info. A negative value indicates an error condi-

tion, and a positive value indicates a warning condition.

Bits (16:16) comprise status.subsys. The value represents the subsystem

that set the status information.

## **Operation Notes**

This intrinsic is especially useful when the source and target buffers are overlapping. The HPFMOVEDATALTOR intrinsic is typically used when the target buffer's address is to the left (smaller) of the source buffer's address. Moving the data from the left to the right ensures that the data in the source buffer is copied to the target buffer before it is overwritten itself.

# **Related Information**

Manual Accessing Files Programmer's Guide

## **HPFMOVEDATARTOL**

NM callable only.

This routine can be used to efficiently move data from a source buffer to a target buffer. If the source and target buffers were viewed horizontally, like a line of text, the data movement is performed by starting at rightmost position of the source buffer (to the rightmost position of the target buffer) and proceeding to the leftmost

## **Syntax**

I64 @64 @64 I32
HPFMOVEDATARTOL(count, source\_ptr, target\_ptr, status,

#### **Parameters**

count 64-bit signed integer by reference (required)

The count parameter allows the caller to specify the number of bytes to

move from the source buffer to the target buffer.

source\_ptr 64-bit pointer by value (required)

The source\_ptr can be a 64-bit pointer to any valid object that the calling process has access to. The buffer may be in the caller's stack, heap, or

obtained by opening a file with user mapped access

target\_ptr 64-bit pointer by value (required)

The target\_ptr can be a 64-bi pointer to any valid object that the calling process has access to. The buffer may be in the caller's stack, heap, or

obtained by opening a file with user mapped access.

status 32-bit signed integer by reference (optional)

Returns the status of the HPFMOVEDATARTOL call. If no errors or warnings are encountered, status returns 32 bits of zero. If errors or warn-

ings are encountered, status is interpretted as two 16-bit fields.

Bits (0:16) comprise status.info. A negative value indicates an error condi-

tion, and a positive value indicates a warning condition.

Bits (16:16) comprise status.subsys. The value represents the subsystem

that set the status information.

## **Operation Notes**

This intrinsic is especially useful when the source and target buffers are overlapping. The HPFMOVEDATARTOL intrinsic is typically used when the target buffer's address is to the right (larger) of the source buffer's address. Moving the data from the right to the left ensures that the data in the source buffer is copied to the target buffer before it is overwritten itself.

# **Related Information**

Manual Accessing Files Programmer's Guide

## **HPFIRSTLIBRARY**

NM callable only.

Returns the file name of the first executable library (XL) in the binding sequence of the calling process.

## **Syntax**

#### **Parameters**

## formaldesig character array (required)

Returns the fully qualified MPE syntax file name of the first XL in the binding sequence of the calling process.

The <code>formaldesig</code> parameter must be at least 28 bytes in length in order to contain the longest possible MPE syntax file name with delimiters. The lockword is not returned. The first and last characters of the returned value are blanks that act as delimiters.

#### status 32-bit signed integer by reference (optional)

HPFIRSTLIBRARY returns a NM Loader error 128 when the first library name cannot be represented using the syntax that the user specifies.

### 1ength 32-bit signed integer by reference (optional)

Returns the length of formaldesig parameter. The length includes the surrounding delimiters.

#### firstlib character array (optional)

Returns the absolute pathname or fully qualified MPE syntax name of the first executable library in the binding sequence of the calling process.

The firstlib parameter contains the name with delimiters. The first and last characters of the returned value are blanks that act as delimiters.

#### firstlib\_length 32-bit signed integer by reference (optional)

On input, the firstlib\_length parameter specifies the maximum firstlib length in bytes.

On output, the firstlib\_length parameter returns the actual length of firstlib. The length includes the surrounding delimiters.

If firstlib\_length is incorrect when input, variables allocated near firstlib can be overwritten, or an error could occur. If the

firstlib\_length parameter is not specified, HPFIRSTLIBRARY determines if the firstlib parameter is long enough to hold the first library name to be returned.

Note that a value is not returned in firstlib\_length if the firstlib parameter is not specified.

### firstlib\_syntax 32-bit signed integer by reference (optional)

On input, the <code>firstlib\_syntax</code> parameter specifies the syntax that will be used when <code>HPFIRSTLIBRARY</code> returns a name in the <code>firstlib</code> parameter.

On output, the <code>firstlib\_syntax</code> parameter returns the syntax that is actually used. This is only useful when MPE-escaped syntax is specified on input and the name can legally be either an MPE syntax name or an HFS syntax name.

Note that a value is not returned in <code>firstlib\_syntax</code> if the <code>firstlib</code> parameter is not specified. The possible syntaxes are MPE-escaped syntax (0), MPE-only syntax (1), and HFS syntax (2)/.

Default is MPE-only syntax.

## **Operation Notes**

This intrinsic searches files in the binding sequence for a procedure, beginning with the first XL. The first XL is the second file in the binding sequence (located immediately after the program file).

## **Related Information**

Manual Resource Management Programmer's Guide

## **HPFMTCALENDAR**

## NM callable only.

This intrinsic handles HPCALENDAR format. It does the same job as FMTCALENDAR except that it accepts the 32-bit integer returned by HPCALENDAR intrinsic.

## **Syntax**

I32V CA

HPFMTCALENDAR (date, formatdate)

#### **Parameters**

date is a 32-bit signed integer by value

This holds the calendar date, in the same format as the HPCALENDAR

intrinsic (that is date type 4).

formatdate returns the formatted calendar date in a 17-character array. If theday of

the month is less than 10, a blank precedes it. For example,

FRI, JAN 6, 1989

## **Operation Notes**

## **Related Information**

Intrinsics HPCALENDAR, HPDATECONVERT, HPDATEFORMAT, HPDATEOFFSET,

HPDATEVALIDATE, HPFMTCALENDAR

### **HPFOPEN**

NM callable only.

Creates file objects and supports FIFO files.

## **Syntax**

NOTE

Up to 41 itemnum/item pairs can be specified.

## **Parameters**

filenum

## 32-bit signed integer by reference (required)

Returns a file descriptor for a FIFO file.

Can be used safely with all file system intrinsics that require a 16-bit file number to be passed in the intrinsic call (for example, FREAD, FWRITE, FCLOSE).

status

## 32-bit signed integer by reference (optional)

Returns the status of the HPFOPEN call. If no errors or warnings are encountered, status returns 32-bits of zero. If errors or warnings are encountered, status is interpreted as two 16-bit fields:

Bits (0:16) comprise *status.info*. A negative value indicates an error condition, and a positive value indicates a warning condition. Refer to the *MPE/iX Error Message Manual Volumes 1, 2 and 3* for a description of its value.

Bits (16:16) *comprise.status.subsys*. The value represents the subsystem that set the status information. The subsystem identifier for HPFOPEN is 143.

#### **CAUTION**

If an error or warning is encountered and the *status* parameter was not specified, HPFOPEN causes the calling process to abort.

itemnum

#### 32-bit signed integer by value (optional)

Passes the item number.

item

## type varies by reference (optional)

Passes and/or returns the option indicated by the corresponding *itemnum* parameter.

#### **NOTE**

An *itemnum* takes precedence over any previously specified duplicate *itemnum*. Any duplicated *itemnum* is flagged as a warning.

## Itemnum/ Mnemonic

### **Item Description**

0

End of option list:

There is no corresponding *item*. The absence of an *itemnum* after the last *itemnum*, *item* pair is equivalent to specifying this option.

## 2/CA Formal designator:

Passes a formal file designator that is interpreted according to MPE-escaped semantics (unless another syntax has been chosen via item 41). The first charater is interpreted as a delimiter, and all subsequent characters, up to the next occurrence of the delimiter, comprise the formal designator. The file name must be terminated by a nonalphanumeric character other than a period (.), a slash (/), a hyphen (-), and an underscore (\_). Use of matched starting and ending name delimiters (a quoted name) alleviates the need for a terminating character other than the quote characters.

The file referred to by <code>formaldesig</code> can be either an MPE file (i.e., one that uses MPE syntax) or it can follow HFS syntax. If <code>formaldesig</code> follows MPE syntax, the file name can include password, group, and account specifications. The file name can backreference a file equation and optionally be preceded by an asterisk. If <code>formaldesig</code> follows HFS syntax, the file name must start with either a dot (.) or a slash (/).

The file referred to by <code>formaldesig</code> may reside either in an MPE group or in an HFS directory. For files located in HFS directories, traverse directory entries (TD) access is required to all directories specified in <code>formaldesig</code>. If there is no TD access, <code>HPFOPEN</code> fails and a value of <code>-180</code> is returned in the <code>status.info</code> parameter. If you are using <code>HPFOPEN</code> to create a file or hierarchical directory and you lack create directory entry (CD) access, <code>status.info</code> will return a value of <code>-179</code>.

If formaldesig is an escaped pathname:

- you cannot reference remote files
- it cannot express a name equivalent to filename:envid
- you cannot use the device parameter (device=node#) to specify the remote location of a device

If formaldesig is the name of a user-defined file, it can begin with an asterisk (\*). If formaldesig is the name of a system-defined file, it can begin with a dollar sign (\$). When creating a KSAM file, formaldesig must be a unique file name, that is, one not currently existing in the permanent file directory.

The formal file designator can contain command interpreter variables and

expressions that are evaluated before formaldesig is parsed and validated.

As the default, HPFOPEN creates a nameless file that can be read or written to, but not saved. (The domain option of a nameless file must specify a new file unless it is a device file.)

The following are examples of valid formal file designators:

```
&file/lock.group.account:node.dest.level&
&filename&
&!myfile&
&!afile/![FINFO("!afile",33)]&
```

The following are examples of invalid formal file designators:

```
"filename.group (missing delimiter ("))
file.group" ('f' is used as delimiter, missing at end)
```

(ASC) It is recommended that this <code>itemnum</code>, <code>item</code> pair be used for asynchronous devices.

When you use HPFOPEN to open a file, you may use either <code>itemnum=2</code> or <code>itemnum=51</code>; you cannot use both.

#### 3/I32 Domain:

Passes a value indicating which file domain the system searches to locate the file. A nameless disk file must always be a new file.

A device file (such as a tape drive, terminal, spooled printer or hot printer) always resides in the system file domain (permanent file directory). Always specify a device file as old or permanent.

The following values are valid:

0	The file is a new temporary file. It is not placed in a directory.
1	The file is a permanent file, found in the system file domain.
2	The file is a temporary file, found in the job file domain.
3	The file is an old (permanent or temporary) file. The job file domain is searched first. If the file is not found, the system file domain is searched.
4	The file is created, placed in the permanent file directory, and becomes a permanent file.

Hierarchical directories must be created in the permanent file domain by specifying the create file domain (4).

Default: 0

## 5/I32 Designator:

Passes a value indicating a special file opening. Any of the following special files can be specified with the <code>itemnum=2</code>. For example, a file name of \$STDLIST opens the standard list device. The following values are valid:

0	Allows all other options to specify the file
1	The actual file designator is $\$\mathtt{STDLIST}.$
2	The actual file designator is ${\tt NEWPASS}.$
3	The actual file designator is \$OLDPASS.
4	The actual file designator is $\$STDIN$ .
5	The actual file designator is $\$STDINX$ .
6	The actual file designator is \$NULL.

Default: 0

For example, if MYFILE is passed in *itemnum*=2, then using *itemnum*=5 and *item*=4 to equate it with \$STDIN is equivalent to the file equation FILE MYFILE=\$STDIN.

This option is not equated with *itemnum*=2 if both of the following conditions are true:

- The *itemnum*=9 option allows file equations for the file opening.
- An explicit or implicit FILE command equating the formal file designator to a different actual file designator occurs in the job/session.

A leading \* in a formal file designator passed by itemnum=2 overrides an itemnum=9 option.

#### 6/I32 Record format:

Passes a value indicating the internal record structure desired for the file. This option is applicable only at file creation.

The following values are valid for records:

0	Fixed-length
1	Variable-length
2	Undefined-length (no implied structure)
9	Byte stream
10	Hierarchical directory

Default: 0

Byte stream record format may be specified only for standard disk files (itemnum 10 equal to 0). Hierarchical directory record format is the the default record format when creatinng a directory (itemnum 10 equal to 9). Itemnum 10 equal to 9 is the only record format which may be specified when creating a directory. Hierarchical record format is only specified for the directory file type. Record formats not implemented for the specified file type are ignored. Byte stream and hierarchical directory record

formats are supported only on disk devices.

(ASC) This *itemnum*, *item* pair is ignored for files opened on a terminal; records of files on terminals are of undefined length. If the file is to be redirected to tape or disk, set the value to 0 (fixed-length).

FIFO file must be created with the byte streams (9) record format.

## 7/I32 Carriage-control:

Passes a value indicating whether or not a carriage-control directive is supplied in the calling sequence of each FWRITE call that writes records onto the file. This option is applicable only at file creation.

The following values are valid:

0 No carriage-control directive expected

1 Carriage-control directive expected

Default: 0

Carriage-control is defined only for ASCII files. This option and itemnum=53 are exclusive, and attempts to open new files with both binary and carriage-control directives result in an access violation.

A carriage-control character passed through the <code>control</code> parameter of <code>FWRITE</code> is recognized for files with carriage-control specified in <code>HPFOPEN/FOPEN</code>. Embedded control characters are treated as data on files where no carriage-control is specified, and spacing is not invoked for the file. Specify spacing action on files where carriage-control has been specified by either embedding the control in the record, indicated with a <code>control</code> parameter in the call to <code>FWRITE</code>, or by sending the control code directly through the <code>control</code> parameter of <code>FWRITE</code>.

If a carriage-control character is sent to a file where the control cannot be executed directly (for example, line spacing characters sent to a disk or tape file), the control character is embedded as the first byte of the record. Therefore, the first byte of each record in a disk file having carriage-control characters enabled contains control information. If carriage-control characters are sent to other types of files, the control is transmitted to the driver.

Control codes %400 through %403 are remapped to %100 through %103, so that they fit into one byte and can be embedded. Records written to the line printer with control codes %400 through %403 should contain only control information.

Records written with control codes %400 through %403 and no data (count=0, or embedded control and count=1) does not cause physical I/O.

For computing record size, the file system considers carriage-control information as part of the data record. Therefore, specifying the carriage-control option adds one byte to the record size when the file is originally created. For example, a specification of

REC=-132,1,F,ASCII; CCTL results in a recsize of 133 bytes.

Generally, the entire record can be read. Refer to the table listing the item values returned by the FFILEINFO intrinsic. However, on writes to files where carriage-control characters are specified, the data transferred is limited to recsize-1 unless a control of one is passed, indicating the data record is prefixed with embedded carriage-control characters.

The value of this *itemnum* is ignored when a byte stream or hierarchical directory is created. Byte stream files and hierarchical directories are created without carriage control (NOCCTL).

## 8/CA Enable tape label:

Passes the tape label name of a labeled tape. The name must follow the ANSI standards for tape label names. The name consists of <=6 printable characters that identify the volume. In a multivolume set, only the first tape label can be specified.

Default: a null tape label

A character placed in the first element designates the delimiter used by HPFOPEN to search for the end of the character array. The delimiter can appear again only following the last valid character of the character array, for example:

%volid% (% is the delimiter, volid is the designator)

fabcxyzf (f is the delimiter, abcxyz is the designator)

(ASC) Not used for asynchronous devices.

## 9/I32 Disallow file equation:

Passes a value indicating whether or not file equations are allowed. A leading \* in a formal file designator overrides the setting to disallow file equations.

The following values are valid:

O Allow file equations to override programmatic or system-defined file specifications.

Disallow file equations from overriding programmatic or system-defined file specifications.

File equations can be enabled for escaped pathnames expressed using MPE-escaped name semantics or names expressed using POSIX name semantics, but a matching file equation is not found since the file designator on the left side of a file equation can only be expressed using MPE-only syntax.

Default: 0

#### 10/I32 File type:

Passes a value indicating the internal record structure used to access records in the file. If the file is old, this option is ignored. Specifying an <code>itemnum=5</code> value other than zero overrides this option. This option is applicable only at file creation.

0	Standard (STD) file
1	KSAM/3000 file
2	Relative I/O (RIO) file
3	KSAM XL file
5	NM spoolfile
4	Circular (CIR) file
6	Message (MSG) file
7	KSAM 64 file
9	Directory

Default: 0

Hierarchical directories must be created in the permanent file domain.

KSAM/3000 (1), RIO (2) and CIR (4) file types may only be created using names belonging to the MPE name space.

(ASC) Set the value to 0 for asynchronous devices.

## 11/I32 Access type:

Passes a value indicating the type of access intended for the file. This option restricts/allows usage of the file system intrinsics.

The following values are valid:

0	Read access only, if the file's security provisions allow read
	access. FWRITE, FUPDATE, and FWRITEDIR intrinsic calls
	cannot reference this file. The end-of-file (EOF) is not
	changed; the record pointer starts at zero. (Default)

Write access only, if the file's security provisions allow write access. (This only applies if the file is not open with shared access, otherwise you are given a "2" access) Any data written in the file prior to the current HPFOPEN request is deleted. FREAD, FREADSEEK, FUPDATE, and FREADDIR intrinsic calls cannot reference this file. The EOF is set to zero; the record pointer starts at zero. On magnetic tape an EOF is written to the tape when the file is closed even if no data is written.

Write-Save access only, if the file's security provisions allow write access. Previous data in the file is not deleted. FREAD, FREADSEEK, FUPDATE, and FREADDIR intrinsic calls cannot reference this file. The EOF is not changed; the record pointer starts at zero. Therefore, data is overwritten if FWRITE is called. The system changes this value to append for message files.

- Append access only, if the file's security provisions allow either append or write access. FREAD, FREADDIR, FREADSEEK, FUPDATE, FSPACE, FPOINT, and FWRITEDIR intrinsic calls cannot reference this file. The record pointer is set to EOF prior to each FWRITE. For disk files, the EOF is updated after each FWRITE call. Therefore, data cannot be overwritten.
- Read/Write (I/O) access only, if the file's security provisions allow both read and write access. If both read and write access are not allowed, the access type is limited to that specified in the security provisions (either read or write). Any file intrinsic can be issued except FUPDATE for this file. The EOF is not changed; the record pointer starts at zero. This option is not valid for message files.
- 5 Update access only, if the file's security provisions allow both read and write access. If both read and write access are not allowed, the access type is limited to that specified in the security provisions (either read or write). All file intrinsics can be issued, including FUPDATE, for this file. The EOF is not changed; the record pointer starts at zero. This option is not valid for message files.
- Execute access only, if the file's security provisions allow execute access. This allows read/write access to any loaded file. The program must be running in privileged mode to specify execute access. This option is not valid for message files.
- Execute-Read access only, if the file's security provisions allow execute access. This allows only read access to a loaded file. The program must be running in PM to specify execute-read access. This is changed to execute access for KSAM, CIR, and RIO files. Not valid for message files.
- Reserved for MPE/iX. No access, opens the file or directory without any access checking. A process must be executing in system code to use this access type.
- 9 Directory read access, opens a directory for directory read access. Directories can only be opened for no access or directory read access. Files cannot be opened for directory read access.

FIFO files should be opened for Read Access Only (0) or Write Access Only (1). Other access types can cause unexpected results to occur.

#### 12/I32 Dynamic locking:

Passes a value enabling/disabling file locking for the file. When specified, the FLOCK and FUNLOCK intrinsics can be used to dynamically permit/restrict concurrent access to a disk file by other processes at specified times.

The following values are valid:

O Disallow dynamic locking/unlocking

1 Allow dynamic locking/unlocking

Default: 0

The process can continue this temporary locking/unlocking until it closes the file. If several accessors are sharing the file, they must all specify, or not specify, this option. For example, if a file is opened with the dynamic locking option enabled, and a subsequent accessor tries to open the file with dynamic locking disabled, that subsequent attempt to open fails.

Dynamic locking/unlocking is possible through the equivalent of a global resource identification number (RIN) assigned to the file and temporarily acquired by HPFOPEN.

Accessors that have opened a file with the dynamic locking option enabled must access the file through the FLOCK and FUNLOCK intrinsics to gain exclusive access to the file. Since the use of these intrinsics is discretionary, however, all accessors must agree to use FLOCK and FUNLOCK when writing to a file to guarantee exclusive access. File locking is advised, but is not mandated by MPE/iX.

Lock access must be at the account, group, and file levels for HPFOPEN to grant this option. (Lock access is available if lock, execute, append, or write access is set at these levels.) This option is ignored for files not residing on disk.

This *itemnum* may only be specified with the disallow dynamic locking value (0) when used with directories.

(ASC) Not used for asynchronous devices.

#### 13/I32 Exclusive:

Passes a value indicating continuous exclusive access to the file, from open to close. Use this option when performing a critical operation (for example, updating the file).

The following values are valid:

Exclusive access. After the file is opened, any additional HPFOPEN/FOPEN requests for this file, whether issued by this process or another process, are prohibited until this process issues the FCLOSE request or terminates. If any

2

process is already accessing this file when an HPFOPEN/FOPEN call is issued with exclusive access specified, an error status is returned to the process. If another HPFOPEN/FOPEN call is issued for this file while exclusive access is in effect, an error code is returned to the process that issued that HPFOPEN/FOPEN call. Request exclusive access only if the lock access mode is allowed by the security provisions for the file. For message files, specifying this value means that there can be only one reader and one writer.

Exclusive access cannot be used with directories.

Exclusive decess carried be used with an ectories

Read-Share access (semi-exclusive access). After the file is opened, concurrent write access to this file through another HPFOPEN/FOPEN request is prohibited, whether issued by this process or another process, until this process issues the FCLOSE request or terminates. A subsequent request for the read/write or update itemnum=11 obtains read access. However, other types of read access are allowed. If a process already has write access to the file when this HPFOPEN call is issued. an error code is returned to the calling process. If another HPFOPEN/FOPEN call that violates the read-only restriction is issued while read-share access is in effect. that call fails and an error code is returned to the calling process. You can request read-share access only if you are allowed the lock access mode by the security provisions for the file. For message files, specifying this value means that there can be multiple readers, but only one writer.

Share access. After the file is opened, this permits concurrent access to this file by any process, in any access mode, subject to other basic security provisions in effect. For message files, specifying this value means that there can be multiple writers and one reader.

Default: 0

(ASC) This option is ignored for devices.

FIFO files should be opened for Share Access (3). Other exclusive accesses to file will cause unexpected results to occur.

#### 14/I32 Multiaccess:

Passes a value indicating how the file's record pointer is to be shared. This option is useful for sharing standard input devices where there is some natural sequence of access to the file. This option permits processes located in different jobs or sessions to open the same file and share that file's record pointer.

The following values are valid:

No multiple process access allowed. A unique record pointer is created for this access to the file. For message files, the file system sets the multiaccess option to 2 when a zero is specified for this option.

Intrajob multiprocess access allowed. A record pointer is shared with all other opened files of the same name in the same job/session who opened the file with <code>itemnum=14</code> is set to either 1 or 2.

Interjob multiprocess access allowed. A record pointer is shared with all other opened files of the same name on the system. This is the same as specifying the GMULTI option in a FILE command.

#### Default: 0

Native byte stream access (see item 77) is opened regardless of the value of this *itemnum*. This *itemnum* is also ignored for directories since it is not applicable.

(ASC) Not used for asynchronous devices.

#### 15/I32 Multirecord:

Passes a value indicating that individual read or write requests are not confined to record boundaries.

The following values are valid:

O Nonmultirecord mode (NOMULTI)

1 Multirecord mode (MULTI)

#### Default: 0

If the number of half words or bytes to be transferred (specified in the <code>length</code> parameter of the read or write request) exceeds the size of the physical record (that is, a block) that is referenced, the remaining half words or bytes are taken from subsequent successive records until the number specified by <code>length</code> has been transferred. For message (MSG) files not accessed with <code>itemnum=17</code> enabled, the file system sets this option to zero. This option is available only if <code>itemnum=46</code> is set to 1.

(ASC) This option is not used for printers.

### 16/I32 Nowait I/O:

Allows the accessor to initiate an I/O request and to have control returned before the completion of the I/O. This option implies the inhibit buffering option; if NOBUF is not specified, the file system does it. Multirecord access is not available. This option is not available if the file is located on a remote computer. When opening nonmessage files, the process must be running in PM (execution level 2) to specify this option. Set <code>itemnum=29</code> to 3 if the file is to be accessed while in user mode (execution level 3).

The following values are valid:

0 Nowait I/O not in effect

1 Nowait I/O in effect

Default: 0

Directories may not be opened using Nowait I/O (1).

## 17/I32 Copy mode:

**HPFOPEN** 

Passes a value that determines if any file should be treated as a standard sequential file so it can be copied by logical record or physical block to another file.

Byte stream files and directories are accessed using normal access (0) regardless of the value specified for this *itemnum*.

The following values are valid:

The file is accessed as its own file type (for example, a message file is treated as a message file).

The file is to be treated as a standard (STD) file with variable-length records. For message files, this allows nondestructive reading of an old message file at either the logical record or physical block record level. Only block-level access is permitted if the file is opened with write access. This prevents incorrectly formatted data from being written to the message file while it is unprotected. To access a message file in copy mode, a process must have exclusive access to the file.

(KSAM) Not allowed for KSAM XL or KSAM64 files.

Default: 0

## 18/I32 Short-mapped:

Returns a short pointer to the beginning of the data area of the file. This option maps the file into short pointer space. A short-mapped file can be 4 megabytes in length. The calling process can have up to 6 megabytes of short-mapped files open at a time. Use the pointer as a large array of any type to efficiently access the file.

#### **NOTE**

SHORT MAPPED files are limited to 4 MB in size per file with a 6MB/process limit. The system space that holds all SHORT MAPPED files is limited to 1GB with some space already used by the operating system. If a large number of files or large amount of space is needed, consider opening the files LONG-MAPPED (item number 21) or LARGE-MAPPED (item number 87)

A file previously opened normally (not mapped) or with the long-mapped option is not accessible with the short-mapped option. If this option is specified with the file already opened into long pointer space, an error results.

A loaded program file or a loaded library file is not accessible with the

short-mapped option. A file cannot be loaded that is currently opened with the short-mapped option.

Sharing of short pointer files is provided through normal file system sharing mechanisms, for example, use of the exclusive option. With the short-mapped file, all file system intrinsics, applicable to the file, can be used. FREAD and FWRITE calls can be mixed with the short-mapped access.

Standard (STD) type disk files of fixed or undefined record length can be accessed short-mapped with the access type option set to any value. Standard type disk files of variable record length can be accessed short-mapped only if the access type option is set to read-only access. KSAM files can be accessed short-mapped only if the access type option is set to read-only access and the copy mode option is set to 1.

Directories may not be opened using short-mapped access.

Default: No short pointer returned

(ASC) Not used for asynchronous devices.

#### 19/I32 Record size:

Passes the size, in bytes, of the logical records in the file. Valid range is dependent upon both storage format (ASCII or binary) and record format. For fixed-length and undefined-length ASCII files, a record size can be specified in the range 1..32,767. For variable-length ASCII files, and for fixed-length, variable-length, and undefined-length binary files, a record size can be specified in the range 1..32,766.

HPFOPEN rounds up odd values to the next highest even number (equivalent to the nearest half word boundary) if the file is ASCII with variable-length record format, binary with fixed-length, variable-length, or undefined-length record format.

For example, if a record size of 105 is specified for a fixed-length binary file,  ${\tt HPFOPEN}$  sets the record size to 106; if a record size of 233 is specified for a fixed-length ASCII file, the record size remains the same as it was when specified.

The value specified for this *itemnum* is ignored when a byte stream file or hierarchical directory is created. Byte stream files are created with a logical record size of one byte (1). Hierarchical directories are created with a logical record size of 32 bytes (32).

Default: 256

(ASC) For terminal and printer files, no rounding up occurs if a record size consisting of an odd number of bytes is specified. The record size can be different from the port configuration. The default is the configured record size (normally 40 words for terminals, 66 words for printers).

#### 20/CA Device name:

Passes the logical device number, in ASCII form, of a specific device. The file is assumed to be permanent. If the device name option is specified, the

nonshareable device should be ready prior to the HPFOPEN call (otherwise, an error results).

Only one of the following options can be in effect when a file is opened:

```
itemnum=20
itemnum=22
itemnum=23
itemnum=42
```

Default: Disk file located on the volume class DISC associated with the group in which file resides.

A character placed in the first element designates the delimiter used by HPFOPEN to search for the end of the character array. The delimiter can appear again only following the last valid character of the character array, for example:

```
%devname% (% is the delimiter, devname is the designator)
fabcxyzf (f is the delimiter, abcxyz is the designator)
```

## 21/@64 Long-mapped:

Returns a long-pointer to the beginning of data of the file. This option maps the file into long pointer space. A long-mapped file can be up to 4GB -64KB or (4,294,901,760 bytes) in size. There is no limit to the number of long-mapped files a process can have open at one time. The pointer can be used as a large array of any type to access the file.

A loaded program file or a loaded library file is not accessible, and a file cannot be loaded with this option.

Sharing long-pointer files is provided through normal file system file sharing mechanisms. All file system intrinsics applicable to the file can be used. FREAD and FWRITE calls can be mixed with this option.

Standard (STD) disk files of fixed or undefined record length can be accessed with this option. Standard disk files of variable record length can be accessed only if <code>itemnum=11</code> (read-only access). Standard disk files of variable record length and KSAM files can be accessed only if <code>itemnum=11</code> (read-only access) and <code>itemnum=17</code> (set to 1).

Directories may not be opened using long-mapped access.

Default: Not returned

(ASC) Not used for asynchronous devices.

## 22/CA Volume class:

Passes a character array representing a volume class name where the file space is to be restricted. This option is applicable only at file creation.

A volume class is a subset of volumes within a volume set. The volume class name must be a valid volume class name residing on the volume set

bound to the volume (the volume set is an attribute of the group in which the file resides).

Only one of the following options can be in effect when a file is opened with this option:

```
itemnum=20
itemnum=22
itemnum=23
itemnum=42
```

Default: A disk file located on the volume class DISC associated with the group in which file resides.

A character placed in the first element designates the delimiter used by HPFOPEN to search for the end of the character array. The delimiter can appear again only following the last valid character of the character array, for example:

```
%volclass% (% is the delimiter, volclass is the designator)
fabcxyzf (f is the delimiter, abcxyz is the designator)
```

This itemnum may not be specified when creating hierarchical directories.

(ASC) Not used for asynchronous devices.

#### 23/CA Volume name:

Passes a character array representing a volume name that restricts the file specified to a specific volume. The volume must reside within the volume set of the group where the file resides. This option is applicable only at file creation.

Only one of the following options can be in effect when a file is opened with this option:

```
itemnum=20
itemnum=22
itemnum=23
itemnum=42
```

Default: A disk file located on the volume class DISC associated with the group in which the file resides.

This *itemnum* may not be specified when creating hierarchical directories. (ASC) Not used for asynchronous devices.

## 24/I32 Density:

Passes the tape density required when writing to a tape file. This option is applicable only when writing to a tape on a drive that supports more than one density. When reading from a tape, the density of the tape overrides this option

Default: The highest density available on the device opened.

(ASC) Not used for asynchronous devices.

#### 25/CA Printer environment:

Passes the name of a file that contains a printer environment. This option is valid only for specified printer devices.

If opening an Hewlett-Packard 268x page printer file, specify an optional printing environment for the job. The printing environment is defined as all of the characteristics of the printed page that are not part of the data itself, including the page size, the margin width, the character set, the orientation (horizontal or vertical), and the name of forms to use. If an environment file is not specified, the file system selects a default printer environment.

Any environment selected remains active until replaced by a new environment, or until a call to FCLOSE (close the printer).

Default: No printer environment file specified

A character placed in the first element designates the delimiter used by HPFOPEN to search for the end of the character array. The delimiter can appear again only following the last valid character of the character array, for example,

%envname% (% is the delimiter, envname is the designator)

fabcxyzf (f is the delimiter, abcxyz is the designator)

#### 26/CA Remote environment:

Passes the node name of the remote computer where the file is located. This option is used when referencing a file located on a remote computer.

Default: No node name passed (local file access)

A character placed in the first element designates the delimiter used by HPFOPEN to search for the end of the character array. The delimiter can appear again only following the last valid character of the character array, for example,

%envname% (% is the delimiter, envname is the designator)

fabcxyzf (f is the delimiter, abcxyz is the designator)

A remote environment cannot be specified when creating or opening files in the HFS name space or in byte stream files.

#### 27/I32 Output priority:

Passes the output priority to be attached to the file for spooled output. This option is applicable only to spooled devices. The output priority must be a number between 1 (lowest priority) and 13 (highest priority), inclusive. If the value specified is less than the current outfence set by the system operator, file printing is deferred until the operator raises the output priority of the file or lowers the outfence. This option can be specified for a

file already opened (for example, \$STDLIST), where the highest value supplied before the last FCLOSE takes effect. This option is ignored for nonspooled devices.

Default: 8

## 28/CA Spooled message:

Passes a spooler message associated with a spoolfile. For example, a message is passed that can be used for telling the system operator what type of paper to use in the line printer. This message must be displayed to the system operator and verified before the file can be printed on a line printer. The number of characters allowed <=48; any quantity >48 characters is truncated.

Default: No spooled message specified

A character placed in the first element designates the delimiter used by HPFOPEN to search for the end of the character array. The delimiter can appear again only following the last valid character of the character array, for example:

%message% (% is the delimiter, message is the designator)

fabcxyzf (f is the delimiter, abcxyz is the designator)

## 29/I32 Privileged access:

Passes a value that temporarily restricts access to the file number returned from HPFOPEN to a calling process whose execution level is equal to or less than the value specified in this option. This restriction lasts until the file associated with the restricted file number is closed. Do not specify a value less than the execution level of the calling process.

The following values are valid:

O Privilege level zero (most privileged level)

1 Privilege level one

2 Privilege level two

3 Privilege level three (least privileged level)

Default: The execution level of the calling process

## 30/I32 Labeled tape type:

Passes a value that indicates tape label type information. This option is valid only for labeled tapes. The following values are valid:

0 ANSI standard labels

1 IBM standard labels

Default: 0

(ASC) Not used for asynchronous devices.

31/CA Labeled tape expiration:

Passes the date of the expiration of the file or the date after which the information in the file is no longer useful, in the format MM/DD/YY. The file can be overwritten after this date. If the default is specified, the file can be overwritten immediately. In a volume set, file expiration dates must always be equal to or earlier than the date on the previous file.

Default: No expiration date specified

A character placed in the first element designates the delimiter used by HPFOPEN to search for the end of the character array. The delimiter can appear again only following the last valid character of the character array, for example,

%expdate% (% is the delimiter, expdate is the designator)
fabcxyzf (f is the delimiter, abcxyz is the designator)

(ASC) Not used for asynchronous devices.

## 32/CA Labeled tape sequence:

Passes one of the following character arrays indicating the position of the file in relation to other files on the tape:

O Causes a search of all volumes until the file is found.

1.. 9999 Specifies the position of the file relative to the current file

on the tape.

ADDF Causes the tape to be positioned so as to add a new file at

the end of the volume or last volume in a multivolume set.

NEXT Positions the tape at the next file on the tape. If this is not

the first HPFOPEN/FOPEN for the file and a rewind

occurred on the last close, then the position remains at the

beginning of the previous file.

Default: No array passed (no sequence indicated)

A character placed in the first element designates the delimiter used by HPFOPEN to search for the end of the character array. The delimiter can appear again only following the last valid character of the character array, for example,

\*position\* (% is the delimiter, position is the designator)

fabcxyzf (f is the delimiter, abcxyz is the designator)

(ASC) Not used for asynchronous devices.

#### 33/I32 User labels:

Passes the number, in the range 0..254, of user-label records to be created for the file. Applicable for new disk files only.

Default: 0

This *itemnum* may not be specified when creating hierarchical directories. (ASC) Not used for asynchronous devices.

## 34I32 Spooler copies:

Passes a value in the range 1..127 indicating the number of copies of the entire file to be produced by the spooling facility. This option is applicable to spooled devices only. This option can be specified for a file already opened (for example, \$STDLIST), where the highest value supplied before the last FCLOSE takes effect. The copies do not appear continuously if the system operator intervenes or if a file of higher output priority becomes READY before the last copy is complete. This option is ignored for nonspooled output devices.

Default: 1

#### 35/I32 File size:

Passes the maximum file capacity:

- For variable-length records, the capacity is expressed in blocks (blockitem#=recordsize \* blockfactor).
- For fixed-length and undefined-length records, the capacity is expressed in logical records.
- The maximum file size for a standard byte stream file is 2 gigabytes (2,147,483,648 bytes)
- The maximum file size for standard, fixed length record files and KSAM64 files is 128 gigabyte (137,438,953,472 bytes
- The maximum file size for other standard and KSAM XL files is 4,294,901,759 bytes (4 gigabytes less 64K bytes).
- The maximum file size for a CM KSAM data file is 2 gigabytes and for a CM KSAM key file, 2 gigabytes.
- The maximum file size of 500 megabytes, for RIO and circular is dependent upon both the record size and the number of extents defined for the file:
  - For circular and RIO files, recsize=256 bytes and numextent=32.

This option is applicable only at file creation.

Default: 2 gigabytes

This *itemnum* may not be specified when creating hierarchical directories.

(ASC) Not used for asynchronous devices.

#### 36/I32 Initial allocation:

Passes a positive integer value indicating the number of records to be allocated to the file initially. This option is applicable only at file creation.

Default: 0

This *itemnum* may not be specified when creating hierarchical directories.

(ASC) Not used for asynchronous devices.

#### 37/I32

**HPFOPEN** 

File code:

Passes a value that can be used as a file code to identify the type of file. This code is recorded in the file label and is accessible through the FFILEINFO intrinsic. This option is applicable only at file creation (except when opening an old file that has a negative file code).

If the program is running in user mode, specify a file code in the range 0..32,767 to indicate the file type being created. Programs running in user mode can access files with positive file codes only.

If the program is running in privileged mode, specify a file code in the range -32,768..32,767. Programs running in privileged mode can access files with a file code in the range -32,768..32,767. If an old file is opened that has a negative file code in its file label, the file code specified must match the file code in the file label (otherwise, an error results).

File codes cannot be specified for hierarchical directories. Negative file codes may be used only for files in MPE groups. A <code>status.info</code> of <code>-315</code> is returned when negative file codes are specified for files outside MPE groups.

Default: 0

(ASC) Not used for asynchronous devices.

#### 38/I32

File privilege:

Passes a value that determines a permanent privilege level to be associated with a newly created file. This option permanently restricts file access to a process whose execution level is less than or equal to the specified value. A value cannot be specified for less than the execution level of the calling process. This option is applicable only at file creation.

The following values are valid:

O Privilege level zero (most privileged level)

Privilege level one
 Privilege level two

3 Privilege level three (least privileged level)

Default: 3

## 39/I32 Access type:

Passes a value indicating how to use the file, either sequentially or randomly. The file system uses this information to determine the most efficient prefetching algorithm to improve the performance of the file access.

The following values are valid:

O Access the file sequentially

1 Access the file randomly

Default: 0

**HPFOPEN** 

(ASC) Not used for asynchronous devices.

#### 40/I32 Block factor:

Passes the number of logical records to be contained in one physical record (block). This value is used to calculate the physical record size (block size) for disk and magnetic tape files. Valid ranges are 1..32,767. This option is applicable only at file creation.

For fixed-length records, this option specifies the actual number of records in a block. For variable-length records, this option is interpreted as a multiplier used to compute the block size (record size option \* block factor

 ${\it option}$ ). For undefined-length records, this option is always one logical record per block.

This itemnum may not be specified when creating hierarchical directories.

Default: 1 for files opened NOBUF; for files opened BUF, it is calculated by dividing the specified records into the block size configured for the device.

(ASC) Not used for asynchronous devices.

## 41/I32 Name syntax:

Specifies which of three name semantics will be used to interpret the filename passed to HPFOPEN:

0 MPE-escaped semantics

1 MPE-only sematics

2 POSIX semantics

MPE-escaped name semantics is the default value for this *itemnum*. The selected name semantics do not apply to file equations specified through *itemnum* 52 or system-defined file references specified through *itemnum* 5.

#### 42/CA Device class:

Passes a device class where the file resides. The file system uses the device class name to select a nonshareable device from a configured list of available devices. The name can have a length of up to eight alphanumeric characters, beginning with a letter (for example, TAPE). If a device class is specified, the file is allocated to any available device in that class.

Only one of the following options can be in effect when a file is opened:

itemnum=20
itemnum=22
itemnum=23
itemnum=42

Default: A disk file located on the volume class DISC associated with the group in which file resides.

A character placed in the first element designates the delimiter used by

HPFOPEN to search for the end of the character array. The delimiter can appear again only following the last valid character of the character array, for example:

%devclass% (% is the delimiter, devclass is the designator)

fabcxyzf (f is the delimiter, abcxyz is the designator)

This *itemnum* may not be specified when creating hierarchical directories. Hierarchical directories created on the system volume set is allocated on any volume within the set. Hierarchical directories created on non-system volume sets is allocated on the master volume.

#### 43/record UFID:

Passes a unique file identifier (UFID) to provide a fast opening of an old disk file. A UFID is a record structure, 20 bytes in length, that uniquely identifies a disk file. Using this option avoids a directory search. Obtain the UFID of an opened file by calling FFILEINFO. The UFID can then be passed to HPFOPEN. The file represented by the UFID must be accessible to the process calling HPFOPEN. (All file system security checks are made.) New files cannot be opened with this option. If the file to be opened by the UFID contains a lockword, use <code>itemnum=2</code> to specify the file name with the lockword.

Only files in the MPE name space may be opened by UFID. An attempt to open a file outside the MPE name space by UFID results in a <code>status.info</code> of <code>-321</code> being returned. Only system code may open a file by UFID in the POSIX name space.

Default: No UFID passed (a directory search is performed)

(ASC) Not used for asynchronous devices.

#### 44/I32 Numbuffers:

Passes the number of buffers to allocate to the file. Ignored for standard disk files. This option is useful only for slow devices (such as tapes) used in a buffered mode. Not applicable for files representing interactive terminals; a system-managed buffering method is always used.

The valid range for this option is dependent upon the file type:

- For standard and KSAM files, the valid range is 1..31.
- For circular and RIO files, the valid range is 1..16.
- For message files, the valid range is 2..16. (If a 1 is specified, the file system sets this option to 2 and no error is returned.)

This option must not specify a number of buffers whose combined size exceeds the physical capacity of the file.

This itemnum is ignored when creating hierarchical directories.

Default: 2

(ASC) Not used for asynchronous devices.

#### 45/CA Fill character:

Passes two ASCII characters that determine what padding character to use at the end of blocks or unused pages, and the padding used by <code>itemnum=53</code>. Do not use delimiter characters for this option. The fill character must be a 2 byte array. The first character only is used as the padding character. The second character is reserved for future use. This option is applicable only at file creation.

Default: Null characters for a binary file and ASCII blanks for an ASCII file.

The default fill character for byte stream files is the null character. The fill character is null for hierarchical directories regardless of the value specified for this *itemnum*.

## 46/I32 Inhibit buffering:

Passes a value enabling/disabling automatic operataing systembuffering. If  ${\tt NOBUF}$  is specified, I/O is allowed to take place directly between the data area and the applicable hardware device.

The following values are valid:

O Allow normal buffering (BUF)

1 Inhibit buffering (NOBUF)

#### Default: 0

NOBUF access is oriented to physical block transfer rather than logical record transfer. If NOBUF and a variable-length record structure are specified in <code>itemnum=6</code> and the file does not have a variable-length record format, then the format is changed internally to an undefined-length record format. When performing an <code>FWRITE</code>, set up the variable structure.

With NOBUF access, responsibility for blocking and deblocking of records in the file belongs to the program. To be consistent with files built using buffered I/O, records should begin on half word boundaries. When the information content of the record is less than the defined record length, you must pad the record with blanks if the file is ASCII, or with zeros if the file is binary.

The record size and block size for files manipulated with NOBUF specified follow the same rules as those files that are created using buffering. The default blocking factor for a file created under NOBUF is one.

If a file is opened NOBUF without multirecord mode specified in itemnum=15, then transfer a maximum of only one block of data per read or write.

The end-of-file (EOF) marker, next record pointer, and record transfer count are maintained in terms of logical records for all files. The number of logical records affected by each transfer is determined by the size of the transfer.

Transfers always begin on a block boundary. Those transfers that do not

transfer whole blocks leave the next record pointer set to the first record in the next block. The EOF marker always points at the last record in the file.

For files you have opened NOBUF, the FREADDIR, FWRITEDIR, and FPOINT intrinsics treat the recnum parameter as a block number.

Indicate non-RIO access to an RIO file by specifying the file NOBUF. Use the physical block size from FFILEINFO to determine the maximum transfer length.

For message files, the file system normally resets <code>itemnum=46</code> to zero. However, a message file can be opened with <code>NOBUF</code> if <code>itemnum=17</code> is set to 1; this determines access to the file record-by-record or by block.

If writing to a message file, open it NOBUF if <code>itemnum=17</code> to access the file block-by-block.

Native byte stream access opens NOBUF (1) regardless of the value specified for this *itemnum*. This *itemnum* is ignored for directories since a physical block transfer interface is not provided for directories.

(ASC) Not used for asynchronous devices.

#### 47/I32 Numextents:

Passes a value in the range 1..32 that determines the number of extents for the file. If a value of 1 is specified, the file is created as one contiguous extent of disk space. If a value greater than 1 is specified, a variable number of extents (with varying extent sizes) is allocated on a need basis. This option is applicable only at file creation.

(ASC) Not used for asynchronous devices.

Default: 1

This itemnum may not be specified when creating hierarchical directories.

#### 48/I32 Reverse VT:

Passes a value indicating whether or not the given device name is to be allocated on a remote machine. Specify the remote environment in the same open request, using either the formal designator option or the remote environment option. Reverse VT behaves nearly the same as a terminal opened through remote file access, except that no session is required on the remote machine.

The following values are valid:

0 No reverse VT

1 Reverse VT

Default: 0

49 Reserved for the operating system

## 50/I32 Final disposition:

Passes a value indicating the final disposition of the file at close time (significant only for files on disk and magnetic tape). A corresponding

parameter in a FILE command can override this option, unless file equations are disallowed with *itemnum*=9.

The following values are valid:

1

No change. The disposition remains as it was before the file was opened. If the file is new, it is deleted by FCLOSE; otherwise, the file is assigned to the domain it belonged to previously. An unlabeled tape file is rewound. If the file resides on a labeled tape, the tape is rewound and unloaded.

Permanent file. If the file is a disk file, it is saved in the system file domain. A new or temporary file on disk has an entry created for it in the system (permanent) file directory. If a file of the same name already exists in the directory, an error code is returned at close time and the file remains open. If the file is a permanent file on disk, this domain disposition has no effect. If the file is stored on magnetic tape, the tape is rewound and unloaded.

Temporary job file (rewound). The file is retained in your temporary (job/session) file domain and can be requested by any process within your job/session. If the file is a disk file, the uniqueness of the file name is checked. If a file of the same name already exists in the temporary file domain, an error code is returned at close time and the file remains open. When a file resides on unlabeled magnetic tape, the tape is rewound. However, if the file resides on labeled magnetic tape, the tape is backspaced to the beginning of the presently opened file.

Temporary job file (not rewound). This value has the same effect as specifying final disposition option <code>itemnum=2</code>, except that tape files are not rewound. In the case of unlabeled magnetic tape, if the <code>FCLOSE</code> is the last done on the device (with no other <code>FOPEN/HPFOPEN</code> calls outstanding), the tape is rewound and unloaded. If the file resides on a labeled magnetic tape, the tape is positioned to the beginning of the next file on the tape.

4 Released file. The file is deleted from the system.

Convert a permanent file to a temporary file. The file is removed from the permanent file directory and placed in the temporary file directory. (Privileged mode capability is required to use this option.)

Default: 0

For more information on file disposition at close time, refer to the description of the FCLOSE intrinsic.

(ASC) Not used for asynchronous devices.

## 51/String Pascal XL string:

Passes a formal file designator that follows MPE/iX file naming conventions, using the Pascal XL STRING type format. This option is identical to <code>itemnum=2</code> except for the type of item. No delimiters are needed.

Default: No string passed

When you use HPFOPEN to open a file, you may use either <code>itemnum=2</code> or you may use <code>itemnum=51</code>; you may not use both.

As the default, the formal file designator is interpreted according to MPE-escaped semantics. To choose another syntax, use *itemnum* 41.

The file referred to by <code>formaldesig</code> can be either an MPE file (i.e., one that uses MPE syntax) or it can follow HFS syntax. If <code>formaldesig</code> follows MPE syntax, the file name can include password, group, and account specifications. The file name can backreference a file equation and optionally be preceded by an asterisk. If <code>formaldesig</code> follows HFS syntax, the file name must start with either a dot (.) or a slash (/).

The file referred to by formaldesig may reside either in an MPE group or in an HFS directory. For files located in HFS directories, traverse directory entries (TD) access is required to all directories specified in formaldesig. If there is no TD access, HPFOPEN fails and a value of -180 is returned in the status.info parameter. If you are using HPFOPEN to create a file or hierarchical directory and you lack of create directory entry (CD) access, status.info will return a value of -179.

## File equation string:

Passes a character string that matches the file equation specification syntax exactly. (Refer to the FILE command in the *MPE/iX Commands Reference Manual.*) This option allows the specification of options available in the FILE command.

The formaldesig parameter and filereference parameter can contain embedded command interpreter variables and expressions. However, there cannot be more than 8-characters in each of these components (filename, lockword, groupname, accountname) including the command interpreter variable and expression characters.

Default: No string passed

A character placed in the first element designates the delimiter used by HPFOPEN to search for the end of the character array. The delimiter can appear again only following the last valid character of the character array, for example:

%fileequation% (% is the delimiter, fileequation is the
designator)

fabcxyzf (f is the delimiter, abcxyz is the designator)

The formaldesignator in the file equation string must belong to the MPE

name space. The <code>filerefence</code> in the file equation string is interpreted using MPE-escaped semantics. Both the <code>formaldesignator</code> and the <code>filereference</code> in the file equation string may also contain embedded command interpreter variables or expressions.

53/I32 ASCII/binary:

Passes a value indicating whether ASCII or binary code is to be used for a new file when it is written to a device that supports both codes. For disk files, this affects padding that can occur when issuing a direct-write intrinsic call (FWRITEDIR) to a record that lies beyond the current logical end-of-file indicator. By default, magnetic tape and files are treated as ASCII files. This option is applicable only at file creation.

The following values are valid:

0 Binary file1 ASCII file

Default: 0

(ASC) Not used for asynchronous devices.

54/REC KSAM parm:

Passes a record that defines the keys for a new KSAM file.

(KSAM XL and KSAM64) For KSAM XL and KSAM64 files, refer to the parm parameter discussion in the *Using KSAM XL*.

(KSAM/3000) The record must be at least 34 bytes in size. For details, refer to the ksamparam parameter discussion in the KSAM/3000 Reference Manual.

Default: No record passed

(ASC) Not used for asynchronous devices.

Reserved for the operating system

56/I32 Object class:

Passes a user object class number, in the range 0..10, that is associated with the file.

Default: Determined by the file code for system and subsystem files, and by the file type and record type for normal user files.

57 Reserved for the operating system
58 Reserved for the operating system
59 Reserved for the operating system
60 Reserved for the operating system
61 Reserved for the operating system

64/BA Access Control Definition:

Passes a byte array defining the access control definition (ACD) to be

attached to a new file. The byte array has a length of 1 to 279 bytes. Unlike other HPFOPEN options that expect a delimiter at both the beginning and the end of the byte array, this option only expects a trailing carriage return character as a delimiter, for example,

(X:@.@;R,W:MGR.SYS;RACD:JOHN.SMITH) < cr>

Where, the  $\langle cr \rangle$  is the carriage return character (13, 0x0D).

The ACD assigned to a newly created file or directory may be different from the ACD specified as the value of this <code>itemnum</code>. If a process' file mode creation mask (cmask) is initialized, it modifies the ACD.

Reserved for the operating system

77/I32 Data format

Allows the caller to select a different format to view the data in the file. The current valid values for this item are:

Use the standard record based view of accessing the file. This is the default value for all opens. For conventional files, the file is record based. For directories, the standard non-privileged directory information is returned when the HPDIRREAD intrinsic is called. When this value is specified with a byte stream file, access to the file is emulated to appear like a buffered variable record file. This is the default.

When this value is specified, calls to HPDIRREAD returns privileged directory information including the UFID and link ID of the entry. Note that this value is only applicable to directory files. This value is ignored for all other file types. In order to specify this value, the caller must be executing in system code.

When this value is specified, the system attempts to let the caller access the file as a native byte stream file. Byte stream emulation is supported for ordinary fixed and variable length record files as well as for files with the byte stream record type. If this value is requested against a file type that does not support byte stream access, an error is returned.

Specifying any value other than the values described above will result in an error.

79/I32 POSIX Non-Block Mode

Specifying this itemnum allows the caller to open a file with the POSIX Non-Block mode. This item is useful for a subset of files (including pipes and FIFO's) and is ignored for all other files. The behavior of the HPFOPEN call with this option is dependent on the type of file being opened.

The current valid values for this item are:

This value indicates that Non-Block mode is off. This is the default value.

1 This value indicates that Non-Block mode is on.

Specifying any value other than those described above will result in error.8

80/I32 Reserved for the operating system.

81/I32 Symbolic link option:

This *itemnum* allows the caller to specify different options when traversing through or opening a symbolic link. The valid values for this *itemnum* are described below:

Follow symbolic links. This is the default value for this option. When a symbolic link is encountered it is traversed

according to the path specified in the symbolic link.

Does not follow symbolic links. If the final component of a path is a symbolic link, then no traversal is done and the symbolic link is opened. Symbolic links that occur prior to

the last component is traversed.

Specifying any value other than those above will result in error.

82-86 Reserved for MPE/iX

87/@64 Large Mapped Access

Returns a pointer to the beginning of file data. This option can be used on any sized file, but is the only means by which to open files larger than 4 gb -64kb (4,294,901,760 bytes) for mapped access. Large mapped access shares the same constraints on file types as the long mapped option (option 21).

# **Operation Notes**

Enables creation of a new file on a shareable device and defines the physical characteristics of that file prior to access. Enables access to existing files. Returns a file number to the calling process that uniquely identifies the file. Use the file number to reference the file in calls to other intrinsics.

#### **Related Information**

Intrinsics FOPEN

Manuals Accessing Files Programmer's Guide, Using KSAM XL, and KSAM/3000

Reference Manual

Chapter 7 397

#### **HPFPCONVERT**

NM and CM callable.

Converts data between binary floating-point formats.

#### **Syntax**

#### **Parameters**

#### source any supported real type by reference (required)

Passes the floating-point number to be converted. Constants are not acceptable. You can specify a reference parameter of any supported real type in the intrinsic call statement. The format is identified by sformat.

#### destination any supported real type by reference (required)

Returns the converted floating-point number. If <code>status.info</code> is less than zero, the number is not converted. Any supported real type can be returned to the intrinsic call statement. The format is identified by <code>dformat</code>.

#### sformat 16-bit signed integer by value (required)

The floating-point format of the binary number supplied by *source*. This is the format of the original number. Valid formats are:

Value	Meaning
1	Hewlett-Packard 3000 32-bit
2	Hewlett-Packard 3000 64-bit
3	IEEE 32-bit
4	IEEE 64-bit
5	IEEE 128-bit

#### dformat 16-bit signed integer by value (required)

The destination floating-point format. This is the format of the converted number. Valid formats are:

Value	Meaning
1	Hewlett-Packard 3000 32-bit
2	Hewlett-Packard 3000 64-bit
3	IEEE 32-bit

4	IEEE 64-bit
5	IEEE 128-bit

#### status

#### 32-bit signed integer by reference (optional)

Returns the status of the HPFPCONVERT intrinsic call. If no errors or warnings are encountered, status returns 32 bits of zero. If errors or warnings are encountered, status is interpreted as two 16-bit fields.

Bits (0:16) comprise <code>status.info</code>. A negative value indicates an error condition, refer to the MPE/iX Error Message Manual Volumes 1, 2 and 3 for a description of its value. A positive value indicates that the conversion was made, but an exception occurred and an <code>exceptions</code> parameter was not supplied. The exception conditions are listed in the <code>exceptions</code> parameter description.

Bits (16:16) comprise *status.subsys*. The value represented by these bits defines the subsystem that set the status information. The subsystem identifier for HPFPCONVERT is 193.

#### exceptions

#### 16-bit signed integer by reference (optional)

Returns any exception conditions that occurred during the conversion. If status.info is less than zero, then exceptions is not modified because no conversion is done. If this parameter is not present, the value is returned in status.info.

Only the following values can be returned:

Value	Meaning
0	No exceptions
1	Inexact only (native mode destination only)
3	Underflow and inexact
5	Overflow and inexact
8	Invalid operation

If underflow or overflow occurs during conversion then inexact is also signaled.

#### roundmode

#### 16-bit unsigned integer by value (optional)

The rounding mode (not applicable if destination is an Hewlett-Packard 3000 format).

Value	Meaning
0	Round to nearest, to even if tie (default)
1	Round to zero
2	Round to positive infinity
3	Round to negative infinity

Chapter 7 399

# **Operation Notes**

The HPFPCONVERT intrinsic accepts a source binary floating-point number and converts it to the equivalent destination binary floating-point format. You must specify the format of the source and destination numbers. Optionally, you can specify the rounding mode.

The conversion is performed by regarding the source number as infinitely precise and with unbounded range, and then rounding it to fit the designated destination format. Rounding is performed according to the formal rules for the rounding mode specified. Rounding methods and exception signaling are determined solely from the destination format and are independent of the source format.

Conversion is performed as if all arithmetic traps are disabled. No trapping to user-supplied or system-supplied arithmetic trap routines is done.

#### **Related Information**

Manual Data Types Conversion Programmer's Guide.

#### **HPGETPROCPLABEL**

NM callable only.

Dynamically loads a native mode (NM) executable library procedure.

#### **Syntax**

```
CA U32 I32 CA
HPGETPROCPLABEL(procname, plabel, status, firstfile,
B
casesensitive);
```

#### **Parameters**

procname character array (required)

Passes the name of the procedure being searched for. The first character of procname designates the terminating character that HPGETPROCPLABEL uses to search for the end of the name. That delimiter can appear again only following the last valid character of the procedure name.

plabel 32-bit unsigned integer by reference (required)

Returns a procedure label (NM plabel) for the procedure that was found.

status 32-bit signed integer by reference (optional)

Returns the status of the HPGETPROCPLABEL intrinsic call. If no errors or warnings are encountered, *status* returns 32 bits of zero. If errors or warnings are encountered, *status* is interpreted as two 16-bit fields.

Bits (0:16) comprise status.info. A negative value indicates an error condition, a positive value indicates a warning condition. Refer to the MPE/iX Error Message Manual Volumes 1, 2 and 3 for a description of its value.

Bits (16:16) comprise *status.subsys*. The value represented by these bits defines the subsystem that set the status information. The subsystem identifier for HPGETPROCPLABEL is 104.

firstfile character array (optional)

Passes the name of the program file or XL at which to begin searching. The <code>firstfile</code> parameter can be either in MPE syntax or HFS syntax. If the name of the program file or XL is in HFS syntax, you must use an absolute pathname. The first character that <code>HPGETPROCPLABEL</code> uses to search for the end of the file name. That delimiter can appear again only following the last valid character of the name.

If firstfile is located in the binding sequence of the calling process, then, beginning with firstfile, HPGETPROCPLABEL directs the NM loader to search through each file in the binding sequence for the first instance of

Chapter 7 401

a procedure named procname.

If either procname is not located in the XL or procname contains unresolved external references that must be satisfied in subsequent XLs, then each XL in the binding sequence after firstfile is searched.

If firstfile is not located in the binding sequence, then firstfile has a binding sequence independent of the program and is bound directly to the system libraries. Any unresolved external references found within firstfile must be resolved in the system libraries.

**Default: System libraries** 

#### casesensitive Boolean (optional)

Indicates in the following manner whether the *procname* parameter is case sensitive:

FALSE HPGETPROCPLABEL first tries finding procname as it was

specified. If procname cannot be found, HPGETPROCPLABEL tries to find the procedure with the case of procname the opposite case of the first character of procname for example, if you specify procname as scanforkey and the procedure scanforkey is not found, the intrinsic searches

for the procedure SCANFORKEY.

Default: FALSE

TRUE The procname parameter is case-sensitive.

HPGETPROCPLABEL does not alter the name in any way.

# **Operation Notes**

The HPGETPROCPLABEL intrinsic locates a procedure found in an NM executable library file (XL) and returns its procedure label (NM plabel). In addition, if the procedure is not yet loaded for the process, HPGETPROCPLABEL dynamically loads the procedure.

You can then use the NM plabel to call the specified procedure dynamically, provided the programming language contains features for making dynamic procedure calls.

NOTE If you are going to use HPGETPROCPLABEL to call system intrinsics, you must first refer to the SYSINTR file to determine the correct parameter descriptions (for the parameters to be passed with the returned PLABEL).

A plabel returned by HPGETPROCPLABEL is valid only for the duration of the calling process.

#### **Related Information**

Manual Resource Management Programmer's Guide.

### **HPLOADCMPROCEDURE**

NM callable only.

Obtains CM procedure plabel in preparation for Switch to CM through plabel.

# **Syntax**

#### **Functional Return**

plabel 16-bit unsigned integer (assigned functional return)

Plabel of the target CM procedure.

#### **Parameters**

procname	character array (required)	

Passes an ASCII procedure name, left-justified and blank-padded. The name can have a maximum of 16 characters.

11ibrary 16-bit unsigned integer by value (required)

Passes indicator of the CM segmented library to be searched. The valid values are:

Value	Meaning
0	Search the system SL only. (Default)
1	Search the logon account SL, then the system SL.
2	Search the logon group SL, then logon account SL, and then system SL last.
3	Search the program file's account SL, then the system SL.
4	Search the program file's group SL, then the program file's account SL, and then the system SL last.

#### status 32-bit signed integer by reference (optional)

Returns the status of the HPLOADCMPROCEDURE intrinsic call. If no errors or warnings are encountered, <code>status</code> returns 32 bits of zero. If errors or warnings are encountered, <code>status</code> is interpreted as two 16-bit fields.

Bits (0:16) comprise status.info. A negative value indicates an error condition, and a positive value indicates a warning condition. Refer to the MPE/iX Error Message Manual Volumes 1, 2 and 3 for a description of its value.

Bits (16:16) comprise status. subsys. The value represented by these bits

Chapter 7 403

defines the subsystem that set the status information. The subsystem identifier for HPLOADCMPROCEDURE is 105.

# **Operation Notes**

The HPLOADCMPROCEDURE intrinsic helps you avoid switching by name overhead. Switching by name incurs the overhead of forming a hash probe out of the target procedure's name and finding the name in a hash table in order to obtain the procedure's plabel. You can eliminate this overhead by obtaining the target procedure's plabel through the HPLOADCMPROCEDURE intrinsic. You can then supply the result returned by HPLOADCMPROCEDURE as the value of the *procname* parameter in the call to the HPSWITCHTOCM intrinsic.

#### **Related Information**

Manual Switch Programming Guide

#### **HPLOADNMPROC**

CM callable only.

Returns the plabel of an NM procedure.

# **Syntax**

#### **Functional Return**

plabel 32-bit unsigned integer (assigned functional return)

Plabel of the target NM procedure.

#### **Parameters**

Passes the target procedure name. The target procedure must be contained in an executable library (XL). If the value of *procname* is invalid, blank, or does not contain the NM procedure, NL.PUB.SYS is searched.

proclen 16-bit signed integer by value (required)

Passes the byte length of the procedure name.

1ibname character array by reference (required)

Passes the name of the NM library to be searched for the target. If the value of <code>libname</code> is invalid, blank, or does not contain the NM procedure,

NL.PUB.SYS is searched.

1iblen 16-bit signed integer by value (required)

Passes the byte length of the library name.

# **Operational Notes**

Do not use HPLOADNMPROC to invoke a native mode (NM) system-supplied intrinsic. The result of the call may be unpredictable.

Used to obtain the NM plabel of the target procedure. Then the plabel is used by the HPSWTONMPLABEL intrinsic for its proc parameter.

The strings you supply as values of the *procname* and *libname* parameters must exactly match the names of the target NM routine and its NM library, respectively.

Chapter 7 405

# Command Definitions (HP32208-HPLOACNMPROC) **HPLOADNMPROC**

# **Related Information**

Intrinsics HPSWITCHTOCMPROCEDURE

Manual Switch Programming Guide

# 8 Command Definitions (HPMERGEEND-LOGSTATUS)

This chapter continues the description of MPE/iX intrinsics, arranged alphabetically.

Throughout this chapter, paragraphs beginning with the following acronyms should be interpreted as follows:

(NM) For use in native mode programming only.

(CM) For use in compatibility mode programming only.

(KSAM) For use with KSAM files only.

(ASC) For use with asynchronous serial communications only.

(SPL) For use with SPL programming language only.

#### **HPMERGEEND**

NM callable only.

Releases the MERGE/XL work area and ends the merging operation.

#### **Syntax**

I32 I32A
HPMERGEEND(status, statistics);

#### **Parameters**

#### status

#### 32-bit signed integer by reference (optional)

Returns the status of the HPMERGEEND call. If no errors or warnings are encountered, <code>status</code> returns 32 bits of zero. If errors or warnings are encountered, <code>status</code> is interpreted as two 16-bit fields.

Bits (0:16) comprise *status.info*. A negative value indicates an error condition, and a positive value indicates a warning condition. Refer to the *MPE/iX Error Message Manual Volumes 1, 2 and 3* for a description of its value.

Bits (16:16) comprise *status.subsys*. The value represented by these bits defines the subsystem that set the status information. The subsystem identifier for HPMERGEEND is 196.

#### statistics

#### 32-bit signed integer array (optional)

Returns information on the Hewlett-Packard MERGE operation, as follows:

Value	Meaning
1	Number of input files
2	Number of merged records
3	Number of bytes used for the MERGE/XL work area
4	CPU time in milliseconds
5	Elapsed time in milliseconds

#### **NOTE**

The statistics array should be the same array that was passed to the HPMERGEINIT intrinsic. It must be referenced by the same name.

#### **Related Information**

Intrinsics Hewlett-Packard SORT, Hewlett-Packard MERGE

Manual SORT-MERGE/XL Programmer's Guide

#### **HPMERGEERRORMESS**

NM callable only.

Accepts Hewlett-Packard MERGE intrinsic error code values and returns the error messages associated with them.

# **Syntax**

I32 CA I32

HPMERGEERRORMESS(status, message, length);

#### **Parameters**

#### status 32-bit signed integer by reference

Passes the status of a previous Hewlett-Packard MERGE intrinsic call that failed. The *status* value passed in is used to locate the appropriate message catalog entry associated with the *status* value.

If no errors or warnings were encountered, status returns 32-bits of zero. If errors or warnings were encountered, status is interpreted as two 16-bit fields.

Bits (0:16) comprise status.info. A negative value indicates an error condition, and a positive value indicates a warning condition. Refer to the MPE/iX Error Message Manual Volumes 1, 2 and 3 for a description of its value.

Bits (16:16) comprise *status.subsys*. The value represented by these bits defines the subsystem that set the status information. The subsystem identifier for HPMERGEERRORMESS is 196.

#### **NOTE**

HPMERGEERRORMESS returns information on the success of its execution in the status parameter. It is good programming practice to specify this parameter and check its value after the intrinsic call. If an error or warning condition is encountered, and you did not specify the status parameter, HPMERGEERRORMESS causes the calling process to abort.

message character array (optional)

Returns the text of the error message. This parameter may be up to 80 characters long.

1ength 32-bit signed integer by reference (optional)

Returns the length of the message parameter.

#### **Related Information**

# Command Definitions (HPMERGEEND-LOGSTATUS) **HPMERGEERRORMESS**

Manual SORT-MERGE/XL Programmer's Guide

#### **HPMERGEINIT**

NM callable only.

Initializes the MERGE/XL subsystem.

#### **Syntax**

```
I32
                    I32A
                               PROC
                                          I32A
HPMERGEINIT(status, inputfiles, preprocessor, outputfiles,
                 PROC
                           32V
                                   I32V
             postprocessor, keysonly, numkeys,
             I32A CA
                         PROC
                                    PROC
             keys, altseq, keycompare, errorproc,
               T32A
                       I32V
                                I32A
             statistics, memsize, charseq);
```

#### **Parameters**

#### status

#### 32-bit signed integer by reference (optional)

Returns the status of the HPMERGEINIT call. If no errors or warnings are encountered, status returns 32 bits of zero. If errors or warnings are encountered, status is interpreted as two 16-bit fields.

Bits (0:16) comprise *status.info*. A negative value indicates an error condition, and a positive value indicates a warning condition. Refer to the *MPE/iX Error Message Manual Volumes 1, 2 and 3* for a description of its value.

Bits (16:16) comprise <code>status.subsys</code>. The value represented by these bits defines the subsystem that set the status information. The subsystem identifier for <code>HPMERGEINIT</code> is 196.

#### inputfiles

#### 32-bit signed integer array (optional)

Passes the file identification numbers of the input files to be merged. The last element of this array should be set to zero. If the files are opened with either the NOBUF or MR (multirecord) access option, MERGE/XL program performs the buffering and blocking/deblocking.

#### preprocessor procedure (reserved)

Do not specify this parameter, but maintain parameter position.

#### outputfiles 32-bit signed integer array (optional)

Passes the file identification number of the output file in the first array element. If the file is opened with either the NOBUF or MR (multirecord) access option (aoption), MERGE/XL performs the buffering and blocking/deblocking.

If you do not specify this parameter, you must call the HPMERGEOUTPUT

intrinsic to retrieve merged records.

#### postprocessor procedure (reserved)

Do not specify this parameter, but maintain parameter position.

#### keysonly 32-bit signed integer by value (optional)

Flag that determines if only keys are sent as output. If set to 0, the entire record is sent as output. If set to any value other than 0, the key fields are concatenated together with he major key on the left and the remaining keys following. Default: 0

#### numkeys 32-bit signed integer (optional)

Number of keys used during the comparison of records. This parameter can be either equal to or greater than one. If you specify the <code>numkeys</code> parameter, you must also specify the <code>keys</code> parameter. Together, <code>numkeys</code> and <code>keys</code> describe the way records are merged.

#### keys 32-bit signed integer array (optional)

Passes information about the keys used during the comparison of records. If you specify the *keys* parameter, you must specify the *numkeys* parameter. Together, *keys* and *numkeys* describe the way records are merged.

For each key, there are four entries in the array.

The first element gives the position of the first byte of the key within the input record. The second element gives the number of bytes in the key. The third element indicates the type of data:

Value	Meaning
0	Byte type (ASCII or EBCDIC)
1	Twos complement (including 16-bit and 32-bit signed integer)
2	Hewlett-Packard 3000 floating-point format (including real and long)
3	IEEE standard floating-point format (32-bit, 64-bit, and 128-bit values)
4	Packed decimal with odd number of digits
5	Packed decimal with even number of digits
6	Display trailing sign
7	Display leading sign
8	Display trailing sign separate
9	Display leading sign separate
10	Character
11	Reserved for the operating system

al

13 Floating-point decimal

The fourth element gives the ordering sequence of the records:

Value	Meaning
0	ascending
1	descending

#### NOTE

The integrity of the *keys* array must be maintained throughout the MERGE/XL operation. Do not change it until after you have called the HPMERGEEND intrinsic.

#### altseq

#### character array (optional)

Passes an alternate collating sequence. The first element is specified according to the following table, where the sequence comprises the columns and the data comprises the rows:

excess space above nonumber table—>

	ASCII	EBCDIC	ALTSEQ
ASCII	chr(255)	chr(2)	chr(0)
EBCDIC	chr(1)	chr(255)	undefined

The second element specifies one fewer than the total number of characters in the collating sequence.

If the first element is CHR(0), the remaining array elements comprise the actual collating sequence responsible for the particular MERGE/XL operation.

The defaults are: element 1 = CHR(255), element 2 = CHR(255)

#### keycompare

#### procedure (reserved)

Do not specify, but maintain parameter position.

#### errorproc

#### procedure (reserved)

Do not specify, but maintain parameter position.

#### statistics

#### 32-bit signed integer array (optional)

Returns information on the MERGE/XL operation:

Value	Meaning
1	Number of input files
2	Number of merged records
3	Number of bytes used for the MERGE/XL work area
4	CPU time in milliseconds

#### Command Definitions (HPMERGEEND-LOGSTATUS)

#### **HPMERGEINIT**

5 Elapsed time in milliseconds

memsize 32-bit signed integer by value (reserved)

Do not specify, but maintain parameter position.

charseq 32-bit signed integer array (optional)

Passes language information. Set the first element to 1 and the second element to the language ID of the native language collating sequence to be

used for keys of type character (keys parameter equal to 10).

#### **Related Information**

Intrinsics Hewlett-Packard SORT, Hewlett-Packard MERGE

Manual SORT-MERGE/XL Programmer's Guide

#### **HPMERGEOUTPUT**

NM callable only.

Retrieves records, one at a time, from MERGE/XL.

#### **Syntax**

I32 CA I32
HPMERGEOUTPUT(status, buffer, length);

#### **Parameters**

status 32-bit signed integer by reference (optional)

Returns the status of the HPMERGEOUTPUT call. If no errors or warnings are encountered, status returns 32 bits of zero. If errors or warnings are encountered, status is interpreted as two 16-bit fields.

Bits (0:16) comprise *status.info*. A negative value indicates an error condition, and a positive value indicates a warning condition. Refer to the *MPE/iX Error Message Manual Volumes 1, 2 and 3* for a description of its value.

Bits (16:16) comprise *status.subsys*. The value represented by these bits defines the subsystem that set the status information. The subsystem identifier for HPMERGEOUTPUT is 196.

buffer character array (optional)

Returns the next output record. The record format is determined by the value of the *keysonly* parameter in the HPMERGEINIT intrinsic.

*length* **32-bit signed integer by reference (optional)** 

Returns the length (in bytes) of the *buffer* parameter value. Returns a *length* value of -1 when no more records remain.

### **Related Information**

Intrinsics Hewlett-Packard SORT, Hewlett-Packard MERGE

Manual SORT-MERGE/XL Programmer's Guide

#### **HPMERGESTAT**

NM callable only.

Prints MERGE/XL statistics on \$STDLIST.

# **Syntax**

#### **Parameters**

#### status

#### 32-bit signed integer by reference (optional)

Returns the status of the HPMERGESTAT call. If no errors or warnings are encountered, status returns 32 bits of zero. If errors or warnings are encountered, status is interpreted as two 16-bit fields.

Bits (0:16) comprise *status.info*. A negative value indicates an error condition, and a positive value indicates a warning condition. Refer to the *MPE/iX Error Message Manual Volumes 1, 2 and 3* for a description of its value.

Bits (16:16) comprise status.subsys. The value represented by these bits defines the subsystem that set the status information. The subsystem identifier for HPMERGESTAT is 196.

#### statistics

#### 32-bit signed integer array (optional)

Contains the following statistical information about the MERGE/XL operation:

- Number of input files
- Number of merged records
- · Number of bytes used for the MERGE/XL work area
- · CPU time in milliseconds
- Elapsed time in milliseconds

This parameter is returned from the HPMERGEEND intrinsic.

#### NOTE

The statistics array is the same array that was passed to the HPMERGEINIT and HPMERGEEND intrinsics. It must be referenced by the same name.

# **Operation Notes**

Call HPMERGESTAT after you have called the HPMERGEEND intrinsic. A call to HPMERGESTAT is valid only if you supplied the <code>statistics</code> parameter in the calls to the HPMERGEINIT and HPMERGEEND intrinsics. The same array is then supplied to HPMERGESTAT.

# **Related Information**

Intrinsics Hewlett-Packard SORT, Hewlett-Packard MERGE

Manual SORT-MERGE/XL Programmer's Guide

#### **HPMERGETITLE**

NM callable only.

Prints the version number and title information for MERGE/XL on \$STDLIST.

# **Syntax**

132
HPMERGETITLE(status);

#### **Parameters**

status

#### 32-bit signed integer by reference (optional)

Returns the status of the HPMERGETITLE call. If no errors or warnings are encountered, <code>status</code> returns 32 bits of zero. If errors or warnings are encountered, <code>status</code> is interpreted as two 16-bit fields.

Bits (0:16) comprise *status.info*. A negative value indicates an error condition, and a positive value indicates a warning condition. Refer to the *MPE/iX Error Message Manual Volumes 1, 2 and 3* for a description of its value.

Bits (16:16) comprise *status*. *subsys*. The value represented by these bits defines the subsystem that set the status information. The subsystem identifier for HPMERGETITLE is 196.

# **Operation Notes**

HPMERGETITLE prints the date and time produced by the DATELINE intrinsic. You can call HPMERGETITLE from the program at any time after you have declared the system intrinsics.

#### **Related Information**

Intrinsics Hewlett-Packard SORT, Hewlett-Packard MERGE

Manual SORT-MERGE/XL Programmer's Guide

#### **HPMYFILE**

NM callable only. Returns the file name of the native mode program or executable library (XL) that called the HPMYFILE intrinsic.

# **Syntax**

#### **Parameters**

formaldesig character array (required)

Returns the fully qualified MPE syntax file name of the program or XL that called HPMYFILE.

The <code>formaldesig</code> parameter must be at least 28 bytes in length in order to contain the longest possible MPE syntax file name with delimiters. The lockword is not returned. The first and last characters of the returned value are blanks that act as delimiters.

status

#### 32-bit signed integer by reference (optional)

HPMYFILE returns a NM Loader 128 error when the first library name is not represented using the syntax that the user requires. If no errors or warnings are encountered, <code>status</code> returns 32 bits of zero. If errors or warnings are encountered, <code>status</code> is interpreted as two 16-bit fields.

Bits (0:16) comprise status.info. A negative value indicates an error condition, and a positive value indicates a warning condition. Refer to the MPE/iX Error Message Manual Volumes 1, 2 and 3 for a description of its value.

Bits (16:16) comprise *status.subsys*. The value represented by these bits defines the subsystem that set the status information. The subsystem identifier for HPMYFILE is 104.

#### **NOTE**

Since HPMYFILE can return information on the success of its execution in the status parameter, it is good programming practice to specify this parameter and check its values after the intrinsic call. If an error or warning condition is encountered and you did not specify the status parameter, HPMYFILE causes the calling process to abort.

length

#### 32-bit signed integer by reference (optional)

Returns the length (in bytes) of the file name returned in the <code>formaldesig</code> parameter (including the two blanks that act as delimiters). A zero

returned indicates that no file name is returned.

#### myfile character array (optional)

Returns the absolute pathname or fully qualified MPE syntax name of the program or XL that called HPMYFILE.

The *myfile* parameter contains the name with delimiters. The first and last characters of the returned value are blanks that act as delimiters.

#### myfile\_length 32-bit signed integer by reference (optional)

On input, the <code>myfile\_length</code> parameter specifies the maximum <code>myfile</code> length in bytes. On output, <code>myfile\_length</code> returns the actual length of <code>myfile</code>, including the surrounding delimiters.

If myfile\_length is not correct upon input, variables allocated near myfile can be overwritten, or an error could occur. If the myfile\_length parameter is not specified, HPMYFILE determines if the myfile parameter is long enough to hold HPMYFILE to be returned.

Note that a value is not returned in <code>myfile\_length</code> if you do not specify the <code>myfile</code> parameter.

#### myfile\_syntax 32-bit signed integer by reference (optional)

On input, the *myfile\_syntax* parameter specifies the syntax that is used when HPMYFILE returns name in *myfile*.

On output, the actual syntax is returned in <code>myfile\_syntax</code>. This is only useful when MPE-escaped syntax is used. The name can be either a MPE syntax name or a HFS syntax name.

The possible syntaxes are:

0 MPE-escaped syntax

1 MPE-only syntax

2 HFS syntax

The default is MPE-only syntax. Note that if the <code>myfile</code> parameter is not specified, no value is returned in <code>myfile\_syntax</code>.

# **Operation Notes**

You can pass this file name to the HPGETPROCPLABEL intrinsic in the firstfile parameter. HPGETPROCPLABEL searches the files in the binding sequence of its calling process for a procedure, beginning with the file returned by HPMYFILE.

#### **Related Information**

Manual Resource Management Programmer's Guide.

#### **HPMYPROGRAM**

NM callable only.

Returns the file name of the program being executed by the calling process.

# **Syntax**

```
CA I32 I32

HPMYPROGRAM(formaldesig, status, length

CA I32 I32

myprogram, myprogram_length, myprogram_syntax);
```

#### **Parameters**

formaldesig character array (required)

Returns the fully qualified MPE syntax name of the program being executed by the calling process.

The <code>formaldesig</code> parameter must be at least 28 bytes in length in order to contain the longest possible MPE syntax file name with delimiters. The lockword is not returned. The first and last characters of the returned value are blanks that act as delimiters.

status

#### 32-bit signed integer by reference (optional)

HPMYPROGRAM returns a NM Loader error 128 when the program name is not represented using the syntax that the user specifies.

Returns the status of the HPMYPROGRAM intrinsic call. If no errors or warnings are encountered, status returns 32 bits of zero. If errors or warnings are encountered, status is interpreted as two 16-bit fields.

Bits (0:16) comprise <code>status.info</code>. A negative value indicates an error condition, and a positive value indicates a warning condition. Refer to the <code>MPE/iX Error Message Manual Volumes 1, 2 and 3</code> for a description of its value.

Bits (16:16) comprise *status.subsys*. The value represented by these bits defines the subsystem that set the status information. The subsystem identifier for HPMYPROGRAM is 104.

length

#### 32-bit signed integer by reference (optional)

Returns the length (in bytes) of the file name returned in the <code>formaldesig</code> parameter (including the two blanks that act as delimiters). A zero returned indicates that no file name is returned.

myprogram

#### character array (optional)

Returns the absolute pathname or fully qualified MPE syntax name of the program being executed by the calling process.

The *myprogram* parameter contains the name with delimiters. The first and last characters of the returned value are blanks that act as delimiters.

#### myprogram\_length 32-bit signed integer by reference (optional)

On input, the <code>myprogram\_length</code> parameter specifies the maximum <code>myprogram</code> length in bytes. On output, <code>myprogram\_length</code> returns the actual length of <code>myprogram</code>, including the surrounding delimiters.

If myprogram\_length is not correct upon input, variables allocated near myprogram can be overwritten, or an error could occur. If the myprogram\_length parameter is not specified, HPMYPROGRAM determines if the myprogram parameter is long enough to hold HPMYPROGRAM to be returned.

Note that a value is not returned in <code>myprogram\_length</code> if you do not specify the <code>myprogram</code> parameter.

#### myprogram\_syntax 32-bit signed integer by reference (optional)

On input, the <code>myprogram\_syntax</code> parameter specifies the syntax that is used when <code>HPMYPROGRAM</code> returns the name in <code>myprogram</code>. On output, the actual syntax is returned in <code>myprogram\_syntax</code>. This is only useful when MPE-escaped syntax is used. The name can be either a MPE syntax name or a HFS syntax name.

The possible syntaxes are:

0 MPE-escaped syntax

1 MPE-only syntax

2 HFS syntax

The default is MPE-only syntax. Note that if the myprogram parameter is not specified, no value is returned in myprogram syntax.

# **Operation Notes**

The HPMYPROGRAM intrinsic returns the fully qualified file name of the program being executed by this process. You can pass this name to the HPGETPROCPLABEL intrinsic in the <code>firstfile</code> parameter. HPGETPROCPLABEL searches the files in the binding sequence for a procedure, beginning with the program file. The program file is the first file in the binding sequence of the calling process.

#### **Related Information**

Manual Resource Management Programmer's Guide

# **HPPIPE**

Creates a pipe file type object defined as device type of streams, file type of pipes, and record format of byte streams.

# **Syntax**

```
I32 I32 I32 HPPIPE(read_fd, write_fd, status)
```

# **Parameters**

read_fd	32-bit signed integer by reference (required)
	Returns the read file descriptor for the pipe. Attempts to write to a read file descriptor results in an error.
write_fd	32-bit signed integer by reference (required)
	Returns the write file descriptor for the pipe. Attempts to read from a write file descriptor results in an error.
status	32-bit signed integer by reference (optional)
	Returns the <i>status</i> of the HPPIPE call. If no errors or warnings are encountered, status returns 32-bits of zero. If errors or warnings are encountered, status if interpreted as two 16-bit fields:
bits (0:16):	comprise status.info. A negative value indicates an error condition, and a positive value indicates a warning condition.
bits (16:16):	comprise status.subsys. The value represents the subsystem that sets the status information. The subsystem identifier for HPPIPE is the file system subsystem 143.
CAUTION	If an error or warning is encountered and the <i>status</i> parameter was not specified, HPPIPE causes the calling process to abort.

The following status.info values can be returned by HPPIPE:

<b>Status Code</b>	Meaning
-461	Maximum open files for operating system exceeded.
-18	Bounds violation on read_fd parameter.
-18	Bounds violation on write_fd parameter.
-80	An internal error occurred.
-81	The operation failed due to a lack of system resources.
-179	The user lacks the ability to create an object.

# **Operation Notes**

Enables creation of a pipe, which is a nameless object that can only be reached from members of its process's family. Returns two file numbers to the calling process that represent the write and read ends of the pipe. Use the FWRITE and FREAD intrinsics to read and write to the pipe. Data is returned in a first in, first out manner.

#### **Related Information**

Intrinsics FCLOSE, FCONTROL, FFILEINFO and FCHECK

Manual Resource Management Programmer's Guide

#### **HPRESETDUMP**

NM callable only.

Disarms the system debugger call from a process abort.

#### **Syntax**

I32
HPRESETDUMP(status);

#### **Parameters**

status

#### 32-bit signed integer by reference (optional)

Returns the status of the HPRESETDUMP call. If no errors or warnings are encountered, status returns 32 bits of zero. If errors or warnings are encountered, status is interpreted as two 16-bit fields.

Bits (0:16) comprise <code>status.info</code>. A negative value indicates an error condition, and a positive value indicates a warning condition. Refer to the <code>MPE/iX Error Message Manual Volumes 1, 2 and 3</code> for a description of its value.

Bits (16:16) comprise status. subsys. The value represented by these bits defines the subsystem that set the status information. The subsystem identifier for HPRESETDUMP is 165.

#### **Related Information**

Intrinsics HPSETDUMP, SETDUMP, RESETDUMP

Commands RESETDUMP

Manual MPE/iX System Debug Reference Manual

#### **HPSELECT**

Determine whether a file or group of files is ready to perform reads, writes, or if it has an exception condition, and whether to block on one or more of these events if the condition is not currently true.

# **Syntax**

#### **Functional Return**

#### numselect 16-bit signed integer (assigned functional return)

Returns a value representing the number of files that have selected true. The following values are returned:

Value	Meaning
n	The number of files that have selected true.
0	If a timeout value was assigned and the select "timed out".
-1	If an error occurred in the call, an internal error occurred, or if a soft interrupt occurred before any selected events or before the time limit expired.

#### **Parameters**

#### numfiles integer by value (required)

Passes the number of files (number of files -1) whose bits will be checked by HPSELECT.

Note that this parameter does not represent the number of files where a bit in one of the masks is being set. It represents the highest file number (minus 1) that will be examined by HPSELECT.

#### readmask character array by reference (optional)

Specifies which file numbers will be examined to see if the file that is ready for reading should be passed. The least significant bit of each 32-bit word represents the lowest file number in the word. The first word contains the bits for the first 32 files. Subsequent words contain the bits for additional groups of 32 files.

For each file number less than <code>numfiles</code>, the corresponding bit in the mask is set at return if the bit was set at entry and the file is ready for reading.

Bits representing file numbers greater than <code>numfiles</code> (minus 1) are ignored. The buffer containing the bit mask only needs to be as large as the number of 32-bit words required to contain the bits for <code>numfiles</code> files.

If a timeout is specified and the time limit has elapsed, the mask is cleared on return.

Default: No files are checked for reading.

#### writemask

#### character array by reference (optional)

Specifies which file numbers are to be examined to see if the file is ready for writing. The last significant bit of each 32-bit word represents the lowest file number in the word. The first word contains the bits for the first 32 files. Subsequent words contain the bits for additional groups of 32 files.

For each file number less than <code>numfiles</code>, the corresponding bit in the mask is set at return if the bit was set at entry and the file is ready for writing.

Bits representing file numbers greater than <code>numfiles</code> (minus 1) are ignored. The buffer containing the bit mask only needs to be as large as the number of 32-bit words required to contain the bits for <code>numfiles</code> files.

If a timeout is specified and the time limit has elapsed, the mask is cleared on return.

Default: No files are checked for writing.

#### exceptionmask character array by reference (optional)

Specifies which file numbers are to be examined to see if the file has detected an exception condition. The last significant bit of each 32-bit word represents the lowest file number in the word. The first word contains the bits for the first 32 files. Subsequent words contain the bits for additional groups of 32 files.

For each file number less than <code>numfiles</code>, the corresponding bit in the mask is set at return if the bit was set at entry and the file has detected an exception condition.

Bits representing file numbers greater than <code>numfiles</code> (minus 1) are ignored. The buffer containing the bit mask only needs to be as large as the number of 32-bit words required to contain the bits for <code>numfiles</code> files.

If a timeout is specified and the time limit has elapsed, the mask is cleared on return.

Default: No files are checked for exception conditions.

#### timeout

#### record by reference (optional)

Specifies a maximum interval to wait for the selection to complete. If a <code>timeout</code> value of 0 is supplied, <code>HPSELECT</code> checks for the specified conditions, sets the return mask, and returns without blocking even if none of the specified conditions are true. If a <code>timeout</code> value is not specified, <code>HPSELECT</code> waits until an event causes one of the masks to be returned with a non-zero value.

#### **HPSELECT**

The timeout value is specified by a 64-bit record containing the following two fields:

32-bit unsigned integer = seconds

32-bit integer = microseconds

Values up to 2\*\*32 seconds can be specified.

Default: HPSELECT blocks until one of the specified conditions is true.

#### status

#### 32-bit integer by reference (optional)

Returns the status of the HPSELECT call. If no errors or warnings are encountered, *status* returns 32 bits of zero. If errors or warnings are encountered, *status* is interpreted as two 16-bit fields.

Bits (0:16) comprise status.info. A negative value indicates an error condition, and a positive value indicates a warning condition. Refer to the MPE/iX Error Message Manual Volumes 1, 2 and 3 for a description of its value.

Bits (16:16) comprise status.subsys. The value represented by these bits defines the subsystem that set the status information. The subsystem identifier for HPSELECT is 143.

Possible error values of status.info are:

	Value	Meaning
	-9	Illegal parameter - the value of numfiles is negative or an invalid timeout value was specified.
	-18	Bounds violation - one or more parameters point to an invalid address or to an address the user does not have access to.
	-30	Invalid file reference - one or more of the bit masks specified an invalid file number.
	-90	Timeout - the time limit expired before any selected events occurred.
	-91	Soft interrupt - a soft interrupt occurred before any selected events occurred or before the time limit expired.
	No status	If status is not passed in, no status is returned.
NOTE	HPSELECT will not ESCAPE if an error is detected and the <i>status</i> parameter was not supplied. Errors are also indicated by a -1 in the <i>numselect</i> parameter (functional return). For assurance of a successful completion, check the functional return.	
	The only file type HPSELECT always	supported by HPSELECT is Net IPC. For all other file types, returns TRUE.

# **Related Information**

Intrinsics IOWAIT

#### **HPSETCCODE**

NM callable only.

Sets the condition code for the calling process.

#### **Syntax**

I32V
HPSETCCODE(ccodevalue);

#### **Parameters**

ccodevalue

#### 32-bit signed integer by value (required)

Sets the condition code for the calling process.

The valid values are:

Value	Meaning
0	Condition Code Greater Than (CCG). A special condition occurred but may not have affected the execution of the request.
1	Condition Code Less Than (CCL). The request was not granted because an error condition occurred.
2	Condition Code Equal (CCE). The request was granted.
Any other	values are converted to 1 (CCI)

Any other values are converted to 1 (CCL).

# **Operation Notes**

The condition code is implemented as two bits associated with each process. From the condition code value, basic information about what happened during execution of an intrinsic can be learned.

Although Pascal\XL has a built-in function that lets you check the condition code, it does not allow you to set it. If you write procedures and want to return information through a condition code, then use the HPSETCCODE intrinsic. It is the only mechanism for setting the condition code. Only source code compatible routines (implemented in native mode or called through native mode switch stubs) should call HPSETCCODE.

The HPSETCCODE intrinsic is the only mechanism available for setting the condition code in the native mode environment.

#### **Related Information**

Manual Switch Programming Guide

#### **HPSETDUMP**

NM callable only.

Arms the system debugger call from a process abort.

#### **Syntax**

```
I32 CA
HPSETDUMP(status,cmdstr);
```

#### **Parameters**

status 32-bit signed integer (optional)

Returns the status of the HPSETDUMP call. If no errors or warnings are encountered, <code>status</code> returns 32 bits of zero. If errors or warnings are encountered, <code>status</code> is interpreted as two 16-bit fields.

Bits (0:16) comprise *status.info*. A negative value indicates an error condition, and a positive value indicates a warning condition. Refer to the *MPE/iX Error Message Manual Volumes 1, 2 and 3* for a description of its value.

Bits (16:16) comprise status.subsys. The value represented by these bits defines the subsystem that set the status information. The subsystem identifier for HPSETDUMP is 165.

cmdstr

#### character array (optional)

An array of characters of up to 255 characters containing the system debugger commands. The first character in the buffer is recognized as the delimiter. The last character in the command string must be immediately followed by that same delimiter.

# **Operation Notes**

The process enabling the system debugger can be the current process or any child of the current process created after the intrinsic call. The commands are contained in a character array, left-justified, with a delimiting character as the first and last character of the command string.

Before a process aborts, Debug is called to execute the commands in <code>cmdstr</code>. Any command that attempts to obtain user input causes an error when executed by Debug. If the process that aborts is being run from a job, the process terminates after executing the command string. If the process is being run from a session, then after the specified command string has been executed, Debug stops to accept interactive commands with I/O performed at the user terminal if the following conditions are met: the abort did not occur while in system code; and the process entered the abort code through a native mode interrupt (typically caused by arithmetic and code related traps).

Once Debug accepts interactive input, the user is free to enter any DEBUG command. The

# Command Definitions (HPMERGEEND-LOGSTATUS) **HPSETDUMP**

user may resume the process or terminate it with the Debug  ${\tt CONTINUE}$  command.

If the abort is caused by a stack overflow, a stack trace is printed and the process is terminated immediately and the command string is not executed.

# **Related Information**

Intrinsics HPDEBUG, HPRESETDUMP, RESETDUMP, SETDUMP, STACKDUMP

Commands DEBUG, SETDUMP

Manual MPE/iX System Debug Reference Manual

# **HPSORTEND**

NM callable only.

Releases the SORT/XL work area and ends the sorting operation.

# **Syntax**

I32 I32A
HPSORTEND(status, statistics);

**NOTE** 

HPSORTEND must be called to terminate SORT/XL and release the work space.

#### **Parameters**

status

#### 32-bit signed integer by reference (optional)

Returns the status of the HPSORTEND call. If no errors or warnings are encountered, status returns 32 bits of zero. If errors or warnings are encountered, status is interpreted as two 16-bit fields.

Bits (0:16) comprise *status.info*. A negative value indicates an error condition, and a positive value indicates a warning condition. Refer to the *MPE/iX Error Message Manual Volumes 1, 2 and 3* for a description of its value.

Bits (16:16) comprise status.subsys. The value represented by these bits defines the subsystem that set the status information. The subsystem identifier for HPSORTEND is 195.

statistics

#### 32-bit signed integer array (optional)

Returns SORT/XL operation information:

Value	Meaning
1	Number of records sorted
2	Number of intermediate passes
3	Number of bytes used for the Hewlett-Packard SORT program work area
4	Number of compares
5	CPU time used in milliseconds
6	Elapsed time in milliseconds

**NOTE** 

The statistics array should be the same array that was passed to the HPSORTINIT intrinsic. It must be referenced by the same name.

# **Operation Notes**

HPSORTEND initiates the merge phase of the Hewlett-Packard SORT program and writes to the output file if the HPSORTOUTPUT intrinsic is not used. HPSORTEND is required if you called HPSORTINIT. Call HPSORTEND either after all calls to the output file are completed by the HPSORTINIT intrinsic, or after all calls to the HPSORTOUTPUT intrinsic are completed. HPSORTEND must be called in the same process as the HPSORTINIT intrinsic.

# **Related Information**

Intrinsics HPSORT, HPMERGE

Manual SORT-MERGE/XL Programmer's Guide

## **HPSORTERRORMESS**

NM callable only.

Retrieves an error message if a fatal error occurs in SORT/XL.

# **Syntax**

I32 CA I32
HPSORTERRORMESS(status, message, length);

# **Parameters**

status 32-bit signed integer by reference (optional)

Passes the status of a previous HPSORT intrinsic call that failed. The status value passed in is used to locate the appropriate message catalog entry associated with the status value. If no errors or warnings were encountered during the execution of HPSORTERRORMESS, status returns 32 bits of zero. If errors or warnings are encountered, status is interpreted as two 16-bit fields.

Bits (0:16) comprise *status.info*. A negative value indicates an error condition, and a positive value indicates a warning condition. Refer to the *MPE/iX Error Message Manual Volumes 1, 2 and 3* for a description of its value.

Bits (16:16) comprise *status.subsys*. The value represented by these bits defines the subsystem that set the status information. The subsystem identifier for HPSORTERRORMESS is 195.

message character array (optional)

Returns the text of the error message. This parameter may be up to 80 characters long.

length 32-bit signed integer by reference (optional)

Returns the actual length of the message parameter in characters.

#### **Related Information**

Intrinsics HPSORT, HPMERGE

Manual SORT-MERGE/XL Programmer's Guide

## **HPSORTINIT**

NM callable only.

Initializes the SORT/XL subsystem.

# **Syntax**

```
I32
                   I32A
                             I32A
                                       I32
HPSORTINIT(status, inputfiles, outputfiles, outputoption,
              I32V
                      I32V
                             I32V I32A
           reclength, numrecs, numkeys, keys
                    PROC
                             PROC
                                       I32A
           altseq, keycompare, errorproc, statistics,
              I32V
                     I32A
           memsize,charseq);
```

#### **Parameters**

#### status

#### 32-bit signed integer by reference (optional)

Returns the status of the HPSORTINIT call. If no errors or warnings are encountered, status returns 32 bits of zero. If errors or warnings are encountered, status is interpreted as two 16-bit fields.

Bits (0:16) comprise status. info. A negative value indicates an error condition, and a positive value indicates a warning condition. Refer to the MPE/iX Error Message Manual Volumes 1, 2 and 3 for a description of its value.

Bits (16:16) comprise status. subsys. The value represented by these bits defines the subsystem that set the status information. The subsystem identifier for HPSORTINIT is 195.

#### inputfiles

#### 32-bit signed integer array (optional)

Passes the file identification numbers of the input files to be sorted. The last element of this array should be set to zero. If the files are opened with either the NOBUF or MR (multirecord) access option (aoption), the Hewlett-Packard SORT program performs the buffering and blocking\deblocking. \$NULL is not a valid input file.

If this parameter is not used, there must be a call to HPSORTINPUT to supply records to the Hewlett-Packard SORT program.

#### outputfiles 32-bit signed integer array (optional)

Passes the file identification number of the output file. The second array element must be a zero, indicating the end of the array. If the files are opened with either the NOBUF or MR (multirecord) access option (aoption), the SORT/XL program performs the buffering and blocking\deblocking.

If you do not supply this parameter, you must call HPSORTOUTPUT to

retrieve the sorted records.

### outputoption 32-bit signed integer by value (optional)

Passes a value determining the format of the output records:

Value	Meaning
0	Output record the same as input record (default)
1	Output record, a 32-bit integer output in binary format, value is the logical (relative) record number of the record
2	Output record contains only the key fields, concatenated together with the major keys on the left, followed by the remaining keys
3	Output record is the logical record number (in binary format) followed by the key fields

# reclength 32-bit signed integer by value (optional)

Maximum length of a record in bytes. If you do not specify reclength, the record length is taken from the first file specified in the <code>inputfiles</code> parameter. If you do not specify <code>inputfiles</code>, you must specify this parameter.

# numrecs 32-bit signed integer by value (optional)

Upper bound to the number of records to be sorted. Use <code>numrecs</code> only if all input records do not reside on disk. <code>numrecs</code> may be used to determine the size of the temporary scratch files that SORT builds. The size of the scratch file(s) that SORT uses is calculated in the following way:

If all records are on disk, the size of the scratch file number is derived from the current EOF value of the input file and any value supplied for this parameter is ignored. (If there are multiple input files, then the sum of their EOFs is used).

If all files to be sorted do not reside on disk, or if you do not specify any input files at all, and you supply this parameter, <code>numrecs</code> will determine the size of the scratch file(s). Otherwise if you do not supply this parameter, a default value of 10,000 records per tape file is used.

#### numkeys 32-bit signed integer by value (optional)

Number of keys used during the comparison of records. This parameter can be either equal to or greater than one. If you specify the <code>numkeys</code> parameter, you must also specify the <code>keys</code> parameter. Together, <code>numkeys</code> and <code>keys</code> describe the way records are sorted.

#### keys 32-bit integer array (optional)

Passes information about the keys used during the comparison of records. If you specify the *keys* parameter, you must specify the *numkeys* parameter. Together, *keys* and *numkeys* describe the way records are sorted.

For each key, there are four entries in the array. The first element gives the

NOTE

altseq

ASCII

**EBCDIC** 

position of the first byte of the key within the input record. The second element gives the number of bytes in the key. The third element indicates the type of data:

	the type of dat	.a.	
	Value	Meaning	
	0	Byte type (ASCII or	EBCDIC)
	1	Twos complement (integer)	including 16-bit and 32-bit signed
	2	Hewlett-Packard 30 real and long)	000 floating-point format (including
	3	IEEE standard floa 128-bit values)	ting-point format; (32-bit, 64-bit, and
	4	Packed decimal wit	h odd number of digits
	5	Packed decimal wit	h even number of digits
	6	Display trailing sign	n
	7	Display leading sign	า
	8	Display trailing sign	n separate
	9	Display leading sign	n separate
	10	Character	
	11	Reserved for the ope	erating system
	12	Short floating-point	decimal
	13	Floating-point decimal	
	The fourth ele	ment gives the orderi	ng sequence of the records:
	Value	Meaning	
	0	Ascending	
	1	Descending	
oj	0 0	_	e maintained throughout the SORT/XL you have called the HPSORTEND
	character an	ray (optional)	
	Passes an alteraccording to the	rnate collating seque	nce. The first element is specified ere the sequence comprises the erows:
	ASCII	EBCDIC	ALTSEQ
	chr(255)	chr(2)	chr(0)
	chr(1)	chr(255)	undefined

The second element specifies one fewer than the total number of characters in the collating sequence.

If the first element is CHR(0), the remaining array elements comprise the actual collating sequence responsible for the particular Hewlett-Packard SORT operation.

Default: element 1 = CHR(255), element 2 = CHR(255)

keycompare procedure (reserved)

Do not specify this parameter, but maintain parameter position.

errorproc procedure (reserved)

Do not specify this parameter, but maintain parameter position.

statistics 32-bit signed integer array (optional)

Returns information on the SORT/XL operation:

32-bit signed integer by value (reserved)	
6	Elapsed time in milliseconds
5	CPU time used in milliseconds
4	Number of compares
3	Number of bytes in the SORT/XL program work area
2	Number of intermediate passes
1	Number of records sorted
Value	Meaning

Do not specify, but maintain parameter position.

charseq 32-bit signed integer array (optional)

Passes language information. Set the first element to 1 and the second element to the language ID of the native language collating sequence to be used for keys of type character (*keys* parameter equal to 10).

### **Related Information**

memsize

Intrinsics HPSORT, HPMERGE

Manual SORT-MERGE/XL Programmer's Guide

## **HPSORTINPUT**

NM callable only.

Passes records, one at a time, to SORT/XL.

# **Syntax**

I32 CA I32V
HPSORTINPUT(status,buffer,length);

#### **Parameters**

status 32-bit signed integer by reference (optional)

Returns the status of the HPSORTINPUT call. If no errors or warnings are encountered, status returns 32 bits of zero. If errors or warnings are encountered, status is interpreted as two 16-bit fields.

Bits (0:16) comprise *status.info*. A negative value indicates an error condition, and a positive value indicates a warning condition. Refer to the *MPE/iX Error Message Manual Volumes 1, 2 and 3* for a description of its value.

Bits (16:16) comprise status. subsys. The value represented by these bits defines the subsystem that set the status information. The subsystem identifier for HPSORTINPUT is 195.

buffer character array (optional)

Passes the next input record.

*length* **32-bit signed integer by value (optional)** 

Length of the *buffer* parameter in bytes. This value should be long enough to contain all specified keys, but not longer than the record size specified in the *reclength* parameter of the HPSORTINIT intrinsic.

# **Operation Notes**

Provides an alternative method for supplying input records to SORT/XL. Use this intrinsic only if the <code>inputfiles</code> parameter in a call to the <code>HPSORTINIT</code> intrinsic was not used. A call to <code>HPSORTINPUT</code> follows a call to <code>HPSORTINIT</code> and <code>precedes</code> calls to <code>HPSORTOUTPUT</code> and <code>HPSORTEND</code>.

### **Related Information**

Intrinsics HPSORT, HPMERGE

Manual SORT-MERGE/XL Programmer's Guide

# **HPSORTOUTPUT**

NM callable only.

Retrieves records, one at a time, from SORT/XL program.

# **Syntax**

I32 CA I32
HPSORTOUTPUT(status,buffer,length);

#### **Parameters**

status 32-bit signed integer by reference (optional)

Returns the status of the HPSORTOUTPUT call. If no errors or warnings are encountered, status returns 32 bits of zero. If errors or warnings are encountered, status is interpreted as two 16-bit fields.

Bits (0:16) comprise *status.info*. A negative value indicates an error condition, and a positive value indicates a warning condition. Refer to the *MPE/iX Error Message Manual Volumes 1, 2 and 3* for a description of its value.

Bits (16:16) comprise *status.subsys*. The value represented by these bits defines the subsystem that set the status information. The subsystem identifier for HPSORTOUTPUT is 195.

buffer character array (optional)

Returns the next output record. The format of this record is as specified in the *outputoption* parameter of the HPSORTINIT intrinsic.

1ength 32-bit signed integer by reference (optional)

Returns the length of the *record* parameter value. When no more records remain, the value of this parameter is set to -1.

# **Operation Notes**

Provides an alternative method for retrieving output records from SORT/XL. HPSORTOUTPUT puts each output record from SORT/XL into the array specified by the buffer parameter. If the HPSORTINPUT intrinsic was used, HPSORTOUTPUT signals the end of the input process; call HPSORTOUTPUT only after HPSORTINPUT has passed all records. Use HPSORTOUTPUT only if the outputfiles parameter was not specified in the call to HPSORTINIT. A call to HPSORTOUTPUT always precedes a call to HPSORTEND.

### **Related Information**

Intrinsics HPSORT, HPMERGE

Manual SORT-MERGE/XL Programmer's Guide

## **HPSORTSTAT**

NM callable only.

Prints the SORT/XL statistics on \$STDLIST.

# **Syntax**

I32 I32A
HPSORTSTAT(status, statistics);

#### **Parameters**

#### status

# 32-bit signed integer by reference (optional)

Returns the status of the HPSORTSTAT call. If no errors or warnings are encountered, status returns 32 bits of zero. If errors or warnings are encountered, status is interpreted as two 16-bit fields.

Bits (0:16) comprise *status.info*. A negative value indicates an error condition, and a positive value indicates a warning condition. Refer to the *MPE/iX Error Message Manual Volumes 1, 2 and 3* for a description of its value.

Bits (16:16) comprise status.subsys. The value represented by these bits defines the subsystem that set the status information. The subsystem identifier for HPSORTSTAT is 195.

#### statistics

### 32-bit signed integer array (optional)

Contains the following statistical information about the SORT/XL operation:

- Number of sorted records
- Number of intermediate passes
- · Number of bytes used for the work area
- Number of compares
- · CPU time in milliseconds
- Elapsed time in milliseconds

This parameter is returned from the HPSORTEND intrinsic.

#### **NOTE**

The statistics array should be the same array that was passed to the HPSORTINIT and HPSORTEND intrinsics. It must be referenced by the same name.

# **Operation Notes**

Call HPSORTSTAT after you have called the HPSORTEND intrinsic. A call to HPSORTSTAT is valid only if the statistics parameter is specified to the HPSORTINIT and HPSORTEND intrinsics. The same array is supplied to HPSORTSTAT.

# **Related Information**

Intrinsics HPSORT, HPMERGE

Manual SORT-MERGE/XL Programmer's Guide.

# **HPSORTTITLE**

NM callable only.

Prints the version number and title information for SORT/XL on \$STDLIST and prints the date and time produced by the DATELINE intrinsic.

# **Syntax**

132
HPSORTTITLE(status);

#### **Parameters**

status

# 32-bit signed integer by reference (optional)

Returns the status of the HPSORTTITLE call. If no errors or warnings are encountered, status returns 32 bits of zero. If errors or warnings are encountered, status is interpreted as two 16-bit fields.

Bits (0:16) comprise <code>status.info</code>. A negative value indicates an error condition, and a positive value indicates a warning condition. Refer to the <code>MPE/iX Error Message Manual Volumes 1, 2 and 3</code> for a description of its value.

Bits (16:16) comprise status. subsys. The value represented by these bits defines the subsystem that set the status information. The subsystem identifier for HPSORTTITLE is 195.

# **Operation Notes**

Call HPSORTTITLE any time after declaring the system intrinsics.

### **Related Information**

Intrinsics HPSORT, HPMERGE

Manual SORT-MERGE/XL Programmer's Guide

## **HPSWITCHTOCM**

NM callable only.

Makes native mode (NM) to compatibility mode (CM) mixed-mode procedure calls possible.

# **Syntax**

#### **Parameters**

proc	record	(rea	uire	d)
PICC	100014	1-04		u,

Passes the target CM procedure identifier, which you can specify either by a library to search and an ASCII name of up to 16 characters or by a CM plabel (obtained from the HPLOADCMPROCEDURE or LOADPROC intrinsic).

The structure of the *proc* record varies, depending on how the target procedure is identified. All variants have a *p\_proc\_id\_type* field.

method

# 32-bit signed integer by value (required)

Passes a value indicating whether the CM target procedure runs in normal, split-stack, or no-copy mode. Valid values are:

Value	Meaning
0	Normal (non-split-stack)
1	Split-stack
2	No-copy

#### **NOTE**

If all parameters are within the CM stack or the length of the reference parameters are less than the threshold, use the normal value. If the reference parameters are outside of the CM stack (split-stack), wrap the reference parameters in an extra data segment if the reference parameters are outside of the CM stack (split-stack method). The no-copy method is the same as the split-stack method, except that the threshold check is omitted.

numparms 32-bit signed integer by value (required)

The number of parameters you are passing to the CM target procedure.

parms array of records (required)

Passes descriptions of each parameter being passed to the CM target procedure. Each parameter is located and described by a record in this array.

fretlen	32-bit signed	integer l	by value (	(optional)
iretien	o⊱bit Signed	mteger	by value (	(opuona

The length in bytes of the optional functional return value.

### fretval record by value (optional)

NM pointer to the beginning of the area to which the optional functional

return value is returned.

#### condcode 16-bit signed integer by reference (optional)

Returns the condition code that the target CM procedure returns. Valid values are in the range 0..2.

#### **NOTE**

If a call to  $\verb|HPSWITCHTOCM|$  fails, the value of the condcode parameter becomes undefined. Before attempting to use the condcode, first check the value of the status parameter.

#### status

### 32-bit signed integer by reference (optional)

Returns the status of the HPSWITCHTOCM intrinsic call. If no errors or warnings are encountered, *status* returns 32 bits of zero. If errors or warnings are encountered, *status* is interpreted as two 16-bit fields.

Bits (0:16) comprise <code>status.info</code>. A negative value indicates an error condition, and a positive value indicates a warning condition. Refer to the <code>MPE/iX Error Message Manual Volumes 1, 2 and 3</code> for a description of its value.

Bits (16:16) comprise *status.subsys*. The value represented by these bits defines the subsystem that set the status information. The subsystem identifier for HPSWITCHTOCM is 100.

# **Operation Notes**

There are differences in data and variable representations between NM and CM. Programs that switch from NM to CM must use the HPSWITCHTOCM intrinsic which provides mixed-mode execution access and performs the necessary parameter translation between the two modes of execution.

### **Related Information**

Manual Switch Programming Guide

# **HPSWTONMNAME**

CM callable only.

Allows CM user programs, user libraries, and system code to invoke NM procedures as follows:

- Convert CM references in an argument list to virtual NM addresses.
- · Change the execution mode.
- Invoke the NM procedure specified by the CM caller.

# **Syntax**

```
CA I16V CA I16V status:= HPSWTONMNAME(procname,proclen,libname,liblen, I16V I16 I16 I16V nparms,arglist,argdesc,functype)
```

# **Functional Return**

status I32 (assigned functional return)

Returns a 32-bit integer indicating the status of the call.

#### **Parameters**

procname	character array by reference (required)		
	Passes the target procedure name. The target procedure must be contained in an executable library (XL). If the value of <code>procname</code> is invalid, blank, or does not contain the NM procedure, NL.PUB.SYS is searched.		
proclen	16-bit signed integer by value (required)		
	Passes the byte length of the procedure name.		
libname	character array by reference (required)		
	Passes the name of the NM library to be searched. If the value of $\it libname$ is invalid, blank or does not contain the NM procedure, NL.PUB.SYS is searched.		
NOTE	By default, the search for the referenced library occurs in the procedure's group and account. In order to reference a library in some other group and/or account, you must be sure that <code>libname</code> is a fully qualified name (name.group.account)		
liblen	16-bit signed integer by value (required)		
	Passes the byte length of the library name.		

nparms 16-bit signed integer by value (required)

Passes the number of parameters to be passed to the target NM procedure. It specifies the length of the *argdesc* array. Account for any hidden

parameters (for example, parameters, an extensible parameter list, and so

forth).

arglist 16-bit signed integer array by reference (required)

Passes the actual parameters to be passed in the NM procedure.

argdesc 16-bit signed integer array by reference (required)

Passes integer codes describing the parameters held in the arglist array.

Refer to Switch Programming Guide for code descriptions.

functype 16-bit signed integer by value (required)

Passes the data type of the value the target procedure returns if it is a function. If the target is not a function, the value of this parameter is zero.

Refer to Switch Programming Guide for possible values.

# **Operation Notes**

Do not use HPSWTONMNAME to invoke a native mode (NM) system supplied intrinsic. The result of the call may be unpredictable.

NM code can address the entire CM stack, so there is no copying of reference parameters. The length of each parameter is not needed because lengths are implied in the descriptor list.

Switches by name involve high system overhead on the first call per name, but substantially lower overhead on each subsequent call for that name. The HPSWTONMNAME, HPSWITCHTOCM, HPLOADCMPROCEDURE, and HPLOADNMPROC intrinsics perform a hashing function on the name of the other-mode procedure and store the plabel for that procedure in a system internal hash table. The LOADPROC intrinsic, does not perform hashing and involves high system overhead each time it is called.

The strings supplied as values of the *procname* and *libname* parameters must exactly match the names of the target NM routine and its NM library, respectively.

**NOTE** By default, the search for the referenced library occurs in the procedure's

group and account. In order to reference a library in some other group and/or account, you must be sure that <code>libname</code> is a fully qualified name

(name.group.account)

### **Related Information**

Manual Switch Programming Guide

## **HPSWTONMPLABEL**

CM callable only.

Allows CM user programs, user libraries, and system code to invoke NM procedures as follows:

- Convert CM references in the argument list to virtual NM addresses.
- Change the execution mode.
- Invoke the NM procedure specified by the CM caller.

# **Syntax**

```
U32V
                     I16V
                              I16
                                     I16
status:=HPSWTONMPLABEL(proc,nparms,arglist,argdesc,
               I16V
             functype);
```

#### **Functional Return**

**I32** (assigned functional return) status

Returns a 32-bit integer indicating the status of the call.

#### **Parameters**

32-bit unsigned integer by value (required) proc

Passes the NM plabel of the target procedure name. This plabel is usually

obtained by calling the HPLOADNMPROC intrinsic.

16-bit signed integer by value (required) nparms

> Passes the number of parameters to be passed to the target NM procedure. It specifies the length of argdesc. Account for any hidden parameters

(such as, parameters, an extensible parameter list, and so forth). .

16-bit signed integer array by reference (required) arglist

Passes the actual parameters to be passed to the NM procedure.

arqdesc 16-bit signed integer array by reference (required)

Passes integer codes describing the parameters held in the arglist array

(that is, byte, word, double, pointer, and so forth).

functype 16-bit signed integer by value (required)

> Passes the data type of the value the target procedure returns if it is a function. If the target is not a function, the value of this parameter is zero. Refer to the Switch Programming Guide for supported function types.

# **Operation Notes**

Do not use  ${\tt HPSWTONMPLABEL}$  to invoke a native mode (NM) system supplied intrinsic. The result of the call may be unpredictable.

NM code can address the entire CM stack, so there is no copying of reference parameters. The length of each parameter is not required because lengths are implied in the descriptor list.

# **Related Information**

Manual Switch Programming Guide

# **HPUNLOADCMPROCEDURE**

NM callable only.

Unloads a target CM procedure whose plabel is obtained through the HPLOADCMPROCEDURE intrinsic.

# **Syntax**

CA U8V I32
HPUNLOADCMPROCEDURE(procname, library, status);

#### **Parameters**

### procname character array (required)

Passes as ASCII procedure name, left-justified and padded with blanks. The name can have a maximum of 16 characters.

# 1ibrary 8-bit unsigned integer by value (required)

Passes indicator of the CM segmented library to be searched. The valid values are as follows:

Value	Meaning
0	Search the system SL only (default)
1	Search the logon account SL, then the system SL
2	Search the logon group SL, then the logon account SL, and then the system SL $$
3	Search the program file's account SL, then the system SL
4	Search the program file's group SL, then the program file's account SL, and then the system SL

#### status 32-bit signed integer by reference (optional)

Returns the status of the HPUNLOADCMPROCEDURE intrinsic call. If no errors or warnings are encountered, <code>status</code> returns 32 bits of zero. If errors or warnings are encountered, <code>status</code> is interpreted as two 16-bit fields.

Bits (0:16) comprise status.info. A negative value indicates an error condition, and a positive value indicates a warning condition. Refer to the  $MPE/iX\ Error\ Message\ Manual\ Volumes\ 1,\ 2\ and\ 3$  for a description of its value.

Bits (16:16) comprise *status.subsys*. The value represented by these bits defines the subsystem that set the status information. The subsystem identifier for HPUNLOADCMPROCEDURE is 105.

# **Operation Notes**

Procedures are automatically unloaded when your process terminates. Use the  ${\tt HPUNLOADCMPROCEDURE}$  intrinsic to unload before the process terminates.

# **Related Information**

Manual Switch Programming Guide

### **HPVOLINFO**

Returns volume information.

Up to six items of information can be retrieved. They must be specified in pairs (,itemnum, item) and separated by commas

# **Syntax**

#### **Parameters**

status

# 32-bit integer (optional)

Returns the status of the HPVOLINFO call. If no errors or warnings are encountered, status returns 32 bits of zero. If errors or warnings are encountered, status is interpreted as two 16-bit fields.

Bits (0:16) comprise *status.info*. A negative value indicates an error. A positive value indicates a warning.

Bits (16:16) comprise *status.subsys*. This value defines the subsystem that set the status information. On MPE/iX the volume management identification number is 163. On MPE V, this field contains a 0 (zero).

#### **NOTE**

It is good programming practice to specify <code>status</code> and check its value after the intrinsic call. If you do not specify <code>status</code> and an error condition is encountered, <code>HPVOLINFO</code> causes the calling process to abort.

The error (negative) / warning (positive) values of status.info that can be returned from a call to HPVOLINFO are given here.

Values marked with an asterisk (\*) are returned by the MPE/iX version of HPVOLINFO only.

Value	Meaning
0	No errors or warnings (successful call).
150	Array passed in cannot hold all nameslist truncated.
151	File label is unreadable.
152*	Parts of the set or class are not mounted. Data was gathered on the portion of the set or class that was mounted, so the data may be incomplete.
-150	Invalid itemnum.

-151	Missing itemnum or item (not paired).
-152	Required parameter omitted.
-153	Parameter address out of bounds.
-154	Split stack calls not allowed.
-155	LDEV, volume set/class, volume not mounted.
-156	Invalid volume specifier number.
-157	Invalid volume specifier.
-158	LDEV not a disk LDEV.
-159	Device class not configured for volumes.
-160	Device class does not map into a volume class.
-161	Free space range sizes not in ascending order.
-162	Invalid number of free space ranges specified.
-163	Volume class cannot be specified with system set.
-164	Error while scanning the directory.
-165	Volume label is unreadable.
-166	Disk free space map is bad.
-167	Allocation is disabled for disk free map.
-168	Defective tracks table is unreadable.
-169	Disk I/O error.
-170	Virtual memory is only valid on system volumes.
-171	Directory size is not valid for specified volume.
-172	Spoolfiles are valid only on system volumes.
-173	Item number is valid only on MPE/iX systems.
-174	Item number is valid only on MPE V systems.
-175	List length specified is invalid.
-176	Item number / volume specifier number combination is illegal.
-177	Item is not yet implemented.
-178	Volume table is in an inconsistent state.
-179	Unrecognized drive type.
-180*	Physical I/O error.
-181*	An unexpected error was detected. Check the error stack to determine the exact error.
-182*	An error was detected in the label management

	error.
-183*	Disk access error. Check the error stack to determine the exact error.
-184*	A mirrored volume that was specified is disabled.
-185*	The volume set specified is not a volume set on the system.
-186*	The volume class specified is not present in the volume set specified.
-187*	The member volume specified is not present in the volume set specified.

### volspecifiernum 16-bit signed integer by value (optional)

A 16-bit integer indicating which volume specifier is to be used to obtain information from HPVOLINFO. The default value for volspecifiernum is 0 (zero) if it is not included by the caller. This parameter is used in conjunction with the volspecifier parameter.

The following are the valid volume specifier numbers:

Value	Meaning
0	Volume specifier is ignored. Using 0 (zero) is the same as specifying all the volumes on the system.
1	Volume specifier is the logical device number of the volume for which information is to be obtained.
2	Volume specifier is a volume set name.
3	Volume specifier is a volume set/volume class name pair.
4	Volume specifier is a volume set/volume name pair.
5	Volume specifier is a device class name.

#### volspecifier Type varies (optional).

The volspecifier is optional when volspecifiernum is 0 (zero).

However, for a *volspecifiernum* of 1, 2, 3, 4, or 5, you must specify a *volspecifier* parameter.

On MPE V, you must declare volspecifier as a byte array.

The data type of the volspecifier depends on the volspecifiernum.

### volspecifiernum volspecifier

0	Ignored
1	16-bit signed integer
2, 3, 4, 5	Character array

When 0 (zero) is used as the <code>volspecifiernum</code>, the <code>volspecifier</code> is ignored. A <code>volspecifiernum</code> of 0 (zero) refers to all the volumes on the system. This includes all system and nonsystem volumes.

When 1 is used as the *volspecifiernum*, the *volspecifier* must be an LDEV number that corresponds to a configured and mounted volume. An LDEV number can be any number from 1 through 999.

For character specifiers, the first character determines the delimiter character for the parameter. The delimiter must be printable; it cannot be alphanumeric or one of the special characters ". , :" or "\_" as explained below. For example, to pass the volume set  ${\tt MVSN1}$ , you may use % as the delimiter:

%MVSN1%

# **Operation Notes**

• For *volspecifiernum* of 3 or 4, the volume set name and the volume class or volume name must be separated by a colon:

```
%SET:CLASS%
```

A colon cannot be used as a delimiter.

- Since a volume set or class can be fully qualified on MPE V, periods are allowed *in the name*. Because periods and underscores are allowed in an MPE/iX name, these characters cannot be used as delimiters.
- For *volspecifiernum* of 2 or 3 on MPE V (private volumes), a volume set/class name may be partially or fully qualified:

```
VSETNAME.GROUP.ACCT
CLASSNAM.GROUP.ACCT
```

Each field of the name must consist of one to eight alphanumeric characters. The first character must be a letter. The name may have up to 55 characters:

```
SETxxxxx.GROUPxxx.ACCOUNTx:CLASSxxx.GROUPxxx.ACCOUNTx%
```

This name has six 8-character fields, four periods, a colon, and two delimiters. When the volume set or class name is not fully qualified, it refers to the volume set or class in the logon group/account.

- On MPE/iX, a valid volume set or class name may contain as many as 32 characters. The first character must be a letter. The rest may be any combination of alphanumeric characters, including the underscore "\_" and the period ".".
- On MPE/iX, the name of the system volume set is MPEXL\_SYSTEM\_VOLUME\_SET. The system volume set on MPE V does not have a predefined name; thus, the name MPEXL\_SYSTEM\_VOLUME\_SET is used for compatibility with MPE/iX.
  - On both systems, this is the volume set name returned for items #3 and #12.
- When the system volume set name is used on MPE V, it must not be followed by a class name Refer to the discussion for <code>volspecifiernum 5</code>, below)
  - On MPE V, group and account names cannot be used to partially or fully qualify the set or volume name when the system volume set name is specified.

• For volspecifiernum 4 on MPE V, a volume name consists of as many as eight alphanumeric characters. The first character must be a letter. For private volumes, names may be partially or fully qualified (vname.group.acct). Each field of the name must be one to eight alphanumeric characters, the first of which must be a letter. The maximum number of characters allowed is 55.

SETxxxxx.GROUPxxx.ACCOUNTx:NAMExxxx.GROUPxxx.ACCOUNTx%

This name has six 8-character fields, four periods, a colon, and two delimiters.

When the volume name is not fully qualified, it refers to the volume name in the logon group and/or account.

- For *volspecifiernum* 4 on MPE/iX, the volume name consists of any string of one to 16 alphanumeric characters, including the underscore and the period. The first character must be a letter.
- On MPE V, there is no volume class for the system volume set. In order to access a subset of the system volume set, devices classes are used.
- On MPE/iX, volume classes exist for both system and nonsystem volume sets. Volume classes take the place of device classes.
- The <code>volspecifiernum</code> 5, for items #6 and #7, provides compatibility between MPE/iX and MPE V. Specifier 5 passes the device class of a group of volumes as they apply to the I/O configuration. The maximum number of characters allowed in the string is 8. On MPE V, specifier 5 must refer to a device class that is configured to a group of volumes.
- ON MPE/iX, when a device class name is specified, a configured and mounted volume class with the same name must exist in the system volume set. Data is returned based on this *volume class* in the *system volume set* if it exists. Otherwise, an error results.

itemnum 16-bit signed integer by value (optional).

This is the cardinal number of the item desired. It specifies which item value is to be returned. See **Item and Itemnum Pairs**.

item **Type varies (optional).** 

On MPE V, the item must be declared as a byte array. The actual type of the *item* is specified by the corresponding *itemnum*. See **Item and Itemnum Pairs**.

# **Special Considerations**

- You do not need special capabilities to use the HPVOLINFO intrinsic.
- Split-stack calls are illegal.
- When an error is returned, the values in the *item* parameters are all undefined. It is not guaranteed that the data returned in an *item* is meaningful if any negative status value is returned.
- On MPE V, real values are accepted from the caller and returned to the caller in 64-bit Hewlett-Packard 3000 format. This is the default format for MPE V.
- On MPE/iX, real values are accepted from the caller and returned to the caller in the

format that is the default mode of the caller.

If the intrinsic is called from compatibility mode, any real values specified to HPVOLINFO must be in 64-bit Hewlett-Packard 3000 format, and any real values returned by HPVOLINFO will be in that format.

If the intrinsic is called from native mode, any real values specified to HPVOLINFO must be in 64-bit IEEE format, and any real values returned by HPVOLINFO will be returned in that format.

- If the system is highly active while this intrinsic is called, some of the *item* values returned may not reflect the expected results. For example, when HPVOLINFO is called to return the disk space used by permanent files, a value is returned. But if immediately after the value is returned, a process on the system purges a file (FCLOSE a file with a disposition of 4), the value does not reflect this difference.
- ON MPE V, a set or class is considered to be logically mounted if all of its members are logically mounted (that is, the LMOUNT or MOUNT command was used).
- On MPE/iX, if the volume specifier is a set or class, then at least the master volume
  must be logically mounted (that is, the volume must be in a master or member state). If
  the volume specifier is a logical device number, or a volume name, both the volume
  specified and the master volume (of the set enclosing the volume specified) must be
  logically mounted.
- If the volume specifier is a logical device number, it must be a member of a set or class that is logically mounted. If the volume specifier is a volume set name, the set must be logically mounted. If the volume specifier is a volume class name, the class must be logically mounted. If the volume specifier is a volume name, that volume must be a member of a set or class that is logically mounted. When the volume specifier is a device class, all of the logical device numbers in the specified device class must be members of logically mounted sets/classes. All the volumes on the system, whether they are logically mounted or not, may be specified by using <code>volspecifiernum()</code> (zero).
- If the volumes for *volspecifiernum* 1, 2, 3, 4, 5 are not logically mounted as specified above, the HPVOLINFO intrinsic returns a VOLUME NOT MOUNTED error.
  - If the caller chooses to continue with the same specifier, the LMOUNT command (MPE V) or the VSOPEN command MPE/iX can be used with the COMMAND or HPCICOMMAND intrinsic to logically mount the appropriate volume sets or classes.
  - If a volume is taken offline while the intrinsic is accessing it, the process hangs until the volume is online again. I/Os cannot complete to the disk when a volume is offline.
- On MPE/iX, mirrored disks maintain identical copies of the same information on two disks. Consequently, the values returned by this intrinsic reflect information from only one of the volumes in a mirror disk pair. When retrieving an LDEV number (item #13) using a volume name that is associated with a mirrored disk pair, only one of the LDEV numbers of the mirrored pair is returned. Which one is returned is random. Be aware that in this situation, the LDEV number returned may be different across system startups. Later use of the LDEV numbers returned for mirrored disks are guaranteed to provide accurate information for the mirrored volume set.
- On MPE/iX, if information is requested for the split *backup* volume set, the information

returned is for the split  $\it user$  volume.

# **Table 8-1. Information Returned**

INFORMATION RETURNED	ITEM#
Disk space used by permanent files, in sectors	32, 33
Disk space used by temporary files, in sectors	(reserved: 34, 35)
Drive type	8
File label overhead, in sectors MPE/iX	26, 27
Free space area, largest contiguous, in sectors	42, 43
Free space distribution array	36, 37
Free space distribution, in sectors per range	38, 39
Free space, total, in sectors	40, 41
Logical device number	13
Member volume names, list	7
Member volumes, number of	6
Overhead, directory space, in sectors	24, 25
Overhead, MPE total, in sectors	16, 17
Overhead, transaction management MPE/iX	28, 29
Overhead, transient space, in sectors MPE/iX	18, 19
Sector size, in bytes	9
Spoolfile disk space usage, in sectors	30, 31
Transient space, configured maximum, MPE/iX, in sectors	20, 21
Virtual memory overhead, in sectors MPE V	22, 23
Volume capacity, in sectors	14, 15
Volume class names, list	5
Volume class names, number of	4
Volume name	11
Volume sets, list	3
Volume sets, number of	2
Volume set name	12
Volume type	10

#### **Item and Itemnum Pairs**

All *item* parameters are passed by reference.

#### 2 Number of volume sets

Function = MPE/iX, MPE V: DSTAT

Returns the number of system and nonsystem volume sets that are configured on the system. It returns a 32-bit signed integer containing the number of volumes sets. Zero (0) is the only valid *volspecifiernum*.

May be used with Item=3.

#### 3 List of volume set names

Function = MPE/iX, MPE V: DSTAT

Returns a list of all system and nonsystem volume set names mounted on the system. The item must be a character array where the list of set names is returned. The first four bytes of the array are interpreted as a 32-bit integer describing the length of the array. The caller must set this value equal to the maximum number of names that fits into the array being passed. On return, the value has been modified to reflect the actual number of names returned. The remaining bytes are mapped to a list of 32-byte names.

May be used with *Item*=2 to determine the maximum number of names that could be returned.

#### 4 Number of volume classes

Function = MPE/iX: VOLUTIL command

Returns the number of volume classes that a volume or volume set is associated with. Returns a 32-bit signed integer containing the number of volume classes. On MPE/iX, this number includes only classes whose members are logically mounted.

A volume can be associated with more than one volume class. So, when the specifier is 1 or 4, the number returned is the number of volume classes that the volume is a member of. When the specifier is 2, the number returned is the number of volume classes that are a subset of the volume set.

May be used with Item=5

#### 5 List of volume class names

Function = MPE/iX:VOLUTIL

Returns a list of volume class names. On MPE/iX, the list includes only the names of classes whose members are all logically mounted.

The item must be a character array where the list of class names is returned. The first four bytes of the array are interpreted as a 32-bit integer describing the length of the array. The caller must set this value equal to the maximum number of names that fits into the array being

passed. The remaining bytes are mapped to a list of 32-byte names. On return, the value has been modified to reflect the actual number of names returned.

A volume can be associated with more than one volume class. So when the specifier is 1 or 4, the list returned is a list of volume classes that the volume is a member of. When the specifier is 2, the list returned is a list of volume classes that are a subset of the volume set.

May be used with *Item*=4 to determine the maximum number of names that could be returned.

### 6 Number of member volumes

Function = MPE V: LISTVS MPE/iX: VOLUTIL

Returns the number of member volumes in the specified volume set/class or device class. This item returns a 32-bit signed integer containing the number of member volumes.

When the specifier is 2 or 3, the number of member volumes that make up the volume set or class is returned, including the master volume in the total count. When the specifier is 5, the number of member volumes configured with the passed device class is returned.

For example, if a volume set consists of a master volume, MASTER, and two member volumes, MEMBER1 and MEMBER2, and if the specifier used is a volume set name, the number returned is 3.

On MPE/iX you can remove some or all of the volumes in a volume set (excluding the master volume). Therefore, this number depends on the number of volumes you have mounted at the time the intrinsic call is made. Mirrored disks maintain identical copies of the same information on two disks. Therefore, the number returned reflects only one of the volumes in a mirrored disk pair. Which volume is chosen is random.

On MPE V, the concept of master and member volumes refers only to private volumes. Therefore, if the system volume set is specified, the count consists of the number of volumes that are designated as system volumes.

May be used with Item=7.

#### List of member volume names

7

Function = MPE/iX: VOLUTIL MPE V: LISTVS

Returns the list of names of the member volumes in the specified volume set/class or device class.

The item must be a character array where the list of member volumes is returned. The first four bytes of the array are interpreted as a 32-bit integer describing the length of the array. The caller must set this value equal to the maximum number of names that fits into the array being passed. On return, the value has been modified to reflect the actual number of names returned. The remaining bytes will be mapped to a list of 32-byte names.

Item 6 may be used to determine the maximum number of names that can be returned.

When the specifier is 2 or 3, the list of member volumes that make up the set or class is returned. When the specifier is 5, the list of member volumes configured with the passed device class is returned.

On MPE/iX, you can remove some or all of the volumes in a volume set (excluding the master volume). Therefore, this list depends on the number of volumes you have mounted at the time the intrinsic call is made.

On MPE/iX, a volume class need not include the master volume. As a result, specifier 3 may return a list that does not include the master volume.

On MPE V, the concept of master and member volumes refers only to private volumes. Therefore, if the system volume set is specified, the count consists of the number of volumes that are designated as system volumes.

# 8 Drive type

Function = MPE/iX, MPE V: DSTAT

Returns the type of the drive specified. The drive type refers to the name of the drive (for example: HP7935, HP7937). The character array that is used must be large enough to contain the longest type string, currently 13 characters.

#### 9 **Drive sector size**

Returns the logical sector size of the specified drive. This item returns a 32-bit signed integer containing the drive's local sector size in bytes.

Currently, this logical size is 256 bytes. In the future, however, disks may have different physical sector sizes. MPE will map them to system-wide logical sector sizes.

### 10 Volume type

This item returns a 32-bit integer specifying the volume type. Valid types are:

1 - System volume 2 - Nonsystem volume

On MPE, there are two types of volume sets: the system volume set and nonsystem volume sets. A volume from the system volume set is considered a system volume; a volume from the nonsystem set is considered a nonsystem volume. A nonsystem set on MPE/iX is equivalent to a private volume set on MPE V.

#### 11 Volume name

Function = MPE V: VINIT with PLABEL

Returns the volume name of the specified LDEV. This item is a character array and must be specified with a length of 32 bytes.

#### 12 Volume set name

Function = MPE/iX, MPE V: DSTAT

Returns the volume set name corresponding to the passed LDEV. An LDEV can be associated with only one volume set. This item is a character array and must be specified with a length of 32 bytes.

# 13 Logical device number

Returns the logical device number of the specified volume. This item returns a 16-bit signed integer containing the logical device number.

On MPE/iX, mirrored disks maintain identical copies of the same information on two disks. Information is returned for only one of the disks. Which is returned is random.

### 14 & 15 Volume capacity

Function = MPE/iX: VOLUTIL command

Returns the volume capacity.

Item 14 returns a 64-bit signed integer containing the volume capacity in sectors. Item 15 returns the capacity as a 64-bit real.

When the specifier is 1 or 4, the volume capacity consists of the capacity of the volume whose LDEV or volume name was specified.

When the specifier is 2 or 3, the capacity of the volumes that make up the volume set or class are totalled. This total value is returned.

#### 16 & 17 Total MPE overhead

Returns the total MPE overhead, which consists of everything on a volume that is not set aside for file space use. This is the volume space used for operating system purposes.

Item 16 returns a 64-bit signed integer containing the total MPE overhead. Item 17 returns the overhead as a 64-bit real.

Files that compose the code for the operating system are not included in this overhead. Some of the space that is considered overhead includes:

MPE V - volume label, virtual memory, directory, defective tracks/sectors table, initial segments, disk coldload information table, volume table, free space map, and channel programs.

MPE/iX - volume label, file label table, directory, volume set information table, free space map, transient space, and transaction management overhead.

A subset of the overhead is returned through *itemnums* 18 through 29:

- 18 & 19 MPE transient space
- 20 & 21 MPE/iX configured transient space
- 22 & 23 MPE V virtual memory
- 24 & 25 Directory
- 26 & 27 MPE/iX file label tables
- 28 & 29 MPE/iX transaction management

When the specifier is 1 or 4, the total MPE overhead consists of the MPE overhead on the volume whose LDEV or volume name was specified. These are subsets of items 16 and 17.

When the specifier is 2 or 3, the MPE overhead on the volumes that make up the set or class is returned.

#### 18 & 19 MPE/iX transient space overhead

Returns the MPE/iX transient space overhead. This item is valid only on MPE/iX.

These are subsets of items 16 and 17.

Item 18 returns a 64-bit signed integer containing the transient space overhead in sectors. Item 19 returns this overhead as a 64-bit real.

Transient space overhead consists of volume space that is used for temporary processes, such as stacks, heaps, and the operating system data structure.

When the specifier is 1 or 4, the transient space consists of the transient space on the volume whose LDEV or volume name was specified.

When the specifier is 2 or 3, the transient space on the volumes that make up the set or class is returned.

#### 20 & 21 Configured maximum MPE/iX transient space

Function = MPE/iX: VOLUTIL command

Returns the configured maximum MPE/iX transient space.

These are subsets of items 16 and 17.

Item 20 returns a 64-bit signed integer containing the maximum transient space overhead in sectors. Item 21 returns this overhead as a 64-bit real.

This is volume overhead that is configured for transient space use. It is not necessarily used. This is space configured for stacks, heaps, and operating system structures.

Refer to Items 18 and 19 above.

When the specifier is 1 or 4, the configured maximum transient space consists of the configured transient space on the volume whose LDEV or volume name was specified.

When the specifier is 2 or 3, the configured transient space on the volumes that make up the volume set or class is returned.

# 22 & 23 MPE V virtual memory overhead

Function = MPE V: SYSDUMP virtual memory device allocation portion (SM capability required to use SYSDUMP).

Returns the MPE virtual memory overhead. This is valid only on MPE V.

These are subsets of items 16 and 17.

Item 22 returns a 64-bit signed integer containing the virtual memory

overhead in sectors. Item 23 returns this overhead as a 64-bit real.

MPE V virtual memory overhead is the volume space that is allocated for saving segments of main memory temporarily. This amount of configured virtual memory space is equivalent to the amount of used virtual memory space. Virtual memory on MPE V is allocated only on system volumes. There is no virtual memory on private volumes.

When the specifier is 1 or 4, the virtual memory overhead consists of the virtual memory on the volume whose LDEV or volume name was specified.

When the specifier is 2, the only valid specifier is MPEXL\_SYSTEM\_VOLUME\_SET.

This is because virtual memory is allocated only on system volumes.

Specifier 3 is invalid. This is because virtual memory is valid only on the MPE V system volume set, and because the concept of volume classes does not hold for MPE V system volumes.

### 24 & 25 **Directory space overhead**

Returns the directory space overhead.

Item 24 returns a 64-bit signed integer containing the directory space overhead in sectors. Item 25 returns this overhead as a 64-bit real.

These are subsets of items 16 and 17.

Directory space is area on system and nonsystem volumes reserved for accounting information. It consists of the directory space used for permanent files.

When the specifier is 1 or 4, the directory space overhead consists of the directory space on the volume whose LDEV or volume name was specified.

When the specifier is 2 or 3, the directory space overhead on the volumes that make up the volume set or class is returned.

On MPE V, the system directory is allocated on LDEV 1, and for private volumes, the directory is allocated on the master volume of the volume set or class. Specifying a volume set or class gives the same results as specifying the master volume of the set or class.

#### 26 & 27 MPE/iX file label overhead

Returns the MPE/iX file label overhead. This item is valid only on MPE/iX.

Item 26 returns a 64-bit signed integer containing the file label overhead in sectors. Item 27 returns this overhead as a 64-bit real.

These are subsets of items 16 and 17.

On MPE/iX, each volume has its own label table, which contains file labels and extent descriptors for files that begin on that volume.

When the specifier is 1 or 4, the file label overhead consists of the overhead on the volume whose LDEV or volume name was specified.

When the specifier is 2 or 3, the file label overhead on the volumes that

make up the set or class is returned.

### 28 & 29 MPE/iX transaction management overhead

Returns the MPE/iX transaction management overhead. This item is valid only on MPE/iX.

Item 28 returns a 64-bit signed integer containing the transaction management overhead in sectors. Item 29 returns this overhead as a 64-bit real.

These are subsets of items 16 and 17.

Transaction management overhead consists of any logging information that is maintained in order to provide file consistence and file recovery.

When the specifier is 1 or 4, the transaction management overhead consists of any logging information kept on the volume whose LDEV or volume name was specified.

When the specifier is 2 or 3, the transaction management overhead on the volumes that make up the set or volume class is returned.

#### 30 & 31 Spoolfile disk space usage

Function = MPE/iX, MPE V: SHOWOUT

Returns the MPE spoolfile disk space usage.

Item 31 returns a 64-bit signed integer containing the spoolfile disk space usage in sectors. Item 32 returns this usage as a 64-bit real.

Spoolfile space consists of the volume space that is used by hidden spoolfiles. Hidden spoolfiles are not part of the permanent file space. This space can be found only on system volumes that are configured with the device class SPOOL. Spool file space is not allocated on nonsystem volumes.

When the specifier is 1 or 4, the spoolfile space consists of the space used on the volume whose LDEV or volume name was specified.

When the specifier is 2, the volume set name must refer to the system volume set name.

Specifier 3 is valid only on MPE/iX.

### 32 & 33 Disk space used by permanent files

Function = MPE/iX, MPE V:REPORT @.@

Returns the disk space used by permanent files.

Item 32 returns a 64-bit signed integer containing the disk space used by files in sectors. Item 33 returns this space as a 64-bit real.

When the specifier is 1 or 4, the disk space used by files consists of the space used by permanent files on the volume whose LDEV or volume name was specified.

When the specifier is 2 or 3, the disk space used by permanent files on the volumes that make up the volume set or class is returned.

## 34 & 35 Reserved for disk space used by temporary files.

# 36 & 37 Free space distribution array

Function = MPE/iX: DISCFREE MPE V: FREE5

Returns the free space distribution array. The caller passes an array that specifies a series of ranges. The intrinsic returns the number of free areas whose size is within each of the specified ranges. The array must consist of 64-bit values.

The item passed must be a variable length array of 64-bit numbers (maximum array length of 16 elements).

For item 36, the values must be in integer format. It returns an array of 64-bit integers containing the free space distribution.

For item 37, the values must be in real format. Real values is rounded off. It returns an array of 64-bit reals.

On MPE V, the largest value that may be specified in either format is 2,147,483,646.

The first value is the number of ranges (minimum 2, maximum 16). The remaining values are the lower bounds for the ranges, in ascending order. On return the first element is the number of free areas whose size is smaller than the smallest bound specified. Each remaining element is the number of free space areas whose size is greater than or equal to the bound, and less than the next larger bound. The following example shows a return in six ranges:

_	Values	Free Area Size F	Ranges	
Inaex	Passed In			
1	6	1 - 9	contiguous	sectors
2	10	10 - 99	contiguous	sectors
3	100	100 - 999	contiguous	sectors
4	1000	1000 - 9999	contiguous	sectors
5	10000	10,000 - 99,999	contiguous	sectors
6	100000	100,000+	contiguous	sectors

For example, if there are four areas of free space that are between the size of 100 and 999, the third value of the free space distribution array would contain 4 on return.

Notice that the number of ranges specified in the first element of the array example is 6, but only 5 lower bounds are specified, because the smallest lower bound is assumed to be 1 (one).

When the specifier is 1 or 4, the free space distribution array consists of the contiguous free space areas on the volume whose LDEV or volume name was specified.

When the specifier is 2 or 3, the free space distribution array returns the total values from the volumes that make up the volume set or class.

#### 38 & 39 Free space distribution sectors per range

Function = MPE/iX: DISCFREE, MPE V: FREE5

Returns the free space distribution sectors per range.

The caller passes an array that specifies a series of ranges. For each range specified in the array, the intrinsic returns the total free space for free areas found in that range.

Refer to Items 36 and 37 for the format of the free space distribution array passed to the intrinsic and for the format of the returned array.

# 40 & 41 Total free space

Function = MPE/iX: DISCFREE, MPE V: FREE5

Returns the total free space on a volume or a group of volumes.

Item 40 returns a 64-bit signed integer containing the total free space in sectors.

Item 41 returns a 64-bit real.

When the specifier is 1 or 4, the total free space consists of the total free space on the volume whose LDEV or volume name was specified.

When the specifier is 2 or 3, the total free space on the volumes that make up the volume set or class is returned.

# 42 & 43 Largest contiguous free space area

Function = MPE/iX: DISCFREE . MPE V: FREE5

Returns the largest contiguous free space area on a volume or a group of volumes.

Item 42 returns a 64-bit signed integer containing the largest contiguous free space area in sectors.

Item 43 returns a 64-bit real.

When the specifier is 1 or 4, the largest contiguous free space consists of the largest contiguous free space on the volume whose LDEV or volume name was specified.

When the specifier is 2 or 3, the largest contiguous free space on the volumes that make up the volume set or class is returned.

For example, for specifiers 2 or 3, if a volume set is composed of LDEVs 2, 3, and 4, and the largest contiguous free space on these volumes are 37785, 56528, and 56171, respectively, the value returned is 56528.

**Table 8-2. Variable Conventions** 

Convention	Meaning
I16	16-bit signed integer
I32	32-bit signed integer

**Table 8-2. Variable Conventions** 

Convention	Meaning
I64	64-bit signed integer
R64	64-bit signed real
CA	Character array
I64A	64-bit signed integer array
R64A	64-bit signed real array

ITEM#	ITEM	ТҮРЕ	APPLICABLE VOLUME SPECIFIERS
2	Number of volume sets	I32	0
3	List of volume set names	CA	0
4	Number of volume classnames	I32	1, 2, 4
5	List of volume class names	CA	1, 2, 4
6	Number of member volumes	I32	2, 3, 5
7	List of member volume names	CA	2, 3, 5
8	Drive type	CA	1, 4
9	Sector size in bytes	I32	1, 4
10	Volume type	I32	1, 4
11	Volume name	CA	1
12	Volume set name	CA	1
13	Logical device number	I16	4
14	Volume capacity in sectors	<b>I64</b>	1, 2, 3, 4
15	Volume capacity in sectors	R64	1, 2, 3, 4
16	Total MPE overhead in sectors	<b>I64</b>	1, 2, 3, 4
17	Total MPE overhead in sectors	R64	1, 2, 3, 4
18	MPE/iX transient space overhead in sectors	<b>I64</b>	1, 2, 3, 4
19	MPE/iX transient space overhead in sectors	R64	1, 2, 3, 4
20	Configured maximum MPE/iX transient space in sectors	I64	1, 2, 3, 4
21	Configured maximum MPE/iX transient space in sectors	R64	1, 2, 3, 4
22	MPE V virtual memory overhead in sectors	<b>I64</b>	1, 2, 4

ITEM#	ITEM	ТҮРЕ	APPLICABLE VOLUME SPECIFIERS
23	MPE V virtual memory overhead in sectors	R64	1, 2, 4
24	Directory space overhead in sectors	<b>I64</b>	1, 2, 3, 4
25	Directory space overhead in sectors	R64	1, 2, 3, 4
26	MPE/iX file label overhead in sectors	<b>I64</b>	1, 2, 3, 4
27	MPE/iX file label overhead in sectors	R64	1, 2, 3, 4
28	MPE/iX transaction management overhead	<b>I64</b>	1, 2, 3, 4
29	MPE/iX transaction management overhead	R64	1, 2, 3, 4
30	Spoolfile disk space usage in sectors	<b>I64</b>	1, 2, 3, 4
31	Spoolfile disk space usage in sectors	R64	1, 2, 3, 4
32	Disk space used by permanent files in sectors	<b>I64</b>	1, 2, 3, 4
33	Disk space used by permanent files in sectors	R64	1, 2, 3, 4
34	(Reserved for) Disk space used by temporary files in sectors	I64	1, 2, 3, 4
35	(Reserved for) Disk space used by temporary files in sectors	R64	1, 2, 3, 4
36	Free space distribution array	<b>I64A</b>	1, 2, 3, 4
37	Free space distribution array	R64A	1, 2, 3, 4
38	Free space distribution sectors per range	<b>I64A</b>	1, 2, 3, 4
39	Free space distribution sectors per range	R64A	1, 2, 3, 4
40	Total free space in sectors	<b>I64</b>	1, 2, 3, 4
41	Total free space in sectors	R64	1, 2, 3, 4
42	Largest contiguous free space area in sectors	<b>I64</b>	1, 2, 3, 4
43	Largest contiguous free space area in sectors	R64	1, 2, 3, 4

## **INITUSLF**

NM and CM callable.

Initializes a buffer corresponding to record 0 of a USL file to the empty state.

NOTE

A USL contains CM object code and is meaningful only in the CM program development process.

## **Syntax**

```
I16
                     I16V
                            I16A
uslferror:=INITUSLF(uslfnum,record);
```

#### **Functional Return**

uslferror

## 16-bit signed integer (assigned functional return)

Returns error information. If no error occurs, no value is returned. If an error occurs (condition code returns CCL (1)), one of the following is returned:

Value	Meaning
0	An unexpected end-of-file was encountered when writing to uslfnum.
1	Unexpected I/O error occurred.
3	Your request attempted to exceed the maximum file size (32,768 records) or was smaller than the minimum file size (4 records).

#### **Parameters**

16-bit signed integer by value (required) uslfnum

The file number of the USL file.

16-bit signed integer array (required) record

> Passes and returns a buffer, corresponding to the first record of the USL file (record 0), to be initialized to the empty state. Set this 128-element array to all zeros. The intrinsic sets certain values in record 0 before

returning to the calling program.

#### **Condition Codes**

**CCE (2)** Request granted. CCG (0) Not returned.

Command Definitions (HPMERGEEND-LOGSTATUS) **INITUSLF** 

CCL (1) Request denied. An error number is returned to uslferror.

## **Related Information**

Manual MPE Segmenter Reference Manual

## **IODONTWAIT**

NM and CM callable.

Initiates completion operations for an I/O request.

## **Syntax**

## **Functional Return**

## fnum 16-bit signed integer (assigned functional return)

The file number for which the completion occurred. If no completion occurred, zero is returned.

#### **Parameters**

## filenum 16-bit signed integer by value (required)

The file number for which there is a pending I/O request. If you specify 0, the IODONTWAIT intrinsic checks for any I/O completion.

#### buffer user-defined structure (optional)

Passes an input buffer. This buffer must be large enough to contain the input record. It should be the same buffer specified in the original I/O request if that was a read request. This allows for a proper recognition of EOF where applicable. The buffer parameter is required if not in priviledged mode, or the buffer parameter can be ommitted if the GETPRIVMODE intrinsic is called first.

#### length 16-bit signed integer by reference (optional)

Returns the length of the received or transmitted record. If the original request specified a byte count, the integer represents bytes; if the request specified half words, the integer represents half words. This parameter is pertinent only if the original I/O request was a read request. The FREAD intrinsic always returns zero as its functional return if you specify nowait I/O. In this case, the actual record length is returned in the <code>length</code> parameter of <code>IODONTWAIT</code>.

#### cstation 16-bit unsigned integer by reference (optional)

Returns the number of the calling station when completed (used for distributed systems).

(ASC) Not used for asynchronous devices.

## **Operation Notes**

The IODONTWAIT intrinsic operates the same as IOWAIT with one exception: if you call IOWAIT and no I/O has completed, then the calling process is suspended until some I/O completes; if you call IODONTWAIT and no I/O has completed, then control is returned to the calling process. (CCE (2) is returned and the result of IODONTWAIT is zero.)

## **Condition Codes**

- CCE (2) Request granted. If the functional return is not zero, then I/O completion occurred with no errors. If the functional return is zero, no I/O has completed.
- CCG (0) An end-of-file was encountered.
- CCL (1) Request denied. Normal I/O completion did not occur; there were no I/O requests pending, a parameter error occurred, or an abnormal I/O completion occurred.

## **Related Information**

Manual Interprocess Communication Programmer's Guide

## **IOWAIT**

NM and CM callable.

Initiates completion operations for an I/O request.

## **Syntax**

## **Functional Return**

## fnum 16-bit signed integer (assigned functional return)

The file number for which the completion occurred. If no completion occurred, zero is returned.

#### **Parameters**

## filenum 16-bit signed integer by value (required)

The file number for which there is a pending I/O request. If you specify 0, the IOWAIT intrinsic waits for the first I/O completion.

#### buffer user-defined structure (optional)

Passes an input buffer. This buffer must be large enough to contain the input record. It should be the same buffer specified in the original I/O request if that was a read request. This allows for proper recognition of EOF where applicable. The buffer parameter is required if not in priviledged mode, or the buffer parameter can be ommitted if the GETPRIVMODE intrinsic is called first.

#### length 16-bit signed integer by reference (optional)

Returns the length of the received or transmitted record. If the original request specified a byte count, the integer represents bytes; if the request specified half words, the integer represents half words. This parameter is pertinent only if the original I/O request was a read request. The FREAD intrinsic always returns zero as its functional return if you specify nowait I/O. In this case, the actual record length is returned in the <code>length</code> parameter of <code>IOWAIT</code>.

#### cstation 16-bit unsigned integer by reference (optional)

Returns the number of the calling station when completed (used for distributed systems).

(ASC) Not used for asynchronous devices.

## **Operation Notes**

The IOWAIT intrinsic initiates completion operations for an I/O request. If you opened a file with the nowait I/O mode aoption of the FOPEN/HPFOPEN intrinsic (aoption bit (4:1) = 1), calls to either the IOWAIT or IODONTWAIT intrinsic must follow all read and write requests. This intrinsic initiates completion operations for the associated I/O request, including data transfer into your buffer area if necessary.

The IOWAIT intrinsic call must precede any subsequent I/O request against the file. Within this restriction, you can delay the IOWAIT intrinsic call as long as desired to allow effective I/O and processing overlap.

## **Condition Codes**

- CCE (2) Request granted. I/O completion occurred with no errors.
- CCG (0) An end-of-file was encountered.
- CCL (1) Request denied. Normal I/O completion did not occur, because there were no I/O requests pending, a parameter error occurred, or an abnormal I/O completion occurred.

## **Related Information**

Manual Interprocess Communication Programmer's Guide

## **JOBINFO**

NM and CM callable.

Returns information about any current job or session under your user name and account. If you have sufficient capabilities, it returns information about jobs or sessions running under other users and accounts.

## **Syntax**

NOTE

You can specify up to five itemnum/item/itemerror triples.

#### **Parameters**

jsind 16-bit signed integer by value (required)

Indicates whether <code>jsnum</code> denotes a session or job:

Value	Meaning
1	jsnum is a session
2	jsnum is a job

jsnum

## 32-bit signed integer by reference (required)

Passes the job/session number for which information is requested. Job/session numbers can be displayed by the SHOWME and SHOWJOB commands. If this value is zero, JOBINFO returns information about your logon job/session (unless the first <code>itemnum</code> has a value of 1; see below). When you pass a 0 for <code>jsnum</code>, <code>JOBINFO</code> returns the actual job/session number in <code>jsnum</code>.

jsstatus

## 16-bit unsigned integer array (required)

Returns indicator of the success or failure of the call in a two-element array. The first element contains the error indicator. The second element should be ignored.

Value	Meaning
0	Successful call. All itemerrors equal zero.
1	Partially successful call. One or more $itemerror(s)$ returned with nonzero values.
2	Unsuccessful call. All $itemerrors$ returned with nonzero values.

3	Unsuccessful call. Syntax error in calling sequence.
4	Unsuccessful call. Unable to retrieve jsnum.
5	Process terminated. The process terminated during the start of retrieval.

#### itemnum

#### 16-bit signed integer by value (optional)

Specifies which item value is to be returned. Refer to Table 4-20 for a complete list of valid item numbers and what they return to the caller.

#### item

#### type varies (optional)

A reference parameter (whose data type corresponds to the data type for the desired information) to which the desired information is returned.

These are standard data types and are defined in Table 2-1. All *itemnum* and *item* parameters are output parameters. The only exception is *itemnum*=1, when all the following conditions are met:

- The caller passes *itemnum=1* in the first item triple.
- The *item* parameter contains a character string of the form [*jsname*,]username.acctname.
- The <code>jsnum</code> parameter is set to 0, and the <code>jsind</code> parameter is set to 1 or 2.

If all these conditions are met, JOBINFO returns information about the specified job/session in all other items and returns that job/session number in <code>jsnum</code>. The size of the first item is determined by the way it is used.

#### itemerror

## 16-bit signed integer by reference (optional)

Returns the success or failure of the retrieval of each item. The returned values are:

Value	Meaning
0	Successful
1	Invalid itemnum
2	Information requested not valid for specified <code>jsnum</code>
3	Insufficient capability
4	Information not available

## Itemnum/ Mnemonic

## **Item Description**

1/CA

[jsname,]user.account.

Can be used as an I/O parameter:

- If used as an input parameter, the array must be 26 bytes long, plus one for a binary 0 (zero) terminator. The input string must be in the form [jsname,]user.account. The wildcard character @ is not allowed.
- If used as an output parameter, the array must be 26 bytes long. The

output is left-justified and padded with blanks.

2/CA8 Session/job name.

An ASCII output parameter. Output is left-justified and padded with

blanks.

3/CA8 User name.

An ASCII output parameter. Output is left-justified and padded with

blanks.

4/CA8 User logon group.

An ASCII output parameter. Output is left-justified and padded with

blanks.

5/CA8 User account.

An ASCII output parameter. Output is left-justified and padded with

blanks.

6/CA8 User home group.

An ASCII output parameter. Output is left-justified and padded with

blanks.

7/I32 The date/time that is displayed by the :SHOWJOB command. This date/time

is updated whenver a job changes state (SCHED, WAIT, EXEC).

The date/time that is displayed by the :SHOWJOB command. This date/time

is updated whenver a job changes state (SCHED, WAIT, EXEC).

8/U16 The date/time that is displayed by the :SHOWJOB command. This date/time

is updated whenever a job changes state (SCHED, WAIT, EXEC).

Returns a 16-bit unsigned integer to be used by the FMTCALENDAR intrinsic.

For a job, this is the date when it enters the WAIT state.

9/CA8 Input LDEV/class name.

An ASCII output parameter. Whatever array the user passes in will be overwritten with the LDEV/class name, using exactly the number of

characters in the LDEV/class name. The remainder of the array is left

intact; no fill character is used.

10/CA8 Output LDEV/class name.

An ASCII output parameter. Whatever array the user passes in will be overwritten with the LDEV/class name, using exactly the number of

characters in the LDEV/class name. The remainder of the array is left

intact; no fill character is used.

11/CA Current job step.

Returns a maximum of 238 ASCII characters and is the image of the command currently executing. The array must be long enough for the

expected command image (the length can be obtained from itemnum=34).

12/I16 Current number of active jobs

## Command Definitions (HPMERGEEND-LOGSTATUS)

## **JOBINFO**

13/I16	Current number of active sessions		
14/I16	Job input priority		
15/I32	Job/session number		
16/I16	Jobfence		
17/I16	Job output prio	ority	
18/I16	Number of copi	ies	
19/I16	Job limit (syste	em)	
20/I16	Session limit (s	system)	
21/I16	Job deferred. R	eturns the values:	
	0	No	
	1	Yes	
22/U16	Main CI PIN fo	or job/session	
23/U16	Original job spo	ooled. Returns the values:	
	0	No	
	1	Yes	
24/U16	RESTART opti	on. Returns the values:	
	0	No	
	1	Yes	
25/U16	Sequenced job. Returns the values:		
	0	No	
	1	Yes	
26/U16	Term code. Ret	urns the values:	
	0	No	
	1	Yes	
27/U16	CPU limit		
28/U16	Session/jo state Returns the values:		
	2	Executing	
	4	Suspending	
	32	Wait	
	48	Initialization	
	56	Scheduled	
27/U32	User's local attributes		
30/I16	\$STDIN spoolfile number.		
	Returns data fo	or current jobs and sessions only. Valid for spoolfile numbers	

less than or equal to 32768. 31/I16 \$STDIN spoolfile status. Returns data for current jobs and sessions only. Returns the values: Open 1 Active 3 Reserved 4 Ready 32/I16\$STDLIST spoolfile number. Returns data for current jobs and sessions only. Valid for spoolfile numbers less than or equal to 32768. 33/I16 \$STDLIST spoolfile status. Returns data for current jobs and sessions only. Returns the values: 0 Active 1 Ready 2 Open 3 Reserved 34/I16 Length of itemnum=11 (current job step) 35/U16 SET STDLIST=DELETE invoked. Returns the values: 0 \$STDLIST is saved 1 SET STDLIST=DELETE is invoked 36/U16 Job information table data segment number 37/N/A Not allowed. Call results in error to calling routine 38/I32 \$STDIN spoolfile number. Returns data for current jobs and sessions only. Valid for all spoolfile numbers regardless of size. 39/132 \$STDLIST spoolfile number. Returns data for current jobs and sessions only. Valid for all spoolfile numbers regardless of size. 40/U16 Session quiet mode. Returns: 0 No Yes 41/I32 The job or session number of the job submitter. 42/CA8 The job or session name of the job submitter. An ASCII output parameter. Output is left justisfied and padded with

Chapter 8 481

blanks.

## Command Definitions (HPMERGEEND-LOGSTATUS) JOBINFO

43/CA8 The user name of the job submitter.

An ASCII output parameter. Output is left justified and padded with

blanks.

44/CA8 The user account of the job submitter.

An ASCII output parameter. Output is left justified and padded with

blanks.

45/CA8 The logical device of the job submitter.

An ASCII output parameter. Output is left justified and padded with

blanks.

46/U16 The date/time that the STREAM command was submitted by the job

submitter. For jobs, this is the date that the job was streamed (and is the same date that appears in the job submitter banner.) For sessions, this is the date that the session was started via either the STARTSESS command, the STARTSESS intrinsic, or by the default automatic logon at boot time.

This item value differs from item 8 only for jobs scheduled for the future.

Returns a 16-bit unsigned integer to be used by the FMTCALENDAR

intrinsic.

47/I32 The date/time that the STREAM command was submitted by the job

submitter. For jobs, this is the date that the job was streamed (and is the same date that appears in the job submitter banner.) For sessions, this is the date that the session was started via either the STARTSESS command, the STARTSESS intrinsic, or by the default automatic logon at boot time.

This item value differs from item 7 only for jobs scheduled for the future.

Returns a 32-bit signed integer to be used by the FMTCLOCK intrinsic.

**NOTE** Unless otherwise indicated, all mnemonics are as defined in Table 2-1.

## **Operation Notes**

System manager (SM) or account manager (AM) capability is required to retrieve information about jobs and sessions not logged under your user and account. AM capability restricts access to account session and job information; SM capability allows access to all session and job information. This intrinsic does not alter the condition code.

## **Related Information**

Intrinsics JOBINFO

Commands SHOWJOB, SHOWME, SHOWOUT, SHOWIN

## **KILL**

NM and CM callable.

Deletes a child process of the calling process and all of its descendants. Process handling (PH) capability is required.

## **Syntax**

```
I16V
KILL(pin);
```

#### **Parameters**

pin 16-bit signed integer by value (required)

Passes the process identification number (PIN) of the child process to be deleted.

## **Operation Notes**

All resources held by the deleted processes are released. Any remaining files opened by the deleted processes are closed and assigned the same disposition they had when opened.

#### **Condition Codes**

CCE (2) Request granted.

CCG (0) Request granted. The specified process is already being terminated.

CCL (1) Request denied. An illegal PIN was specified.

## **Related Information**

Manual Process Management Programmer's Guide

## LOADPROC

NM and CM callable.

Dynamically loads a compatibility mode (CM) segmented library (SL) procedure and any external procedures it has referenced.

## **Syntax**

#### **Functional Return**

idnum

#### 16-bit signed integer (assigned functional return)

Returns an identity number required by the UNLOADPROC intrinsic to unload the CM SL procedure dynamically. If a loader error occurs (condition code returns CCL (1)), the identity number represents a CM loader error number.

## **Parameters**

procname	

#### character array (required)

Passes the name of the procedure to be loaded. The procedure name must be terminated with a blank and be <= 15-characters; excess characters are truncated without a warning message and any procedure matching the truncated name is loaded.

#### library

## 16-bit signed integer by value (required)

Passes a value requesting a library search for the procedure residing in your logon group:

Value	Meaning
1	Search logon account SL, then system SL
2	Search logon group SL, logon account SL, then system SL $$
3	Search program file's account SL, then system SL
4	Search program file's group SL, program file's account SL, and then system SL $$

plabel

## 16-bit signed integer by reference (required)

Returns the procedure's label. This is the external CM plabel.

## **Condition Codes**

CCE (2)	Request granted
CCG (0)	Not returned.

CCL (1) Request denied. The value returned to *idnum* is a CM loader error code.

## **Related Information**

Manual Switch Programming Guide

## LOCKGLORIN

NM and CM callable.

Locks a global resource identification number (RIN). Multiple RIN (MR) capability is required to lock more than one global RIN simultaneously.

## **Syntax**

I16V U16 CA
LOCKGLORIN(rinnum,lockflag,rinpassword);

## **Parameters**

rinnum 16-bit signed integer by value (required)

Passes the RIN of the resource to be locked. This is the RIN furnished in the  ${\tt GETRIN}$  command.

1ockflag 16-bit unsigned integer by reference (required)

Passes and returns conditional or unconditional RIN locking specification through bit (15:1):

Value	Meaning
0	Locking takes place only if the RIN is currently unlocked. If the RIN is not unlocked, control returns to the calling process immediately with the condition code CCG (0).
1	Locking takes place unconditionally. If the RIN is currently locked, the calling process suspends until the RIN becomes unlocked.

All other bits are ignored. See the discussion of condition codes for the values returned in <code>lockflag</code>.

rinpassword character array (required)

Passes the RIN password assigned through the GETRIN command. This array must be a minimum of 10 bytes in length and must be terminated by a nonalphanumeric ASCII character; a blank is recommended.

#### **Condition Codes**

The following condition codes are possible if *lockflag* bit (15:1)=1:

CCE (2) Request granted. If the calling process has already locked the RIN, lockflag bit (15:1) is set to 0. If the RIN is free, lockflag bit (15:1) is set to 1.

CCG (0) Not returned.

CCL (1) Request denied. Invalid RIN was specified. Either rinnum is not a global RIN, or the value is out of bounds for the RIN table.

The following condition codes are possible if <code>lockflag</code> bit (15:1)=0:

- CCE (2) Request granted. If the calling process has already locked the RIN, lockflag bit (15:1) is set to 0. If the RIN is free, lockflag bit (15:1) is set to 1.
- CCG (0) Request denied. The RIN was locked by another job.
- CCL (1) Request denied because of invalid RIN. Either rinnum is not a global RIN, or the value is out of bounds for the RIN table.

## **Operation Notes**

The LOCKGLORIN intrinsic can lock any global RIN assigned to a group of users, one process at a time. When this is done, any other processes that attempt to lock this RIN are suspended.

To use the LOCKGLORIN intrinsic, the RIN number and the RIN password must be known. Multiple RIN (MR) capability is required to lock two or more global RINs simultaneously. If you do not have MR capability and attempt to lock two or more RINs simultaneously, the LOCKGLORIN intrinsic aborts the calling process and prints the following error message:

ONLY ONE RIN CAN BE LOCKED

Lock global RINs using the LOCKGLORIN and FLOCK intrinsics.

#### **Related Information**

Manual Resource Management Programmer's Guide and MPE/iX Commands
Reference Manual Volume

## **LOCKLOCRIN**

NM and CM callable.

Locks a local resource identification number (RIN).

## **Syntax**

I16V U16
LOCKLOCRIN(rinnum,lockflag);

## **Parameters**

rinnum	16-bit signed integer by value (required)			
	A previously allocated local RIN; valid values range from 1 to the value specified in the rincount parameter of the GETLOCRIN intrinsic.			
lockflag	16-bit unsigned integer by reference (required)			
	Passes and returns conditional or unconditional RIN locking specification through bit (15:1).			
	Value	Meaning		

vaiue	meaning
0	Locking takes place only if the RIN is currently unlocked. If the RIN is not unlocked, control returns to the calling process immediately with the condition code CCG (0).
1	Locking takes place unconditionally. If the RIN is currently locked, the calling process suspends until the RIN becomes unlocked.

All other bits are ignored. See the discussion of condition codes for the values returned in <code>lockflag</code>.

## **Operation Notes**

Any local RIN assigned to a job can be locked, one process at a time, by using the  ${\tt LOCKLOCRIN}$  intrinsic. When this is done, other processes within the job that attempt to lock that RIN are suspended until the locked RIN is released.

## **Condition Codes**

The following condition codes are possible if <code>lockflag</code> bit (15:1)=1:

CCE (2)	Request granted. If the calling process has already locked the RIN, $lockflag$ bit (15:1) is set to 1. If the RIN is free, $lockflag$ bit (15:1) is set to 0.
CCG (0)	Not returned.
CCL (1)	Request denied. The RIN is invalid; the rinnum was too large, no local

RIN was allocated, or rinnum specified a number less than or equal to zero.

The following condition codes are possible if <code>lockflag</code> bit (15:1)=0:

- CCE (2) Request granted. If the calling process has already locked the RIN, lockflag bit (15:1) is set to 1. If the RIN is free, lockflag bit (15:1) is set to 0.
- CCG (0) Request denied. The RIN was locked by another process.
- CCL (1) Request denied. The RIN is invalid; the rinnum was too large, no local RIN was allocated, or rinnum specified a number less than or equal to zero.

## **Related Information**

Manual Resource Management Programmer's Guide.

## LOCRINOWNER

NM and CM callable.

Determines process identification number (PIN) of the process that locked a local resource identification number (RIN).

## **Syntax**

## **Functional Return**

pin 16-bit signed integer (assigned functional return)

If the RIN is locked by the parent of the calling process, LOCRINOWNER returns 0. If the RIN is locked by any other process in your process structure, LOCRINOWNER returns the PIN of that process.

#### **Parameters**

rinnum 16-bit signed integer by value (required)

Passes the number of the local RIN for which the PIN of the locking process is to be determined. The range of valid values is from 1 to the value specified in the <code>rincount</code> parameter of the <code>GETLOCRIN</code> intrinsic.

## **Operation Notes**

The LOCRINOWNER intrinsic determines the PIN of the process that has a particular local RIN locked. After a process has acquired local RINs, other processes in the process structure can lock and unlock these RINs.

## **Condition Codes**

CCE (2) Request granted.

CCG (0) Request denied. The local RIN specified by rinnum is not currently locked by any process.

CCL (1) Request denied. The *rinnum* parameter was invalid (that is, *rinnum* was less than or equal to 0, greater than the RIN table size, or greater than the number of local RINs currently allocated to this process structure).

#### **Related Information**

Manual Resource Management Programmer's Guide.

## **LOGINFO**

NM and CM callable.

Provides information about an opened user logging file (whole file set). User logging (LG) or system supervisor (OP) capability is required.

## **Syntax**

```
I32V I16 I16V *
LOGINFO (index,logstatus [,itemnum,item] [...];
```

NOTE

You can specify up to four itemnum/item pairs.

#### **Parameters**

index	32-bit signed integer by value (	reauired)
-------	----------------------------------	-----------

**Item Description** 

Passes your access to the user logging system. This is the value returned in the index parameter of the <code>OPENLOG</code> intrinsic.

logstatus

Mnemonic

1/I32

## 16-bit signed integer by reference (required)

Returns one of the following values, indicating the success/failure of the intrinsic call:

	Value	Meaning	
	0	Successful	
	2	Parameter out of bounds	
	4	Incorrect <i>index</i> parameter  Illegal capability; user logging (LG) or system supervisor (OP) capability required	
	7		
	14	Invalid access	
	17	Either itemnum or item missing	
	18	Invalid itemnum	
itemnum	16-bit signed integer by value (optional)		
	Specifies which item value is to be returned.		
item	array whose type varies (optional)		
	Returns the value of the item specified by the corresponding item		
Itemnum/			

Chapter 8 491

Total number of records written in current file

## Command Definitions (HPMERGEEND-LOGSTATUS)

## **LOGINFO**

2/I32	Current file size		
3/I32	Current file space left		
4/I16	Number of users		
5/I32	Total records written in whole file set		
6/CA	Current log file name		
7/I16	Current log file type		
	0	DISK	
	1	TAPE	
8/CA	Previous log file name		
9/I16	Previous log file type		
	0	DISK	
	1	TAPE	
10/U16	CHANGELOG all	owed (true/false)	
11/U16	AUTO allowed (true/false)		
12/I16	Current file sequence number		
13/I16	Log status:		
	0	INACTIVE	
	1	ACTIVE	
	2	Close pending	
	3	Stop pending	
14/I16	Returns unique	e log number for the logging process	

## **Related Information**

Commands SHOWLOGSTATUS

Manual User Logging Programmer's Guide

## **LOGSTATUS**

NM and CM callable.

Provides information about a currently opened user logging file. User logging (LG) or system supervisor (OP) capability is required.

## **Syntax**

I32 U16A I16
LOGSTATUS(index,loginfo,logstatus);

#### **Parameters**

#### index

Passes your access to the user logging system. This is the value returned in the <code>index</code> parameter of the <code>OPENLOG</code> intrinsic.

#### loginfo

#### 16-bit unsigned integer array (required)

32-bit signed integer by reference (required)

Returns the following information:

- The total records written in current logging file (a 32-bit value in elements 0 and 1 of loginfo).
- The size, in records, of the current logging file (a 32-bit value in elements 2 and 3 of loginfo).
- The space, in records, remaining in the current logging file (a 32-bit value in elements 4 and 5 of loginfo).
- The number of users using the logging file (a 16-bit value in element 6 of loginfo).

#### logstatus

## 16-bit signed integer by reference (required)

Returns one of the following values, indicating the success/failure of the intrinsic call:

Value	Meaning
0	Successful
2	Parameter out of bounds
4	Incorrect index parameter
7	Illegal capability; user logging (LG) or system supervisor (OP) capability required
14	Invalid access

#### **Related Information**

Commands SHOWLOGSTATUS

# Command Definitions (HPMERGEEND-LOGSTATUS) **LOGSTATUS**

Manual User Logging Programmer's Guide

# 9 Command Definitions (MAIL-PUTJCW)

This chapter continues the descriptions of MPE/iX intrinsics, arranged alphabetically.

Throughout this chapter, paragraphs beginning with the following acronyms should be interpreted as follows:

(NM) For use in native mode programming only.

(CM) For use in compatibility mode programming only.

(KSAM) For use with KSAM files only.

(ASC) For use with asynchronous serial communications only.

(SPL) For use with SPL programming language only.

## MAIL

NM and CM callable.

Determines the status of the mailbox used by its parent or child. Process handling (PH) capability is required.

## **Syntax**

#### **Functional Return**

mailstatus 16-bit unsigned integer (assigned functional return)

Returns the status of the mailbox:

Value	Meaning
0	Mailbox empty.
1	Contains previous outgoing mail from this calling process that the destination process has not yet collected.
2	Contains incoming mail awaiting collection by this calling process. The length of the mail is returned in <code>length</code> .
3	An error occurred, an invalid $pin$ was specified, or a bounds check failed.
4	Temporarily inaccessible, other intrinsics are using it in the preparation or analysis of mail.

## **Parameters**

pin	16-bit signed integer by value (required)		
	Passes the mailbox to be tested. If <i>pin</i> specifies the mailbox of a child process, it must be the process identification number (PIN) of that child. Zero specifies the mailbox of a parent process.		
length	16 bit signed integer by reference (required)		
	Returns the length, in half words, of any incoming mail in the mailbox.		

## **Operation Notes**

If the mailbox contains mail that is awaiting collection by this process, the length of this message (in half words) is returned to the calling process in the <code>length</code> parameter. This enables the calling process to initialize its stack in preparation for receipt of the message.

## **Condition Codes**

CCE (2) Request granted. The mailbox mailstatus was tested.
 CCG (0) Request denied. An illegal pin parameter was specified. The value of 3 is returned to the calling process through mailstatus.
 CCL (1) Request denied. The length parameter defines stack address that does not have write access.

## **Related Information**

Manual Interprocess Communication Programmer's Guide

Chapter 9 497

## **MERGEEND**

NM and CM callable.

Restores the data stack to its original state and ends the merging operation.

## **Syntax**

MERGEEND;

## **Condition Codes**

CCE (2) Request granted. No error occurred during the MERGE program.

CCG (0) Not returned.

CCL (1) Request denied. An error occurred during the MERGE program.

## **Operation Notes**

Call this intrinsic only if the MERGEINIT intrinsic was called.

## **Related Information**

Intrinsics HPSORT, HPMERGE

Manual SORT-MERGE/XL Programmer's Guide

## **MERGEERRORMESS**

NM and CM callable.

Retrieves a message if a fatal error occurs during the MERGE/XL operation and converts MERGEINIT error code values into ASCII strings.

## **Syntax**

I16V CA I16

MERGEERRORMESS(errorcode, message, length);

## **Parameters**

errorcode 16-bit signed integer by value

Returns the error number from the MERGEINIT errorparm parameter.

message character array

Returns the text of the error message. This parameter must be at least 80

characters long.

length 16-bit signed integer

Returns the length of the message parameter.

## **Related Information**

Intrinsics HPSORT, HPMERGE

Manual SORT-MERGE/XL Programmer's Guide

Chapter 9 499

## **MERGEINIT**

NM and CM callable.

Initializes the MERGE/XL subsystem and the merging of two or more sorted files.

## **Syntax**

```
I16A PROC I16A

MERGEINIT(inputfiles, preprocessor, outputfiles,
PROC I16V I16V I16A

postprocessor, keysonly, numkeys, keys,
I16A PROC PROC I16A I16
altseq, keycompare, errorproc, statistics, failure,
I16 I16 I16A
errorparm, spaceallocation, charseq);
```

#### **Parameters**

## inputfiles 16-bit signed integer array (optional)

Passes the file identification numbers of the input files to be merged. The last element of this array should be set to zero. If the files are opened with either the NOBUF or MR (multirecord) access option (aoption), the MERGE program performs the buffering and blocking/deblocking. \$NULL is not a valid input file.

preprocessor procedure (optional)

Do not specify, maintain parameter position.

outputfiles 16-bit signed integer array (optional)

Passes the file identification number of the output file. The second array element must be a zero, indicating the end of the array. If the files are opened with either the NOBUF or MR (multi-record) access option (aoption), the MERGE program performs the buffering and blocking/deblocking.

postprocessor procedure (optional)

Do not specify, maintain parameter position.

length 16-bit signed integer

Denotes the number of characters in the record.

*keysonly* **16-bit signed integer by value (optional)** 

Passes a flag that determines if only keys are sent as output. If true, the key fields are concatenated together with the major key on the left and the remaining keys following. If false, the entire record is sent as output.

Default: false.

numkeys 16-bit signed integer (optional)

Passes the number of keys used during the comparison of records. This parameter can be either equal to or greater than one. If you specify the numkeys parameter, you must also specify the keys parameter. Together, numkeys and keys describe the way records are merged.

## keys 16-bit signed integer array (optional)

Passes information about the keys used during comparison of records. If you specify the *keys* parameter, you must specify the *numkeys* parameter. Together, *keys* and *numkeys* describe the way records are merged.

The first element gives the position of the first character of the key within the record. The second element gives the number of characters in the key. Bits (0:8) of the third element give the ordering sequence of the records (0 for ascending, 1 for descending). Bits (8:8) of the third element indicate the type of data according to the following convention:

Value	Meaning
0	8-Bit unsigned integer
1	Twos complement (including 16-bit and 32-bit signed integer)
2	Floating-point (including real and long)
3	Packed decimal
4	Display trailing sign
5	Packed decimal with even number of digits
6	Display leading sign
7	Display leading sign separate
8	Display trailing sign separate
9	Character (using the collating sequence of charseq)
11	Short floating-point decimal
12	Floating-point decimal

# NOTE The integrity of the *keys* array must be maintained throughout the MERGE operation. Do not change it until after you have called the MERGEEND intrinsic.

#### altseq 16-bit signed integer array (optional)

Passes an alternate collating sequence. Bits (0:8) of the first element are specified according to the following table, where the sequence comprises the columns and the data comprises the rows:

	ASCII	EBCDIC	ALTSEQ
ASCII	chr(255)	chr(2)	chr(0)
EBCDIC	char(1)	chr(255)	undefined

Chapter 9 501

Bits (8:8) of the first element specify one fewer than the total number of characters in the collating sequence (in this instance, chr(255) or %377).

The remaining array elements comprise the actual collating sequence responsible for the particular MERGE operation.

keycompare procedure (reserved)

Do not specify this parameter, but maintain parameter position.

errorproc procedure (reserved)

Do not specify this parameter, but maintain parameter position.

statistics 16-bit signed integer array (optional)

Returns information on the MERGE operation, as follows:

Value	Meaning
1	Number of input files
2,3	Number of merged records (32-bit integer)
4	Space available for merging
5,6	Number of comparisons (32-bit integer)
7,8	CPU time in milliseconds (32-bit integer)
9,10	Elapsed time in milliseconds (32-bit integer)

failure 16-bit signed integer (optional)

Returns a true value (-1) if a fatal error occurs; otherwise failure returns a false value (0). Refer also to the discussion of condition codes.

errorparm 16-bit signed integer (optional)

Returns the error number if an error occurs. Use the MERGEERRORMESS intrinsic to obtain the error message text.

spaceallocation 16-bit signed integer (reserved)

Do not specify this parameter, but maintain parameter position.

charseg **16-bit signed integer array (optional)** 

Passes language information in a two-element array. Set the first element to 1. Set the second element to the language ID number of the native language whose collating sequence is to be used to sort keys of type 9 (character).

## **Condition Codes**

Request granted. No error occurred during the MERGE program. The value of the failure parameter of the MERGEINIT intrinsic is set to false.

CCG (0) Not returned.

CCL (1) Request denied. An error occurred during the MERGE program. The value of the failure parameter of the MERGEINIT intrinsic is set to true.

## **Related Information**

Intrinsics HPSORT, HPMERGE

Manual SORT-MERGE/XL Programmer's Guide

Chapter 9 503

## **MERGEOUTPUT**

NM and CM callable.

Provides an alternative method of specifying how records are output from the MERGE program.

## **Syntax**

CA I16 MERGEOUTPUT(record,length);

## **Parameters**

record 16-bit character array

Returns the next output record.

length 16-bit signed integer

Returns the length of the record parameter value.

## **Operation Notes**

MERGEOUTPUT requests records from MERGEINIT, one at a time, if the <code>outputfiles</code> parameter in the call to the <code>MERGEINIT</code> intrinsic was not specified. Call <code>MERGEOUTPUT</code> from the program after a call to <code>MERGEINIT</code>, but before a call to <code>MERGEEND</code>.

## **Related Information**

Intrinsics HPSORT, HPMERGE

Manual SORT-MERGE/XL Programmer's Guide

# **MERGESTAT**

NM and CM callable.

Prints the MERGE program statistics on \$STDLIST.

# **Syntax**

I16A
MERGESTAT(statistics);

#### **Parameters**

statistics 16-bit signed integer array

Returns MERGE program statistics, such as the number of input files, the number of records, the space available, the number of compares, the CPU time in minutes, and the elapsed time in minutes.

## **Operation Notes**

Call MERGESTAT after you have called the MERGEEND intrinsic.

### **Related Information**

Intrinsics HPSORT, HPMERGE

Manual SORT-MERGE/XL Programmer's Guide.

# **MERGETITLE**

NM and CM callable.

Prints the version number and title of the merge segment on \$STDLIST and prints the date and time produced by the DATELINE intrinsic.

# **Syntax**

MERGETITLE;

# **Operation Notes**

 ${\tt MERGETITLE} \ can \ be \ called \ from \ a \ program \ any \ time \ after \ the \ system \ intrinsics \ have \ been \ declared.$ 

## **Related Information**

Intrinsics HPSORT, HPMERGE

Manual SORT-MERGE/XL Programmer's Guide

### **MYCOMMAND**

NM and CM callable (difference noted below).

Parses (delineates and defines) parameters for a user-defined command image.

### **Syntax**

#### **Functional Return**

entrynum

#### 16-bit signed integer (assigned functional return)

Returns the command entry number. If the dictionary parameter is not specified, 0 is returned.

#### **Parameters**

cmdimage

#### character array (required)

A *cmdimage* must begin with an alphabetic character. The first non-alphanumeric character (or space) encountered terminates the command name. Whatever follows is interpreted as an element of the parameter list.

Passes one of two things:

- Command name (if the <code>dictionary</code> parameter is specified), then parameters and a carriage-return character (%15). The command name is delimited by the first nonalphanumeric character and cannot be preceded by any leading blanks. One or more blanks is expected after the command name, preceding the parameter list. The parameters are formatted and referenced in the <code>params</code> array and <code>cmdimage</code> is converted to uppercase, and the character array specified by <code>dictionary</code> is searched for a name matching the command.
- Command parameters (if the dictionary parameter is not specified), then a carriage-return character (%15). These parameters are formatted. Leading and trailing blanks are ignored. Lowercase is upshifted.

delimiters

#### character array (optional)

Passes a string of up to 32 legal delimiters, each of which is an ASCII special character. The last character must be a carriage return. Each

delimiter is identified later by its position in this string.

Default: The delimiter array ",=; (carriage return)".

maxparms 16-bit signed integer by value (required)

Passes the maximum number of parameters expected in cmdimage.

Accepts values from 0 to 8192.

numparms 16-bit signed integer by reference (required)

Returns the number of parameters found in cmdimage.

params 32-bit signed integer array (required)

Returns an array of maxparms entries. Numparms entries are returned that delineate the parameters. Each entry consists of two 32-bit words. When the intrinsic is executed, the first numparms entries are returned to your process in this array, with the first entry corresponding to the first parameter, the second entry corresponding to the second parameter, and so forth. The parameter fields of cmdimage are delimited by the delimiters specified in delimiters. The pointer in the first word of each entry points to the parameter in cmdimage. The string in cmdimage is upshifted. The second word of params contains the delimiter number and parameter information. Each word in the array named by params contains the following information:

- Word 1: The pointer to the first character of the parameter. If the parameter is empty or all blanks, the pointer indicates the location of the delimiter.
- Word 2: Bits that describe the parameter:

#### Bits Value/Meaning

27:5 The zero-relative position of the delimiter in delimiters. For example, if you use the default delimiters array and the current parameter is delimited by a semicolon, this field contains 2.

26:1 Special characters indicator bit (set by MYCOMMAND):

The parameter contains no special characters.

1 The parameter contains special characters other than those listed in *delimiters*.

25:1 Numeric character indicator:

0 The parameter does not contain numeric characters.

1 The parameter contains numeric characters.

24:1 Alphabetic characters indicator:

The parameter does not contain alphabetic characters.

1 The parameter contains alphabetic characters.

16:8 The length of the parameter in bytes. This value is zero if you omit the parameter.

0:16 Always zero.

dictionary character array (optional)

Passes the character array that is to be searched for the command name in <code>cmdimage</code>. The format must be identical to that of the <code>dictionary</code> parameter in the <code>SEARCH</code> intrinsic. The command, delimited by a blank, is extracted from <code>cmdimage</code>, and the <code>SEARCH</code> intrinsic is called with the command name used as the <code>buffer</code> parameter of <code>SEARCH</code>. If the command name is found in <code>dictionary</code>, the functional return is its entry number. If the command is not found, or if the <code>dictionary</code> parameter is not specified, the functional return is zero. If <code>dictionary</code> is specified, but the command name is not found in <code>dictionary</code>, the parameters specified in <code>cmdimage</code> are not formatted.

If this parameter is omitted, the functional return is 0.

definition (NM) 32-bit address (optional)

(CM) 16-bit address (optional)

Returns a pointer to the byte following the command in dictionary. This should be the definition, but may be invalid if definition is not used for a command. Check the return status before the pointer is used.

### **Operation Notes**

The MYCOMMAND intrinsic analyzes the command string, identifying the location and characteristics of each parameter. If the dictionary is specified, the first parameter is considered a command name. The array specified in <code>dictionary</code> is searched for the command name. This dictionary is specially formatted as a SEARCH intrinsic array. (Refer to the SEARCH intrinsic for the format of the array.) The entry number for the match is returned in <code>entrynum</code>. If a definition exists for the matching entry, its address is returned in <code>definition</code>.

All remaining entries in the command string are analyzed as parameters. (If dictionary is not entered, all input is considered parameter data.) A parameter consists of all characters from the current pointer position to the next delimiter. A pointer to first character is determined. Valid delimiters are defined in delimiters or by the default delimiter ",=;(carriage return)". The delimiter type is identified by its position in the defined delimiter list, for example, a comma is identified as 1, and a semicolon as 3. The contents of the parameter are identified as special characters, numeric, or alphanumeric characters.

Results of the analysis are returned in the array params. Two words of information are specified for each parameter. The location pointer is entered in word 1, and the delimiter and character information are entered in word 2 for each parameter. A maximum of maxparms parameters are analyzed. The actual number of parameters found are returned to numparms. The params array can then be referred to in subsequent commands to access the parameter data.

If the number of characters in <code>cmdimage</code> exceeds 255 characters and no delimiter is present, the calling process is aborted and the following error message is printed:

PARSED PARAM OF COMIMAGE > 255 CHARACTERS

#### **Condition Codes**

- CCE (2) Request granted. The parameters were formatted, without exception. If dictionary was specified, the functional return is the command entry number.
- CCG (0) Request granted. More parameters were found in <code>cmdimage</code> than were allowed by <code>maxparms</code>. Only the first <code>maxparms</code> of these parameters were formatted in <code>params</code> and returned.
- CCL (1) Request denied. The dictionary parameter was specified, but the command name was not located in the array dictionary. The parameters in cmdimage were not formatted.

### **Related Information**

Intrinsics SEARCH

#### **NLAPPEND**

NM and CM callable.

Appends a language ID number to a file name that allows an application to designate which language-dependent file to use.

### **Syntax**

```
CA I16V U16A NLAPPEND(formaldesig,langnum,error);
```

#### **Parameters**

formaldesig character array (required)

Passes and returns a formal file designator. When passed, the file name must end with three blanks. When returned, the language ID has been appended to the name.

langnum

16-bit signed integer by value (required)

Contains the language ID number, specifying the catalog to be opened.

error

### 16-bit unsigned integer array (required)

Returns two elements: the first element is the error number; the second element is reserved and always returns 0. The possible error number values are:

Value	Meaning	
0	Successful	
1	*NLS not installed	
2	*Specified language not configured	
3	Invalid file name	
4	File name not terminated by three blanks	
5	*NLS internal error	
6	*NLS internal error	
*Do not apply to calls with a langnum equal to 0 (NATIVE3000/XL).		

#### **Related Information**

Intrinsics	CATCLOSE,	CATOPEN,	CATREAD
Manual	Native Lang	guage Progra	ammer's Guide

### **NLCOLLATE**

NM and CM callable.

Collates two character strings according to the specified language collating sequence and determines a lexical ordering.

### **Syntax**

#### **Parameters**

buffer1 character array (required)

Passes the first character string to be collated.

buffer2 character array (required)

Passes the second character string to be collated.

bufferlength 16-bit signed integer by value (required)

Passes the length (in bytes) of buffer1 and buffer2.

result 16-bit signed integer by reference (required)

Returns the result of the collated character strings (buffer1 and buffer2):

Value Meaning

0 buffer1 collates equal to buffer2

-1 buffer1 collates before buffer2

1 buffer1 collates after buffer2

The result is 0 if a nonzero error is returned.

langnum 16-bit signed integer by value (required)

Contains the language ID number, specifying the collating sequence to be used.

error 16-bit unsigned integer array (required)

Returns two elements: the first element is the error number; the second element is reserved and always returns 0. The possible error number values are:

Value Meaning
0 Successful

*NLS not installed
*Specified language not configured
Invalid collating table entry
Invalid bufferlength parameter
*NLS internal error
*NLS internal error

<sup>\*</sup>Do not apply to calls with a langnum equal to 0 (NATIVE3000/XL).

### collseq 16-bit unsigned integer array (optional)

Passes the native language collating sequence table as returned by <code>itemnum=11</code> of the <code>NLINFO</code> intrinsic. If this parameter is present, <code>langnum</code> is ignored, and this routine is more efficient. Refer to <code>itemnums 11</code> and 27 of the <code>NLINFO</code> intrinsic.

### **Related Information**

Intrinsics NLFINDSTR, NLJUDGE, NLKEYCOMPARE, NLREPCHAR, NLSCANMOVE,

NLSWITCHBUF, NLTRANSLATE

Manual Native Language Programmer's Guide

# **NLCOLLATE2**

NM callable.

Collates two character strings according to the specified language collating sequence and determines a lexical ordering. Designed to be used with a COBOL program.

# **Syntax**

#### **Parameters**

result 32-bit signed integer by reference (required)
--

Returns the result of the collated character strings (buffer1 and buffer2):

	Value	Meaning
	0	buffer1 collates equal to buffer2
	-1	buffer1 collates before buffer2
	1	buffer1 collates after buffer2
	The result is 0	if a nonzero error is returned.
buffer1	character array (required)	
	Passes the first	character string to be collated.
len1	32-bit signed	integer by value (required)
	The length, in l	bytes, of the first character string.
buffer2	character array (required)	
	Passes the seco	and character string to be collated.
len2	32-bit signed	integer by value (required)
	The length, in	bytes, of the second character string.
langnum	16-bit signed	integer by value (required)
	Contains the laused.	inguage ID number, specifying the collating sequence to be
error	16-bit unsign	ed integer array (required)
		ements: the first element is the error number; the second rved and always returns 0. The possible error number

514 Chapter 9

values are:

Value	Meaning
0	Successful
1	*NLS not installed
2	*Specified language not configured
3	Invalid collating table entry
4	Invalid bufferlength parameter
5	*NLS internal error
6	*NLS internal error
* Do not ap	oply to calls with a langnum equal to 0 (NATIVE3000/XL).

#### collseq

### 16-bit unsigned integer array (optional)

Passes the native language collating sequence table as returned by <code>itemnum=11</code> of the <code>NLINFO</code> intrinsic. If this parameter is present, <code>langnum</code> is ignored, and this routine is more efficient. Refer to <code>itemnums 11</code> and 27 of the <code>NLINFO</code> intrinsic.

# **Related Information**

Intrinsics NLFINDSTR, NLJUDGE, NLKEYCOMPARE, NLREPCHAR, NLSCANMOVE,

NLSWITCHBUF, NLTRANSLATE

Manual Native Language Programmer's Guide

## **NLCONVCLOCK**

NM and CM callable.

Converts the time format from a character string to numeric value; checks the input string using the formatting template returned by <code>itemnum=3</code> of the <code>NLINFO</code> intrinsic, then converts the time to the general time format returned by the <code>CLOCK</code> intrinsic.

### **Syntax**

#### **Functional Return**

time 32-bit signed integer (assigned functional return)

Returns the time in the following format:

Bits Value/Meaning 8:8 Minute of hour 0:8 Hour of day

#### **Parameters**

buffer character array (required)

Passes the formatted time to be converted.

bufferlength 16-bit signed integer by value (required)

Passes the length of buffer (in bytes).

langnum 16-bit signed integer by value (required)

Contains the language ID number, specifying the custom time format for

buffer.

error 16-bit unsigned integer array (required)

Returns two elements: the first element is the error number; the second element is reserved and always returns 0. The possible error number values are:

Value	Meaning
0	Successful
1	*NLS not installed
2	${}^*\mathrm{Specified}$ language not configured

3	Invalid time string	
4	Invalid length	
5	*NLS internal error	
6	*NLS internal error	
* Do not apply to calls with a langnum equal to 0 (NATIVE3000/XL).		

# **Related Information**

Intrinsics NLCONVCUSTDATE, NLFMTCALENDAR, NLFMTCLOCK, NLFMTCUSTDATE,

NLFMTDATE, NLFMTLONGCAL

Manual Native Language Programmer's Guide

### **NLCONVCUSTDATE**

NM and CM callable.

Converts the custom date format from a character string to a numeric value; checks the input string by using the formatting template returned by item 2 of the NLINFO intrinsic, then converts the date to the general date format as returned by the CALENDAR intrinsic.

## **Syntax**

#### **Functional Return**

date 16-bit unsigned integer (assigned functional return)

Returns the date in the following format:

Bits	Value/Meaning
7:9	Day of year
0:7	Years since 1900

#### **Parameters**

buffer character array(required)

Passes the formatted date to be converted into custom date format. Leading and trailing blanks are ignored.

bufferlength 16-bit signed integer by value (required)

Contains the length of buffer (in bytes).

langnum 16-bit signed integer by value (required)

Contains the language ID number, specifying the custom date format for  $% \left( 1\right) =\left( 1\right) \left( 1\right)$ 

buffer.

error 16-bit unsigned integer array (required)

Returns two elements: the first element is the error number; the second element is reserved and always returns 0. The possible error number values are:

Value	Meaning
0	Successful
1	*NLS not installed
2	*Specified language not configured

3	Invalid date string
4	Invalid string length
5	*NLS internal error
6	*NLS internal error
7	Separator character in <i>buffer</i> does not match custom date template
8	Length of date string > 13 characters (excluding leading and trailing blanks)
	. 11 1. 0 (NIATTI ITO 000 /NIX )

<sup>\*</sup>Do not apply to calls with a langnum equal to 0 (NATIVE3000/XL).

#### NOTE

When a byte array is passed the code receives the starting position and the length. There is no way for the code to determine if the length you specify is correct. Therefore, an error of 4 (invalid string length) is returned only if the specified buffer length is 0 or a negative number. If the passed array length is greater than zero, but is still incorrect, unpredictable results can occur.

### **Related Information**

Intrinsics NLCONVCLOCK, NLFMTCALENDAR, NLFMTCLOCK, NLFMTCUSTDATE,

NLFMTDATE, NLFMTLONGCAL

Manual Native Language Programmer's Guide

# **NLCONVNUM**

NM and CM callable.

Converts native language numbers with native decimal and thousands separators to an ASCII number with NATIVE-3000 decimal and thousands separators. Optionally, the decimal and thousands separators can be removed.

# **Syntax**

### **Parameters**

	-		
langnum	16-bit sign	ed integer by value (required)	
		te language ID number, specifying which numeric formatting be used in the conversion.	
instring	character	array (required)	
		ne native language formatted number to be converted. Leading spaces are ignored.	
inlength	16-bit sign	ed integer by value (required)	
	Passes the	length, in bytes, of instring.	
outstring	character	array (required)	
	Contains the converted output, left justified in the buffer. Outstring can reference the same address as <code>instring</code> .		
outlength	16-bit sign	ed integer by value (required)	
		length, in bytes, of outstring. If the call is successful, contains the actual length of the converted number.	
error	16-bit unsi	gned integer by value (required)	
	Returns two elements: the first element is the error number; the second element is reserved and always returns 0. The possible error number values are:		
	Value	Meaning	
	0	Successful	
	1	*NLS not installed	
	2	*Specified language not configured	

	3	Invalid length specified (inlength or outlength)
	4	Invalid number specified (instring)
	5	*NLS internal error
	6	*NLS internal error
	7	Truncation occurred (outstring partially formatted)
	8	Invalid numspec parameter
	9	Invalid fmtmask parameter
	*Do not apply	to calls with langnum equal to 0 (NATIVE3000/XL).
numspec	16-bit unsign	ed integer by value (optional)
	this parameter	array from NLNUMSPEC, containing format information. If is present, <code>langnum</code> is ignored and performance is r to NLNUMSPEC).
fmtmask	16-bit unsign	ed integer by value (optional)
	Specifies how t substitution or	o format the number. The default value is 0 and indicates aly.
Bits	Value/Meanir	ng
15:1	0	Convert thousands separators
	1	Strip thousands separators
14:1	0	Convert decimal separators
	1	Strip decimal separators
13:1	0	Any character can be in $instring$ (no validation as a number is performed)
	1	Number contained in $instring$ (no validation as a number is performed)
0:13	Reserved for th	ne operating system
decimals	16-bit unsign	ed integer by value (optional)
	If fmtmask bit places in the ir	13 is set to 1, decimals returns the number of decimal aput number.

# **Operation Notes**

Split-stack calls are not permitted.

This intrinsic either:

- Converts a native language formatted number to an ASCII number with the NATIVE-3000 decimal separator (.) and thousands separator (,) for use in further conversion to INTEGER, REAL, and so on.
- Converts the decimal and thousands separators, or strips them (see *fmtmask*), to the NATIVE-3000 equivalent.

Command Definitions (MAIL-PUTJCW) **NLCONVNUM** 

For languages using an alternate set of digits (ARABIC and HINDI digits only), this intrinsic converts the digits to ASCII for recognition and use as numeric characters.

# **Related Information**

Intrinsics NLFMTNUM, NLNUMSPEC, NLSUBSTR

Manual Native Language Programmer's Guide

# **NLFINDSTR**

NM and CM callable.

Searches <code>string1</code> for <code>string2</code>, and returns an integer value indicating the offset in <code>string1</code> where <code>string2</code> was found.

# **Syntax**

# **Functional Return**

offset 16-bit signed integer (assigned functional return)

Returns a -1 if string2 is not found in string1.

#### **Parameters**

16-bit signed	integer by value (required)
Contains the la	anguage ID number.
character arı	ray (required)
Contains the state 2 byte Asian ch	tring of characters to be searched. It can contain 1 byte and naracters.
16-bit signed	integer by value (required)
Passes the leng	gth, in bytes, of string1.
character arr	ay (required)
Contains the cl	haracter string to be searched for.
16-bit signed	integer by value (required)
Passes the leng	gth, in bytes, of string2.
16-bit unsign	ed integer array (required)
	ements: the first element is the error number; the second erved and always returns 0. The possible error number
Value	Meaning
0	Successful
1	*NLS not installed
2	*Specified language not configured
	Contains the lack character are Contains the standard character are Contains the

3	Invalid length1 parameter
4	Invalid 1ength2 parameter
5	*NLS internal error
6	*NLS internal error

<sup>\*</sup> Do not apply to calls with langnum equal to 0 (NATIVE3000/XL).

#### charset

### 16-bit unsigned integer array (optional)

Contains the character set definition for the language to be used, as returned by itemnum=12 of the NLINFO intrinsic. When specifying a character set, be sure that the language ID used matches the character set.

# **Operation Notes**

Split-stack calls are not permitted.

#### **Related Information**

Intrinsics NLCOLLATE, NLJUDGE, NLKEYCOMPARE, NLREPCHAR, NLSCANMOVE,

NLSWITCHBUF, NLTRANSLATE

Manual Native Language Programmer's Guide

### **NLFMTCALENDAR**

NM and CM callable.

Formats the date according to language-dependent templates. The formatting is done according to the template returned by *itemnum*= 1 of the NLINFO intrinsic.

## **Syntax**

U16V CA I16V U16A
NLFMTCALENDAR(date,buffer,langnum,error);

#### **Parameters**

### date 16-bit unsigned integer by value (required)

Contains the date format returned by the CALENDAR intrinsic:

Bits	Value/Meaning
7:9	Day of year
0:7	Years since 1900

### buffer character array (required)

Returns the formatted date. This string is 18 characters long and is padded with blanks (if necessary). Using a buffer of a different size may produce unexpected results.

### langnum 16-bit signed integer by value (required)

Contains the language ID number, specifying the calendar template to be used. A <code>langnum</code> of 0 returns the date formatted as if <code>FMTCALENDAR</code> were used (for example, <code>FRI</code>, <code>OCT 1</code>, <code>1982</code>).

### error 16-bit unsigned integer array (required)

Returns two elements: the first element is the error number; the second element is reserved and always returns 0. The possible error number values are:

Value	Meaning
0	Successful
1	*NLS not installed
2	*Specified language not configured
3	Invalid date value
5	*NLS internal error
6	*NLS internal error
* Do not apply	to calls with a langnum equal to 0 (NATIVE3000/XL).

# **Related Information**

Intrinsics NLCONVCLOCK, NLCONVCUSTDATE, NLFMTCLOCK, NLFMTCUSTDATE,

NLFMTDATE, NLFMTLONGCAL

Manual Native Language Programmer's Guide

# **NLFMTCLOCK**

NM and CM callable.

Formats the time of day, in the specified language, obtained with the CLOCK intrinsic.

# **Syntax**

buffer

langnum

error

```
I32V CA I16V U16A
NLFMTCLOCK(time,buffer,langnum,error);
```

### **Parameters**

time 32-bit signed integer by value (required)	time	32-bit :	signed	integer i	by val	lue (	requi	red)	)
--	------	----------	--------	-----------	--------	-------	-------	------	---

Contains the time format returned by the  ${\tt CLOCK}$  intrinsic:

Bits	Value/Meaning
24:8	Tenths of seconds
16:8	Seconds
8:8	Minute of hour
0:8	Hour of day
character ar	ray (required)
	ormatted time of day in an 8-character array. Using a buffer size may produce unexpected results.
16-bit signed	l integer by value (required)
	anguage ID number, specifying which format to use. A returns the time formatted as if you used FMTCLOCK.

16-bit unsigned integer array (required)

Returns two elements: the first element is the error number; the second element is reserved and always returns 0. The possible error number values are:

Value	Meaning
0	Successful
1	*NLS not installed
2	*Specified language not configured
3	Invalid time format
4	*NLS internal error
5	*NLS internal error
6	*NLS internal error

\*Do not apply to calls with a langnum equal to 0 (NATIVE3000/XL).

# **Related Information**

Intrinsics NLCONVCLOCK, NLCONVCUSTDATE, NLFMTCALENDAR,

NLFMTCUSTDATE,

NLFMTDATE, NLFMTLONGCAL

Manual Native Language Programmer's Guide

### **NLFMTCUSTDATE**

NM and CM callable.

Formats the general date format returned by the CALENDAR intrinsic into the custom date format for a native language. A custom date is an abbreviated format such as 10/1/82 or 82.10.1. The formatting is done according to the template returned by itemnum=2 of the NLINFO intrinsic.

### **Syntax**

```
U16V CA I16V U16A
NLFMTCUSTDATE(date,buffer,langnum,error);
```

#### **Parameters**

date it bit disigned integer by value (required)	date	16-bit unsigned integer by value (required)
--	------	---

Contains the date format returned by the CALENDAR intrinsic:

Bits	Value/Meaning
7:9	Day of year
0:7	Years since 1900

#### buffer character array (required)

Returns the formatted date in a 13-character array. Using a buffer of a different size may produce unexpected results.

#### langnum 16-bit signed integer by value (required)

Contains the language ID number, specifying the custom date template to be used for formatting. A <code>langnum</code> of 0 returns the time formatted as if <code>FMTCLOCK</code> were used.

### error 16-bit unsigned integer array (required)

Returns two elements: the first element is the error number; the second element is reserved and always returns 0. The possible error number values are:

Value	Meaning
0	Successful
1	*NLS not installed
2	*Specified language not configured
3	Invalid date value
5	*NLS internal error
6	*NLS internal error

\*Do not apply to calls with a langnum equal to 0 (NATIVE3000/XL).

# **Related Information**

Intrinsics NLCONVCLOCK, NLCONVCUSTDATE, NLFMTCALENDAR, NLFMTCLOCK,

NLFMTDATE, NLFMTLONGCAL

Manual Native Language Programmer's Guide

### **NLFMTDATE**

NM and CM callable.

Formats the date and time according to language-dependent templates returned by itemnums 1 and 3 of the NLINFO intrinsic.

## **Syntax**

```
U16V I32V CA I16V U16A
NLFMTDATE(date,time,buffer,langnum,error);
```

#### **Parameters**

date	16-bit un	signed i	integer by	v value	(required
uale	IO-DIC UII	isigneu i	unteger by	y vaiue	(i equii eu

Contains the date format returned by the CALENDAR intrinsic:

Bits	Value/Meaning
7:9	Day of year
0:7	Years since 1900

time 32-bit signed integer by value (required)

Contains the time to be formatted, returned by the CLOCK intrinsic:

Bits	Value/Meaning
8:8	Minutes of hour
0:8	Hour of day

buffer character array (required)

Returns the formatted date and time in a 28 byte array. Using a buffer of a different size may produce unexpected results.

langnum 16-bit signed integer by value (required)

Contains the language ID number, specifying the formatting templates to use. A *langnum* of 0 returns the date/time string as if FMTDATE were used (for example, MON, FEB 7, 1983 9:00 AM).

error 16-bit unsigned integer array (required)

Returns two elements: the first element is the error number; the second element is reserved and always returns 0. The possible error number values are:

Value	Meaning
0	Successful
1	*NLS not installed
2	*Specified language not configured

### Command Definitions (MAIL-PUTJCW)

#### **NLFMTDATE**

3	Invalid date value	
4	Invalid time value	
5	*NLS internal error	
6	*NLS internal error	
* Do not apply to calls with a langnum equal to 0 (NATIVE3000/XL).		

# **Related Information**

Intrinsics NLCONVCLOCK, NLCONVCUSTDATE, NLFMTCALENDAR, NLFMTCLOCK,

NLFMTCUSTDATE, NLFMTLONGCAL

Manual Native Language Programmer's Guide

# **NLFMTLONGCAL**

NM and CM callable.

Formats the supplied date according to the long calendar format. The formatting is done according to the template returned by NLINFO itemnum=30.

## **Syntax**

LV BA IV LA NLFMTLONGCAL(date,string,langnum,error)

#### **Parameters**

date	logical	by value	(required)
uale	lugicai	by value	(i equii eu)

Contains the date format returned by the CALENDAR intrinsic:

	Bits	Value/Meaning	
	7:9	Day of year	
	0:7	Years since 1900	
string	byte array (required)		
	Contains the formatted long calendar date, padded with blanks if necessary.		
langnum	integer by value (required)		
	Contains the language ID number, specifying which format to use.		

error logical array (required)

Returns two elements: the first element is the error number; the second element is reserved and always returns 0. The possible error number values are:

Value	Meaning
0	Successful
1	*NLS not installed
2	*Specified language not configured
3	Invalid date value
4	*NLS internal error
5	*NLS internal error
6	*NLS internal error

\*Do not apply to calls with a langnum equal to 0 (NATIVE3000/XL).

# **Operation Notes**

Split-stack calls are not permitted.

# **Related Information**

Intrinsics NLCONVCLOCK, NLCONVCUSTDATE, NLFMTCALENDAR, NLFMTCLOCK,

NLFMTCUSTDATE, NLFMTDATE

Manual Native Language Programmer's Guide

## **NLFMTNUM**

NM and CM callable.

Converts a string containing an ASCII number (can include NATIVE-3000 decimal separator (.), thousands separator (,), and currency symbol/name (\$)) to a language-specific format using the decimal separator, thousands separator, and currency symbol/name defined for the native language.

# **Syntax**

#### **Parameters**

Value

0

langnum	16-bit signed integer by value (required)
	Contains the language ID number, specifying which format to use.
instring	character array (required)
	Contains the NATIVE-3000 formatted ASCII number to be converted (for example, \$123,456.78). Leading and trailing blanks are allowed.
inlength	16-bit signed integer by value (required)
	Contains the length, in bytes, of instring.
outstring	character array (required)
	Contains the returned language-specific formatted number. The decimal separator, thousands separator, and currency symbol/name are replaced (if present), or are inserted (if specified by <code>fmtmask</code> ), according to the language definition. The <code>outstring</code> can reference the same address as <code>instring</code> .
outlength	16-bit signed integer by value (required)
	Contains the length, in bytes, of <code>outstring</code> . After a successful call, if <code>outstring</code> is returned left-justified (specified by <code>fmtmask</code> ), <code>outlength</code> returns the actual length, in characters, of the formatted number.
error	16-bit unsigned integer array (required)
	Returns two elements: the first element is the error number; the second element is reserved and always returns 0. The possible error number values are:

Chapter 9 535

**Meaning** 

Successful

#### **NLFMTNUM**

1	*NLS not installed	
2	*Specified language not configured	
3	Invalid length specified (inlength or outlength)	
4	Invalid number specified (instring)	
5	*NLS internal error	
6	*NLS internal error	
7	${\bf Truncation\ occurred\ (\it outstring\ partially\ formatted)}$	
8	Invalid numspec parameter	
9	Invalid fmtmask parameter	
10	Invalid decimals parameter	
* Do not apply to calls with a langnum equal to 0 (NATIVE3000/XL).		

### numspec 16-bit unsigned integer array (optional)

Contains format specifications, returned from NLNUMSPEC, for the specified language (currency/name, decimal separator, and so on). If this parameter is present, <code>langnum</code> is ignored, and performance is improved.

a

fmtmask	16-bit unsigned integer by value (optional)	
	Contains form simple substit	atting specifications for the input. The default value is 0, aution.
Bits	Value/Meaning	g
15:1 Thousands separators:		parators:
	0	Do not insert thousands separators
	1	Insert thousands separators
14:1 Decimal separators:		ators:
	0	Do not insert decimal separators
	1	Insert decimal separators
13:1 Currency symbol/name:		bol/name:
	0	Do not insert currency symbol/name
	1	Insert currency symbol/name
11:2	Output justification:	
	0	Do not justify output
	1	Left-justify output
	2	Right-justify output
	3	Left-justify output and return the formatted number length in <code>outlength</code>
0:11	Reserved for t	he operating system

Specifies where to insert the decimal separator. The value is ignored if bit 14 of fmtmask is zero or if a decimal separator is present in the number.

# **Operation Notes**

decimals

Split-stack calls are not permitted.

This intrinsic operates in substitution mode and formatting mode:

16-bit signed integer by value (optional)

Substitution mode If fmtmask is omitted or has all bits set to zero, the substitution mode substitutes the native equivalent for "." and ","; for ARABIC, it substitutes the alternative set of digits for ASCII digits. The input is not validated as a number and can contain several numbers. No justification takes place, and the output is left-truncated if outstring is shorter than instring (for example, 1,234.56 becomes ,234.56).

Formatting mode If any bit 10-15 in fmtmask is set to one, the formatting performs the substitution and formats the input according to fmtmask. In this mode, input is validated as a number, and only ASCII digits and ".", ",", "-", "-", "+", and "\$" are allowed. Only one sign and one "\$" are allowed.

They must be the character(s) in <code>instring</code>. Even if insertion (of the separators) is specified in <code>fmtmask</code>, the thousands and decimal separators are still valid characters in the input. In this case, they are substituted. If no justification is specified, the output is right-justified with the same number of trailing spaces as the input. If the output is truncated, it is left-truncated.

**NOTE** 

For languages written right-to-left, trailing spaces in the input are preserved as leading spaces in the output.

#### **Related Information**

Intrinsics NLCONVNUM, NLNUMSPEC

Manual Native Language Programmer's Guide

### **NLGETLANG**

NM and CM callable.

Returns a language ID number that characterizes the current user, data, or system. Hewlett-Packard subsystems and application programs use NLGETLANG for automatic configuration.

### **Syntax**

#### **Functional Return**

langnum

#### 16-bit signed integer (assigned functional return)

Returns the language ID number of the current user, data, or system. If an error occurs, <code>langnum</code> returns a value of 0 (NATIVE3000/XL).

#### **Parameters**

langtype

#### 16-bit signed integer by value (required)

Contains the function number indicating which type of language ID number is returned. The possible values are:

Value	Meaning
1	The user-interface language; specifies the language used for communication between the program and user
2	The data language; determines how the subsystem performs various language-dependent data manipulation functions (for example, sorting, upshifting)
3	The system default language
16.hit unsigned integer array (required)	

error

#### 16-bit unsigned integer array (required)

Returns two elements: the first element is the error number; the second element is reserved and always returns 0. The possible error number values are:

Value	Meaning
0	Successful
1	NLS not installed
2	Found language requested, but not configured on system
3	Invalid langtype value
4	No language specified

# **Operation Notes**

The NLGETLANG intrinsic locates the language ID numbers requested by <code>langtype 1</code> and 2 by referring to the Hewlett-Packard defined job control words (JCWs), <code>NLUSERLANG</code> and <code>NLDATALANG</code> respectively. If the required JCW does not exist or has a value greater than or equal to <code>FATAL (32768)</code>, The error value of 4 is returned.

## **Related Information**

Intrinsics ALMANAC, NLINFO

Manual Native Language Programmer's Guide

#### **NLINFO**

NM and CM callable.

Returns language-dependent information. The type of information that can be obtained includes:

- Calendar format
- · Date and time format
- Currency
- Collating
- Translation
- Character set

## **Syntax**

```
I16V * I16 U16A
NLINFO(itemnum,item,langnum,error);
```

#### **Parameters**

itemnum	16-bit signed integer by value (required)
	Contains the item to be returned.

Contains the *item* to be returned.

## item type of variable depends on itemnum (required)

Returns information requested or the language name or number requested. "Itemnum/ Mnemonic" on page 542 lists the defined <code>itemnums</code>, data types (mnemonics), and a description of the information returned to <code>item</code>.

#### langnum 16-bit signed integer by reference (required)

Contains the language ID number, for the information requested, except for NLINFO *itemnume* 22 and 24. For NLINFO *itemnume* 22, the language ID number is returned in *languam*; for NLINFO *itemnume* 24, the character set ID number is returned in *languam*.

### error 16-bit unsigned integer array (required)

Returns two elements: the first element is the error number; the second element is reserved and always returns 0. The possible error number values are:

Value	Meaning
0	Successful
1	*NLS not installed
2	*Specified language not configured

3	*Specified character set not configured		
4	No national table present		
5	*NLS internal error		
6	*NLS internal error		
7-9	Reserved for the operating system		
10	Itemnum out of range		

<sup>\*</sup> Do not apply to calls with a langnum equal to 0 (NATIVE3000/XL).

### Itemnum/ Mnemonic

#### **Item Description**

1/CA

Returns the calendar format in an 18 byte array. The 18 bytes of the string for this definition are interpreted as the format description for that language. The following descriptors are valid:

D 1 byte day abbreviation DD 2 byte day abbreviation DDD 3 byte day abbreviation M 1 byte month abbreviation MM 2 byte month abbreviation **MMM** 3 byte month abbreviation **MMMM** 4 byte month abbreviation mm Numeric month of the year dd Numeric day of the month Numeric year of the century уу

yyyy Numeric year Nyy National year

NPyy National year that can include a before-period symbol

E 1-8 of these are replaced by an equal amount of bytes from

the emperor/country name

Valid separators are any special character. For example, a format can be DDD, MMM DD, yyyy. Using this format in NATIVE3000/XL results in FRI, MAY 25, 1984.

2/CA

Returns the custom date format in a 13 byte array. The 13 bytes of the string for this definition are interpreted as the custom date format description. The following descriptors are valid:

mm Numeric month of the year dd Numeric day of the month yy Numeric year of the century

yyyy Numeric year Nyy National year

NPyy National year that can include a before-period symbol

Valid separators are any special character. For example, a date format can be yy/mm/dd. This format in NATIVE3000/XL results in 81/03/25.

Returns the clock specification in an 8 byte array. This 8 byte string provides the clock format description (template) HHSXXYYZ, where the elements specify the following:

HH Clock hour specification, either " or '\$'

S Separator; valid separators can be any special or

alphabetic character, or 0 for no separator between hours

and minutes

XX Symbol for AM YY Symbol for PM

Z Suppresses leading zero (of hours) if blank; prints leading

zero if 0

In suppression of leading zero, " " (leading zero suppressed) or 0 (leading zero is printed) are valid. For example, the format "12:AMPM " results in the formatted clock information 9:06 AM; the leading zero is suppressed. If the clock specification were changed to "240 0", the formatted clock information for the same time is: 0906. Note the four blanks used as place holders to ensure the correct placement of the leading-zero suppression character.

4/CA

3/CA

Returns the month abbreviation table in a 48 byte array. Each abbreviation is 4 bytes long, using blank padding where necessary to maintain uniform length in all native language abbreviations. For example, the NATIVE3000/XL abbreviations contain 3 bytes plus a blank. The first 4 bytes of the array contain the abbreviation of January. For example, the month abbreviation table is: "JAN FEB MAR APR MAY JUN JUL AUG SEP OCT NOV DEC "

5/CA

Returns the month table in a 144 byte array. Each month's name can be up to 12 bytes long. Unused space in the month name is padded with blanks where necessary to equal 12 bytes. The table begins with the language-dependent equivalent in the native language specified for January. For example, the month name table is: "JANUARY FEBRUARY MARCH ...DECEMBER"

6/CA

Returns the day abbreviation table in a 21 byte array. Each abbreviation is 3 bytes long. The table begins with Sunday. For example, the day abbreviation table is: "SUNMONTUEWEDTHUFRISAT"

7/CA

Returns the table containing the day of the week in an 84 byte array. Each day is 12 bytes long (with blank padding as needed). The table starts with Sunday. For example, the day name table is: "SUNDAY MONDAY TUESDAY

...SATURDAY"

8/CA

Returns the YES/NO responses in a 12 byte array; the first 6 bytes contain the (upshifted) YES response; the second 6 bytes contain the (upshifted) NO response.

9/CA

Returns the symbols for decimal separator and thousands indicator in a 2 byte array. The first byte contains the decimal separator, the second byte contains the thousands indicator. The second byte can take a special value of 0. Do not take this value literally as a thousands separator; it signifies the absence of a thousands separator for the language chosen.

10/CA

Returns the currency signs in a 6 byte array. The first byte represents the short currency symbol (if any) used for business formats; the second byte is a flag indicating whether the currency symbol precedes or succeeds the number and whether the currency symbol is preceded or succeeded by blanks. The last four bytes contain the full currency symbol. The layout of the second byte is:

- Bits 0:4 0 Currency symbol has no blanks preceding or succeeding it.
  - 1 Currency symbol has a blank preceding it.
  - 2 Currency symbol has a blank succeeding it.
  - 3 Currency symbol has blanks preceding and succeeding it.
- Bits 4:4 0 Currency symbol precedes the number.
  - 1 Currency symbol succeeds the number.
  - 2 Currency symbol replaces the decimal separator.

11/U16A

Returns the collating sequence table. A call to NLINFO *itemnum*=27 determines the length of this array based on the length of the table of the native language specified.

12/CA

Returns the character set attribute table in a 256-element (256-half word) array. Each character contains the numeric identification of the character type:

0	Numeric character	
1	Alphabetic lowercase character	
2	Alphabetic uppercase character	
3	Undefined graphic character	
4	Special character	
5	Control code	
Returns the AS	SCII-to-EBCDIC translation table	

13/CA Returns the ASCII-to-EBCDIC translation table in a 256 byte array.

14/CA Returns the EBCDIC-to-ASCII translation table in a 256 byte array.

15/CA Returns the upshift table in a 256 byte array.

16/CA	Returns the downshift table in a 256 byte array.		
17/CA	Returns the language numbers of all configured languages. The first element of this array contains the number of configured languages. The second element contains the language number of the first configured language. The third element contains the language number of the second configured language, and so forth. (The <code>langnum</code> parameter is disregarded.)		
18/I16		ne specified language is supported (configured) on the wise, 0 is returned.	
19/I16	Returns the ch	aracter set ID number supporting the specified language.	
20/CA	-	opercase name of the character set supporting the specified 16 byte array. If the name contains fewer than 16 bytes, it is lanks.	
21/CA	-	opercase name of the specified language in a 16 byte array. If ains fewer than 16 bytes, it is padded with blanks.	
22/CA	blank. The arr	Passes a language name or number (in ASCII digits) terminated by a blank. The array can be <= 16 bytes. The associated language ID number is returned to <code>langnum</code> .	
23/I16	Returns -1 if the character set specified is supported (configured) on the system. Otherwise, 0 is returned.		
24/CA	Passes a character set name or number (in ASCII digits) terminated by a blank. The array can be <= 16 bytes. The associated character set ID number is returned to <code>langnum</code> .		
25/CA	Returns the uppercase name of the specified character set in a 16 byte array. The <code>langnum</code> parameter must contain the ID number of the character set. If the name contains fewer than 16 bytes, it is padded with blanks.		
<b>26/I16</b>	Returns the class number of the specified language.		
27/I16	Returns the length (in half words) of the collating sequence table of the specified language (see <pre>itemnum= 11</pre> ).		
28/I16	Returns the length (in half words) of the national-dependent information table. If no national table exists for the specified language, $error=4$ is returned.		
29/U16	Returns the national-dependent information table. To determine the size of this array, you must first obtain the length with a call to NLINFO <code>itemnum=28</code> .		
30/CA	A 36 byte array where the long calendar format is returned. It can contain arbitrary text and the following descriptors:		
	D	1-3 of these are replaced by an equal number of bytes from the day abbreviation.	
	W	1-12 of these are replaced by an equal number of bytes from the day of week.	
	dd	Numeric day of month.	

	M	1-4 of these are replaced by an equal number of bytes from the month abbreviation.	
	O	1-12 of these are replaced by an equal number of bytes from the month of year.	
	mm	Numeric month of year.	
	уу	Numeric year of century.	
	Nyy	National year.	
	NPyy	National year that can include a before-period symbol.	
	E	1-8 of these are replaced by an equal number of bytes from the emperor/country name.	
	A literal character (~) can be used to indicate that one of the above special characters are taken literally within a format. For example, a format of wwwwwwww, 000000000 dd, A.~D.yyyy		
	results in WEDN	ESDAY, NOVEMBER 21, A.D. 1984.	
31/CA	A 16 byte array	where the currency name is returned.	
32/CA	An 8 byte array only)	containing information about an alternate set of digits (Arabic	
	0-1	Alternative digit separator (integer)	
		0 - No alternative digits defined	
		1 - Alternative digits defined	
	2	Alternative digit 0	
	3	Alternative digit 9	
	4	"+" used with alternative digits	
	5	"-" used with alternative digits	
	6	Decimal separator used with alternative digits	
	7	Thousands separator used with alternative digits	
33/CA	A 4 byte array containing information about the direction of the		
	0-1	Language direction (integer)	
		0 - Direction is left-to-right	
		1 - Direction is right-to-left	
	2	The right-to-left space	
	3	Undefined	
34/U16	A logical value	that returns the data ordering of the language.	
	0	Keyboard order	
	1	Left-to-right screen order	
	2	Right-to-left screen order	

35/U16 A logical value that returns the language character size.

0 1 byte characters (8-bits)

1 2 byte characters (16-bits)

35/U16 A logical value that returns a true (1), if the language requires

suppressing the leading zero or a blank in the date format.

# **Related Information**

Intrinsics ALMANAC, NLGETLANG

Manual Native Language Programmer's Guide

# **NLJUDGE**

NM and CM callable.

Judges whether a character is a 1 byte or 2 byte Asian character.

# **Syntax**

#### **Functional Return**

0

n2bytes 16-bit signed integer (assigned functional return)

Contains the number of 2 byte Asian characters in a 16-bit signed integer value that can be used to check a string of characters for Asian characters.

#### **Parameters**

langnum	16-bit signed integer by value (required)		
	Contains the language ID number.		
instring	character array (required)		
	Contains the string of characters to be judged.		
stringlengt	inglength 16-bit signed integer by value (required)		
	Specifies the number of bytes in instring.		
flags	character array (required)		
	Contains one of the following values (ASCII characters):		
	Value	Meaning	
	0	1 byte character	
	1	First byte of a 2 byte character	
	2	Second byte of a 2 byte character	
	3	Invalid Asian character	
error	rror 16-bit unsigned integer array (required)		
Returns two elements: the first element is the error numbelement is reserved and always returns 0. The possible error values are:		,	
	Value	Meaning	

548 Chapter 9

Successful

2	*Specified language not configured		
3	Invalid string length		
4	Not returned		
5	*NLS internal error		
6	*NLS internal error		
7	*Invalid characters found in instring		
*Do not apply to calls with langnum equal to 0 (NATIVE-3000).			

\*NLS not installed

charset 16-bit unsigned integer array (optional)

Contains the character set definition for the language to be used, as returned by itemnum=12 of NLINFO.

## **Related Information**

1

Intrinsics NLCOLLATE, NLKEYCOMPARE, NLREPCHAR, NLSCANMOVE,

NLSWITCHBUF, NLSTRANSLATE

Manual Native Language Programmer's Guide

# **NLKEYCOMPARE**

NM and CM callable.

Compares two strings of different length (for use with KSAM generic key searching).

# **Syntax**

## **Parameters**

generickey	character array (required)	
	Passes the generic key to be compared to the keys contained in the record read by FREAD.	
length1	16-bit signed	integer by value (required)
	Contains the le length2.	ength, in bytes, of generickey, which must be less than
key	character arr	ay (required)
	Passes an entir	e key to which you want to compare generickey.
length2	16-bit signed	integer by value (required)
	Contains the le	ength in bytes of key, which must be greater than length1.
result	16-bit signed	integer by reference (required)
	Returns the res	sult of the compare:
	Value	Meaning
	0	The retrieved key matches the generic key exactly for a length of <code>length</code> .
	1	The retrieved key does not match the generic key; it is different only because of priority (for example, uppercase versus lowercase characters or accent). The FREAD key is still in range; records can follow whichever key matches the generic key exactly.
	2	The retrieved key is less than the generic key (its collating order precedes the key specified). It does not match <code>generickey</code> . This means the <code>FREAD</code> call found a record that precedes the range requested. Records that match <code>generickey</code> can follow.
	3	The retrieved key is greater than the generic key (it

collates after the specified key). This means that the FREAD call found a record whose key follows the specified range. No records matching <code>generickey</code> follow.

langnum 16-bit signed integer by value (required)

Contains the language ID number, specifying the collating sequence to be used for the compare.

error 16-bit unsigned integer array (required)

Returns two elements: the first element is the error number; the second element is reserved and always returns 0. The possible error number values are:

Value	Meaning	
0	Successful	
1	*NLS not installed	
2	*Specified language not configured	
3	Invalid collating table entry	
4	Invalid length parameter	
5	*NLS internal error	
6	*NLS internal error	
7	Value of length1 not less than length2	
* Do not apply to calls with a langnum equal to 0 (NATIVE3000/XL).		

collseq 16-bit unsigned integer array (optional)

Passes the collating sequence table as returned by NLINFO item 11. If this parameter is present, <code>langnum</code> is ignored, and this routine is much more efficient.

# **Operation Notes**

Use NLKEYCOMPARE when reading a KSAM file in key sequential order in combination with FREAD. and after a FFINDBYKEY call.

The NLKEYCOMPARE intrinsic lets a program determine whether a generic key search found an exact match (that is, the generic key is exactly equal to the beginning of the key), or whether the keys are different only because of priority (for example, uppercase versus lowercase or accent). It also lets the program determine whether an exactly matching key could be farther along the key sequence.

#### **Related Information**

Intrinsics NLCOLLATE, NLREPCHAR, NLSCANMOVE,

NLSWITCHBUF, NLSTRANSLATE

Manual Native Language Programmer's Guide

### **NLMATCH**

Compares a string against a pattern which has previously been compiled with the NLMATCHINIT intrinsic.

## **Syntax**

```
I BA BA IV
result := NLMATCH(comp_pattern,string,length);
```

#### **Functional Return**

Zero is returned in result if the string matches the compiled comp\_pattern. If there is no match, the mismatch location is returned.

result	Integer Error	Meaning
	1	NLS is not installed
	2	The specified language is not configured
	100+n	n is the mismatch location

#### **Parameters**

comp\_pattern Byte array (required)

A byte array containing the compiled form of a  $comp\_pattern$  as returned by NLMATCHINIT.

A pattern consists of a series of special characters that indicate the type of data to be selected. These characters are:

string Byte array (required)

The string to be compared against the comp\_pattern.

length Integer by value (required)

Length, in bytes, of the string to be compared.

#### **Related Information**

Intrinsics NLMATCHINIT

Manual Native Language Programmer's Guide

## **NLMATCHINIT**

Compiles a pattern into a form for use with the NLMATCH intrinsic.

## **Syntax**

### **Functional Return**

Zero is returned if the compilation of pattern is successful. Otherwise the result contains the error code.

result	Integer Error	Meaning
	001	NLS is not installed
	002	The specified language is not configured
	101	Missing "]" or "}" operators
	102	Expecting alpha symbols
	104	Incomplete pattern specified
	105	Bad range operation specified
	203	Pattern too big
	900	Internal state machine error

#### **Parameters**

### pattern Byte array (required)

A byte array containing the pattern to be compiled. Leading and training spaces are ignored.

A pattern consists of a series of special characters that indicate the type of data to be selected. These characters are:

Char	Selected
a	Uppercase, lowercase, or 16-bit Asian character
u	Uppercase alphabetic character
1	Lowercase alphabetic character
b	Blank (space)
d	Digits, as defined in the NLS character attribute table

### ? Any character

Other metacharacter indicate choice, grouping, and ranges:

Char	Selected
!	Transparency
,	Choice
:	Range
{}	Grouping
	Optional
+	Repetition (one or more)
*	Repetition (zero or more)

Pattern operators are evaluated in the following order, where x and y are any character for the language:

Char	Operation	Example
!	Transparency	!x
:	Range	х:у
+/*	Repetition (1/0 or more)	x+ or x*
	Concatenation	xy
,	Choice	х,у

The repetition, concatenation, and choice operators can be used with patterns. For instance: x,y are any pattern in this case.

#### pattern\_len Integer (required)

Length, in bytes, of the pattern to be compiled.

#### langid Integer by value (required)

The language ID number of the language to be used in compiling the pattern.

#### comp\_pattern Byte array (required)

A byte array specifying where the compiled pattern is to be constructed.

#### comp\_buf \_size Integer (required)

The length of the <code>comp\_pattern</code>, in bytes, available for constructing the compiled <code>pattern</code>.

## **Operation Notes**

NLMATCHINIT converts the regular expression in <code>pattern</code> to a reduced, finite state machine and places it in <code>comp\_pattern</code>, where <code>pattern\_len</code> is the expression's length in bytes, and <code>comp\_buf\_size</code> is the maximum size of the <code>comp\_pattern</code> in bytes.

If <code>comp\_buf\_size</code> is 0 (zero), only a syntax check of <code>pattern</code> is performed and no <code>comp\_pattern</code> will be generated.

If NLMATCHINIT returns 0 (zero), the compilation of pattern succeeded.

If  $comp\_buf\_size > 0$  (zero), the  $comp\_pattern$  contains the compiled pattern and  $comp\_buf\_size$  contains its actual size in bytes.

If NLMATCHINIT is not zero, an error occurred and NLMATCHINIT returns the error code in return. In such cases, <code>pattern\_len</code> contains the zero-origin index into <code>pattern</code> and tells you how far the scan has progressed (the scan may have completed). The <code>pattern</code> description and grammar are the ones used in VPLUS.

#### **Related Information**

Intrinsics NLMATCH

Manuals Data Entry and Forms Management System VPLUS Reference Manual

and Native Language Programmer's Guide,

# **NLNUMSPEC**

NM and CM callable.

Returns the information needed for formatting and converting numbers. It combines several calls to <code>NLINFO</code> to simplify the use of native language formatting. By calling <code>NLNUMSPEC</code> once, and passing the obtained information to <code>NLFMTNUM</code> and <code>NLCONVNUM</code>, implicit calls to <code>NLNUMSPEC</code> from <code>NLFMTNUM</code> and <code>NLCONVNUM</code> are avoided and performance is improved.

## **Syntax**

```
I16V U16A U16A
NLNUMSPEC(langnum,string,error);
```

#### **Parameters**

langnum	16-bit signed integer by value (required)		
	Contains the la	nguage ID number.	
string	16-bit unsigned integer array (required)		
	Contains >= 60	bytes, where the following information is returned:	
Bytes	Meaning		
00-01	Language iden	tification number (integer)	
02-03	Alternate digit indicator (integer)		
	0	No alternate digits exist	
	1	Alternate digits exist	
06-07	Alternate digit range (0,9)		
08	Decimal separator (ASCII-digits)		
09	Decimal separator (alternate-digits)		
10	Thousands separator (ASCII-digits)		
11	Thousands separator (alternate-digits)		
12	'+' (alternate-digits)		
13	'-' (alternate-digits)		
14	Right-to-left space		
15	Reserved for the operating system		
16-17	Currency place (integer)		
	0	Currency symbol	
	1	Currency symbol succeeds the number	

	2 Currency symbol replaces the decimal separator	
	3 Currency symbol precedes the sign	
18-19	Length of currency symbol (integer), includes spaces	
20-37	Currency symbol, includes spaces	
38-59	Reserved for the operating system	
error	16-bit unsigned integer array (required)	

Returns two elements: the first element is the error number; the second element is reserved and always returns 0. The possible error number values are:

Value	Meaning	
0	Successful	
1	*NLS not installed	
2	*Specified language not configured	
3	Invalid string	
5	*NLS internal error	
6	*NLS internal error	
*Do not apply to calls with langnum equal to 0 (NATIVE3000/XL).		

## **Operation Notes**

Split-stack calls are not permitted.

The intrinsic combines NLINFO calls with *itemnums* 9, 10, 31, 32, and 33. The information is formatted where needed (for example, any spaces in the currency symbol/name are included). The currency symbol/name is the shortest nonblank descriptor, as returned from NLINFO itemnums 10 and 31.

This intrinsic does not provide any information not obtainable with NLINFO. It is included for the convenience of the NLS user. For efficiency, the user of this intrinsic calls it only once, saves the result, and calls NLFMTNUM and/or NLCONVNUM multiple times.

#### **Related Information**

**Intrinsics** NLCONVNUM, NLFMTNUM

Manual Native Language Programmer's Guide

# **NLREPCHAR**

NM and CM callable.

Replaces all nondisplayable control characters in the string with the replacement character. Nondisplayable characters are those with attribute 3 (undefined graphic character) or 5 (control code), as returned by <code>itemnum=12</code> of the <code>NLINFO</code> intrinsic.

# **Syntax**

#### **Parameters**

Parameters			
inbuffer	character array (required)		
	Passes the none	displayable characters to be replaced.	
outbuffer	character arr	ay (required)	
	Returns the rep	placed character string.	
bufferlength 16-bit signed integer by value (required)			
	Passes the leng	gth, in bytes, of inbuffer.	
replacechar	character by value (required)		
	Contains the re	eplacement character to be used.	
langnum	16-bit signed	integer by value (required)	
	Contains the la	inguage ID number.	
error	16-bit unsigned integer array (required)		
		ements: the first element is the error number; the second rved and always returns 0. The possible error number	
	Value	Meaning	
	0	Successful	

Value	Meaning
0	Successful
1	*NLS not installed
2	*Specified language not configured
3	Invalid replacement character
4	Invalid length parameter
5	*NLS internal error
6	*NLS internal error

7 Invalid charset table entry

8 Overlapping strings, outbuffer overwrites inbuffer

\*Do not apply to calls with a langnum equal to 0 (NATIVE3000/XL).

charset 16-bit unsigned integer array (optional)

Passes the character set definition for the language used, as returned in NLINFO itemnum= 12. If this parameter is present, langnum is ignored, and

this intrinsic is more efficient.

### **Related Information**

Intrinsics NLCOLLATE, NLKEYCOMPARE, NLSCANMOVE,

NLSWITCHBUF, NLSTRANSLATE

Manual Native Language Programmer's Guide

## **NLSCANMOVE**

NM and CM callable.

Scans and moves character strings according to character attributes. This function is handled in a language-dependent manner.

## **Syntax**

#### **Functional Return**

numchar 16-bit signed integer (assigned functional return)

Contains the number of characters acted upon in the scan or move

function.

#### **Parameters**

inbuffer character array (required)
Passes the source string.

outbuffer character array (required)
Returns the target string.

	returns th	target string.	
NOTE		and <i>inbuffer</i> are the same string, this intrinsic performs a Otherwise, a move function is performed.	
flags	16-bit unsigned integer by value (required)		
		he flag defining the options for calling the intrinsic and defines on for terminating the scan or move function.	
Bits	Value/Mea	Value/Meaning	
14:2	Alphabetic	Alphabetic (NLINFO item 12, types 1 and 2):	
	1	Lowercase	
	2	Uppercase	
	3	Uppercase/lowercase	
13:1	Numeric (1	NLINFO itemnum=12, type 0)	
12:1	Special; NL	INFO itemnum=12, types:	

	3	Undefined graphic character
	4	Special character
	5	Control code
11:1	WHILE/UNTIL O	ption, if:
	0	String scanned while the condition (specified by flags (12:4)) is true
	1	String scanned until the condition (specified by flags (12:4)) is true
9:2	Shift:	
	1	Upshift
	2	Downshift
0:9	Reserved for th	ne operating system
bufferlength 16-bit signed integer by value (required)		
	Passes the maxindicated funct	simum number of bytes to be acted upon during the ion.
langnum	16-bit signed	integer by value (required)
		inguage ID number, specifying both the character set haracter attributes and the language-specific shift.
error	16-bit unsigned integer array (required)	
	Returns two elements: the first element is the error number; the second element is reserved and always returns 0. The possible error number values are:	
	Value	Meaning
	0	Successful
	1	*NLS not installed
	2	*Specified language not configured
	3	Overlapping strings; outbuffer overwrites inbuffer
	4	Invalid bufferlength parameter
	<b>4 5</b>	Invalid bufferlength parameter *NLS internal error
		•
	5	*NLS internal error
	5 6	*NLS internal error *NLS internal error
	5 6 7	*NLS internal error  *NLS internal error  Reserved portion of flags not 0
	5 6 7 8 9	*NLS internal error  *NLS internal error  Reserved portion of flags not 0  Upshift and downshift requested
charset	5 6 7 8 9 * Do not apply	*NLS internal error  *NLS internal error  Reserved portion of flags not 0  Upshift and downshift requested  Invalid table element

NLINFO *itemnum*=12. If present, the *langnum* parameter is ignored, and this routine is much more efficient.

shiftinfo character array (optional)

Passes shift information for a desired upshift or downshift (for example, as returned in NLINFO items 15 or 16). This parameter is utilized when bits (9:2) of flags are not equal to 0. If present, the langnum parameter is ignored, and this routine is much more efficient.

## **Related Information**

Intrinsics NLCOLLATE, NLKEYCOMPARE, NLREPCHAR,

NLSWITCHBUF, NLSTRANSLATE

Manual Native Language Programmer's Guide

# **NLSUBSTR**

NM and CM callable.

Extracts movelength bytes from the instring to the outstring.

# **Syntax**

#### **Parameters**

instring	character array (required)
	Contains the string from which the substring is extracted. The string can contain both 1 byte and 2 byte Asian characters.
inlength	16-bit signed integer by value (required)
	Contains the length, in bytes, of instring.
outstring	character array (required)
	Indicates where substring is placed.
outlength	16-bit signed integer by reference (required)
	Passes the length, in bytes, of outstring. After a successful call, outlength returns the actual length of the substring moved to outstring.
startpositio	on 16-bit signed integer by value (required)
	Contains the offset into <i>instring</i> where the substring starts. A value of zero is the beginning point.
movelength	16-bit signed integer by value (required)
	Passes the length, in bytes, of the substring.
langnum	16-bit signed integer by value (required)
	Contains the language ID number.
flags	16-bit signed integer by value (required)
	Contains the flag word, and is used primarily with Asian languages. It is meaningless with 1 byte languages. It is used when special treatment is required:
Bits	Value/Meaning
12:4	Used if the first character of a substring is the second byte of a 2 byte

### Asian character:

	0000	Return an error condition
	0001	Start from startposition +1
	0010	Start from startposition -1
	0011	Start from startposition, but replace character with a blank in outstring
	0100	Start from startposition regardless
8:4	Used if the last character:	t character in a substring is the first byte of a 2 byte Asian
	0000	Return an error condition
	0001	Move until movelength +1
	0010	Move until movelength -1
	0011	Move until movelength, but replace character with a blank in outstring
	0100	Move until movelength regardless
0:8	Reserved for th	ne operating system

# error 16-bit unsigned integer array (required)

Returns two elements: the first element is the error number; the second element is reserved and always returns 0. The possible error number values are:

Value	Meaning
0	Successful
1	*NLS not installed
2	*Specified language not configured
3	Not returned
4	Not returned
5	*NLS internal error
6	*NLS internal error
7	Invalid inlength
8	Invalid startposition
9	Invalid table element
10	Reserved portion of flags not zero
11	Invalid value for flags (8:4)
12	Invalid value for flags (12:4)
13	*Start position first byte of an Asian character, or an overflow condition occurred due to $flags$

\*End position second byte of an Asian character, or an overflow condition occurred due to flags

\*Do not apply to calls with <code>langnum</code> equal to 0 (NATIVE-3000).

20 not apply to tails with 201131100 equal to 0 (1 11111 / 2 00

charset 16-bit unsigned integer array (optional)

Contains the character set definition for the language to be used, as returned by <code>itemnum= 12</code> of <code>NLINFO</code>. When specifying a character set, be sure that the language ID used matches the character set.

# **Operation Notes**

Split-stack calls are not permitted.

#### **Related Information**

Intrinsics NLCOLLATE, NLKEYCOMPARE, NLREPCHAR,

NLSWITCHBUF, NLSTRANSLATE

Manual Native Language Programmer's Guide

## **NLSWITCHBUF**

NM and CM callable.

Converts a string of characters from phonetic order to screen order or from screen order to phonetic order.

### **Syntax**

#### **Parameters**

langnum	16-bit signed integer by value (required)		
	Contains the language ID number.		
instring	character array (required)		
	Contains the string, in phonetic order, to be converted to screen order.		
outstring	character array (required)		
	Contains the string after conversion. Outstring and instring can reference the address.		

stringlength 16-bit signed integer by value (required)

Contains the length, in bytes, of the string to be converted.

left-to-right 16-bit unsigned integer by value (required)

Specifies whether the implied primary mode of the data (if displayed on a terminal) is left-to-right (true) or right-to-left (false), determining which language it is and which strings of characters to switch.

error 16-bit unsigned integer array (required)

Returns two elements: the first element is the error number; the second element is reserved and always returns 0. The possible error number values are:

Value	Meaning
0	Successful
1	*NLS not installed
2	*Specified language not configured
3	Invalid string length
4	Not returned

5 \*NLS internal error

6 \*NLS internal error

### **Operation Notes**

This intrinsic is designed to handle data for languages written from right-to-left (for example, ARABIC). Screen order is defined right-to-left if the primary mode of the terminal or printer is from right-to-left, as it is when used principally for entering or displaying data from a right-to-left language. Otherwise, screen order is defined to be left-to-right.

NLSWITCHBUF can be used by a program to convert a buffer phonetic order (the order in which the characters is typed at the terminal or spoken by a person) to screen order (the order in which the characters are displayed on a terminal screen or piece of paper). It can also convert data from screen order to phonetic order.

In general, phonetic order and screen order are not the same if USASCII text is mixed with text from a right-to-left language. The relationship between phonetic order and screen order is further complicated by the use of HINDI digits in ARABIC. (HINDI digits play a third role intermediate between ASCII characters and characters of the right-to-left language.)

This intrinsic is designed for a special purpose. Its primary value lies in its application to languages that are written from right-to-left and that may intermix left-to-right text (for example, the use of ENGLISH in ARABIC text).

NLSWITCHBUF can serve the needs of a general program, one not specifically designed for handling right-to-left data. A general program can call NLSWITCHBUF to convert data from phonetic order to screen order and back to phonetic order. One example is an editor that needs to track cursor movement on a terminal against a buffer of text in memory. If the data is not a right-to-left language, then this intrinsic returns the same text (unchanged); for all other languages, phonetic order and screen order are the same.

### **Related Information**

Intrinsics NLCOLLATE, NLKEYCOMPARE, NLREPCHAR,

NLSTRANSLATE, NLSUBSTR

Manual Native Language Programmer's Guide

<sup>\*</sup>Do not apply to calls with langnum equal to 0 (NATIVE3000/XL).

#### **NLTRANSLATE**

NM and CM callable.

Translates a string of characters from EBCDIC-to-ASCII or ASCII-to-EBCDIC using the appropriate native language table.

## **Syntax**

```
I16V CA CA
NLTRANSLATE(transcode,inbuffer,outbuffer,
I16V I16V U16A
bufferlength,langnum,error,
CA
transtable);
```

#### **Parameters**

transcode 16-bit signed integer by value (required)

Passes the translation direction:

Value Meaning

1 EBCDIC-to-ASCII translation

2 ASCII-to-EBCDIC translation

inbuffer character array (required)

Passes the string to be translated.

outbuffer character array (required)

Contains the translated string. The parameters <code>inbuffer</code> and <code>outbuffer</code> can specify the same array.

bufferlength 16-bit signed integer by value (required)

Passes the number of bytes of inbuffer to be translated.

error 16-bit unsigned integer array (required)

Returns two elements: the first element is the error number; the second element is reserved and always returns 0. The possible error number values are:

Value	Meaning
0	Successful
1	*NLS not installed
2	*Specified language not configured
3	Invalid transcode specified

4 Invalid length parameter

5 \*NLS internal error

6 \*NLS internal error

### transtable character array (optional)

Passes a translation table in a 256 byte array. Each byte contains the translation of the byte whose value is its index. This parameter corresponds to <code>itemnums</code> 13 and 14 of the <code>NLINFO</code> intrinsic. If present, the <code>langnum</code> parameter is ignored, and this routine is more efficient.

# **Operation Notes**

This intrinsic performs the same function as CTRANSLATE, using native language tables.

The inbuffer parameter is translated into outbuffer for length of bufferlength, using a translation table, and is determined as follows:

- 1. If transtable is present, a translation is made using transtable.
- 2. If <code>langnum</code> equals NATIVE3000/XL, a standard ASCII-to-EBCDIC or EBCDIC-to-ASCII translation is made.
- 3. The ASCII-to-EBCDIC or EBCDIC-to-ASCII translation table for the language specified is used.

#### **Related Information**

Intrinsics NLCOLLATE, NLKEYCOMPARE, NLREPCHAR,

NLSUBSTR

Manual Native Language Programmer's Guide

<sup>\*</sup>Do not apply to calls with a langnum equal to 0 (NATIVE3000/XL).

### **OPENLOG**

NM and CM callable.

Provides access to the user logging facility.

## **Syntax**

```
I32 CA CA I16 I16
OPENLOG(index,logid,pass,mode,logstatus);
```

### **Parameters**

#### index 32-bit signed integer by reference (required)

Returns the user logging access. The User Logging facility uses the value of the *index* parameter to check the validity of subsequent calls to the other user logging intrinsics. The value returned is valid only for the process that made the OPENLOG call.

#### logid character array (required)

Passes the user logging identifier. Contains up to eight alphanumeric characters. Arrays < 8-characters must be terminated with a nonalphanumeric character.

#### pass character array (required)

Passes the password associated with the user logging identifier by the  ${\tt GETLOG}$  command.

#### mode 16-bit signed integer by reference (required)

Passes a value indicating whether the user logging facility suspends the process if it cannot complete the request for service immediately:

Value	Meaning	
0	Wait	
1	Nowait	

If it is not possible to log the transaction and mode is set to nowait, logstatus indicates that it could not complete the request.

## 10gstatus 16-bit signed integer by reference (required)

Returns one of the following values, indicating the success/failure of the call:

Value	Meaning
0	Successful
1	Nowait mode requested; user logging process busy
2	Parameter out of bounds

3	Request to open or write to a user logging process not running
5	Incorrect mode parameter passed
6	Request denied; user logging process suspended
7	Illegal capability; user logging (LG) or system supervisor (OP) capability required
8	Incorrect password passed
9	Error while writing to the user logging file
12	System out of disk space; user logging cannot proceed
13	Out of user logging entries
15	End-of-file on user logging file
16	Invalid user logging identifier

# **Operation Notes**

The user logging facility establishes a logging buffer (LOGBUFF) entry for every active process and increments the user count only at the first OPENLOG call. Other counters keep track of the number of times OPENLOG and CLOSELOG are called for each user; the counter is incremented for every OPENLOG and decremented for every CLOSELOG for each user. This ensures that the entry in LOGBUFF is released only if it is the last CLOSELOG call (that is, call counter = 0). The number of users and log entries are independent of the number of times the OPENLOG/CLOSELOG intrinsics are called within an application.

#### **Related Information**

Commands LOG

Manual User Logging Programmer's Guide

### **PAUSE**

NM and CM callable.

Suspends the calling process for a specified number of seconds.

### **Syntax**

```
32R
PAUSE(interval);
```

#### **Parameters**

interval 32-bit real by reference (required)

Passes the amount of time, in seconds, that the process pauses. The value of *interval* must be positive. The maximum time allowed is approximately 2,147,484 seconds (almost 25 days).

# **Operation Notes**

BREAK or RESUME takes place without affecting the time countdown process.

CNTL Y causes the timer to countdown to restart at the beginning. It is all right if the traps are enabled because the handler returns to PAUSE (unless the handler has called the QUIT intrinsic.

#### **Condition Codes**

CCE (	2	) R	equest	granted.
-------	---	-----	--------	----------

CCG (0) Request denied. Insufficient system table (timer request list) space.

CCL (1) Request denied. A negative value was specified for *interval*.

### **Related Information**

Manual Process Management Programmer's Guide

### **PRINT**

NM and CM callable.

Prints character string on job/session listing device.

### **Syntax**

```
CA I16V I16V PRINT(message,length,controlcode);
```

### **Parameters**

message character array (required)

Passes the string of ASCII characters to \$STDLIST.

length 16-bit signed integer by value (required)

Returns the length of the character string to be passed in <code>message</code>. If <code>length</code> is positive, the length is in half words; if negative, the length is in bytes. If <code>length</code> exceeds the configured record length of the device,

successive records are written only on terminals.

controlcode 16-bit signed integer by value (required)

Passes a carriage-control code.

# **Operation Notes**

The PRINT intrinsic is limited in its usefulness; the full capability of the file system is not available. For example, the FILE command is not allowed and some file intrinsics cannot be used, because the filenum parameter (obtained from the FOPEN/HPFOPEN intrinsic) is not available to PRINT intrinsic users.

## **Condition Codes**

CCE (2) Request granted.

CCG (0) End-of-data was encountered.

CCL (1) Request denied. An I/O error occurred. Further error analysis through the

FCHECK intrinsic is not possible.

#### **Related Information**

Manual Accessing Files Programmer's Guide

## **PRINTFILEINFO**

NM and CM callable.

Prints a file information display on the job/session list device.

# **Syntax**

```
I16V
PRINTFILEINFO(filenum);
```

#### **Parameters**

filenum 16-bit signed integer by value (required)

Passes the file number of the file to be displayed.

## **Operation Notes**

Hierarchical directories and files can be opened using FOPEN or HPOPEN intrinsic. PRINTFILEINFO is used to display file information for any type of directory or file.

### **Related Information**

Manual Accessing Files Programmer's Guide

# **PRINTOP**

NM and CM callable.

Prints a character string on the system console.

# **Syntax**

```
CA I16V I16V PRINTOP(message,length,controlcode);
```

### **Parameters**

message	character array (required)		
	characters, a	naracter string to be output. The string is limited to 72 additional characters are ignored. Nonvideo-enhancing escape re stripped out.	
length	16-bit signed integer by value (required)		
		Passes the length of the output string to be transmitted. If <code>length</code> is positive, the length is in half words; if negative, the length is in bytes.	
controlcode	16-bit signe	ed integer by value (required)	
	Passes the cursor control value:		
	Value	Meaning	
	0	Moves the cursor to a new line after the message is printed	
	%320	Does not move the cursor after the message is printed	
NOTE If	a null charact	ter (%000) is embedded in an array to be printed on the system	

console through PRINTOP, then PRINTOP prints only the portion of the array

## **Condition Codes**

CCE (2)	Request granted.
CCG (0)	Not returned.
CCL (1)	Request denied. A physical I/O error occurred. Further error analysis through the FCHECK intrinsic is not possible.

before the null character, regardless of the length specified.

### **Related Information**

Manual Accessing Files Programmer's Guide

### **PRINTOPREPLY**

NM and CM callable.

Prints a character string on the system console and solicits a reply.

### **Syntax**

#### **Functional Return**

#### 16-bit signed integer (assigned functional return)

Passes the length of the reply from the system operator. This length represents a half word count if <code>maxlength</code> is positive or a byte count if <code>maxlength</code> is negative.

If maxlength is zero, then this intrinsic does not solicit a reply.

If an error occurs, the value returned is zero.

The <code>length</code> parameter can be zero, in which case only the standard message prefix is written on the system console . If both <code>length</code> and <code>maxlength</code> are zero, then CCL (1) is returned.

#### **Parameters**

maggaga	character array	(required)
message (	cnaracter arrav	(reauirea)

Passes the characters that are output to the system console. The character string is limited to 50 characters, additional characters are ignored.

#### *length* **16-bit signed integer by value (required)**

The length of the output string to be transmitted. If <code>length</code> is positive, the length is in half words; if negative, the length is in bytes. Do not specify a length of >50 bytes.

#### zero 16-bit signed integer by value (required)

Do not specify this parameter, but maintain parameter position with a value of 0.

#### reply character array (required)

Returns the input characters read from the system console.

#### maxlength 16-bit signed integer by value (required)

The maximum length of the message to be read into the reply parameter. If the expected length is positive, it specifies a half word count; if

negative, it specifies a byte count. Do not specify a length of >31 bytes.

# **Condition Codes**

CCE (2) Request granted.
CCG (0) Not returned.

CCL (1) Request denied. A physical I/O error occurred. Further error analysis through the FCHECK intrinsic is not possible.

# **Related Information**

Manual Accessing Files Programmer's Guide

Chapter 9 577

# **PROCINFO**

NM and CM callable.

Provides access to process information.

# **Syntax**

NOTE

item

You can specify up to six itemnum, item pairs.

#### **Parameters**

error1	16-bit signed integer by reference (required)
	Returns a value indicating the success or failure of the intrinsic call. Refer to Table 9-1
error2	16-bit signed integer by reference (required)
	Returns a value that supplies additional error information in error1. Refer to Table 9-1
pin	16-bit signed integer by value (required)
	Passes the process identification number (PIN) of the process for which information is to be returned in the <i>item</i> parameter. A zero returns information about the calling process.
	This parameter is not compatible with the $pin$ parameter of the GETPROCINFO intrinsic.
itemnum	16-bit signed integer by value (optional)
	Passes the item number of an information option, as defined in Table 9-2

## **Table 9-1. PROCINFO Error1, Error2 Values**

**Table 9-2.** 

type varies (optional)

Error1	Description	Error2
0	Successful	0
1	Insufficient capability	Index of offending itemnum

Returns information about the process specified by pin, as specified in

**Table 9-1. PROCINFO Error1, Error2 Values** 

Error1	Description	Error2
3	Required parameter address (other than error1) out of bounds	Not used
4	Illegal array size	Array size passed to PROCINFO
5	Invalid itemnum	Index of offending itemnum
6	Invalid PIN; no information returned	-1
7	Unassigned PIN	-1
8	Unpaired itemnum, item parameters	Index of offending itemnum, item parameters
9	Invalid access to information	-1
10	Invalid address entered for item	Index of offending itemnum, item parameters
11	The process name cannot be represented using the desired syntax	Index of offending itemnum, item parameters

**NOTE** The process aborts if the *error1* parameter address is illegal.

If an error condition is detected while processing an information request, the index of the <code>itemnum</code>, where the offending option was located, is stored in <code>error2</code>.

Table 9-2. PROCINFO Itemnum/Item Values

Itemnum	Mnemonic	Item Description
1	I16	Process identification number (PIN) of calling process
2	I16	Process identification number (PIN) of the parent of the process specified by pin.
		If the calling process is executing in privileged mode, requests for information are honored for any process. Otherwise, requests are honored as follows:
		1. Complete information is returned for children of the calling process.
		2. Information returned for descendants below children (grandchildren, great-grandchildren, and so on) and processes directly above the calling process is limited to <code>itemnums</code> 2 through 7, 10, and 12 only. Process handling capability is required for any user mode call unless the calling process is requesting information about itself.

Chapter 9 579

**Table 9-2. PROCINFO Itemnum/Item Values** 

Itemnum	Mnemonic	Item Description
3	I16	Number of children of the process specified by pin.
		If the calling process is executing in privileged mode, requests for information are honored for any process. Otherwise, requests are honored as follows:
		1. Complete information is returned for children of the calling process.
		2. Information returned for descendants below children (grandchildren, great-grandchildren, and so on) and processes directly above the calling process is limited to <code>itemnums</code> 2 through 7, 10, and 12 only. Process handling capability is required for any user mode call unless the calling process is requesting information about itself.
4	I16	Number of descendants (children, grandchildren, and so on) of the process specified by pin.
		If the calling process is executing in privileged mode, requests for information are honored for any process. Otherwise, requests are honored as follows:
		1. Complete information is returned for children of the calling process.
		2. Information returned for descendants below children (grandchildren, great-grandchildren, and so on) and processes directly above the calling process is limited to <code>itemnums</code> 2 through 7, 10, and 12 only. Process handling capability is required for any user mode call unless the calling process is requesting information about itself.
5	I16	Number of generations (number of levels in the process tree substructure), including itself, of the process specified by pin.
		If the calling process is executing in privileged mode, requests for information are honored for any process. Otherwise, requests are honored as follows:
		1. Complete information is returned for children of the calling process.
		2. Information returned for descendants below children (grandchildren, great-grandchildren, and so on) and processes directly above the calling process is limited to <code>itemnums</code> 2 through 7, 10, and 12 only. Process handling capability is required for any user mode call unless the calling process is requesting information about itself.

**Table 9-2. PROCINFO Itemnum/Item Values** 

Itemnum	Mnemonic	Item Description
6	I16A	Process identification numbers (PINs) of all children of the process specified by pin.
		A variable number of PINs are returned; <code>item</code> must be a 16-bit signed integer array. The first element of the array must be set by the calling process to indicate the array size. The array size should include the array size element (for example, for four PINs, the first entry that contains the array size should be 5). PINs are stored into the array, one PIN per element, starting with the second element and continuing until the array is filled or all PINs are returned. If the array is not filled, the remaining unused elements are padded with zeros.
		If the calling process is executing in privileged mode, requests for information are honored for any process. Otherwise, requests are honored as follows:
		1. Complete information is returned for children of the calling process.
		2. Information returned for descendants below children (grandchildren, great-grandchildren, and so on) and processes directly above the calling process is limited to <code>itemnums</code> 2 through 7, 10, and 12 only. Process handling capability is required for any user mode call unless the calling process is requesting information about itself.
7	I16A	Process identification numbers (PINs) of all descendants below children, grandchildren, and so on) of the process specified by pin.
		A variable number of PINs are returned; <code>item</code> must be a 16-bit signed integer array. The first element of the array must be set by the calling process to indicate the array size. The array size should include the array size element (for example, for four PINs, the first entry that contains the array size should be 5). PINs are stored into the array, one PIN per element, starting with the second element and continuing until the array is filled or all PINs are returned. If the array is not filled, the remaining unused elements are padded with zeros.
		If the calling process is executing in privileged mode, requests for information are honored for any process. Otherwise, requests are honored as follows:
		1. Complete information is returned for children of the calling process.
		2. Information returned for descendants below children (grandchildren, great-grandchildren, and so on) and processes directly above the calling process is limited to <code>itemnums</code> 2 through 7, 10, and 12 only. Process handling capability is required for any user mode call unless the calling process is requesting information about itself.
8	I16	Priority number in the master queue of the process specified by $pin$ (same as Bits (0:16) returned by GETPROCINFO intrinsic).
9	I16	State and activation information of the process specified by pin (same as Bits (16:16) returned by GETPROCINFO intrinsic).

Chapter 9 581

**Table 9-2. PROCINFO Itemnum/Item Values** 

Itemnum	Mnemonic	Item Description
10	CA	Program name that the process specified by pin is currently executing.
		The character array for the program name must be a minimum of 28 bytes long. The name is returned in the form <code>file.group.account</code> , where <code>file</code> is the local file name, <code>group</code> is the group name, and <code>account</code> is the account name of the file containing the program that the specified process is currently executing. The name is returned left-justified with the unused locations filled with blanks.
		If the calling process is executing in privileged mode, requests for information are honored for any process. Otherwise, requests are honored as follows:
		1. Complete information is returned for children of the calling process.
		2. Information returned for descendants below children (grandchildren, great-grandchildren and so on) and processes directly above the calling process is limited to <code>itemnums</code> 2 through 7, 10, and 12 only. Process handling capability is required for any user mode call unless the calling process is requesting information about itself.
12		Returns a null-terminated HFS-syntax absolute pathname that the process specified by pin is currently executing.
		On input, the first four bytes of the buffer are interpreted as a signed integer specifying the maximum buffer size in bytes. The maximum buffer size does not include the four bytes used to represent the size.
		On output, the first four bytes of the buffer represent the pathname length excluding the null-terminator as a signed integer. The pathname is returned in the bytes following the pathname length. Bytes beyond the null-terminator should be considered undefined.
		If the maximum buffer length is not correct on input, variables allocated near the buffer can be overwritten, or an error occurs. If the process name is not expressed using HFS syntax, an error is returned in the first four bytes of the buffer.
		If the calling process is executing in privilege mode, requests for information are honored for any process. Otherwise, requests are honored as follows:
		Complete information is returned for children of the calling process itself.
		2. Information returned for descendants below children (grandchildren, great-grandchildren, and so on) and processes directly above the calling process is limited to <code>itemnums</code> 2 through 7, 10, and 12 only. Process handling capability is required for any user mode call unless the calling process is requesting information about itself.

# **Condition Codes**

CCE (2) Request granted. Error1 and error2 return zero.

CCG (0) Not returned.

CCL (1) Request denied. Error codes set and returned in error1 and error2.

# **Related Information**

Manual Process Management Programmer's Guide

Chapter 9 583

# **PROCTIME**

NM and CM callable.

Returns the accumulated CPU time for a process.

# **Syntax**

I32

time:=PROCTIME;

## **Functional Return**

time 32-bit signed integer (assigned functional return)

Returns the number of milliseconds that the process has been running.

# **Related Information**

Commands REPORT

Manual Process Management Programmer's Guide

# **PUTJCW**

NM and CM callable.

Assigns the value of a particular job control word (JCW) in the job control word table.

# **Syntax**

```
CA U16 I16 PUTJCW(jcwname,jcwvalue,jcwstatus);
```

## **Parameters**

jcwname	character array (required)
	Passes the name of the JCW. This array can contain up to 255 characters, beginning with a letter and ending with a nonalphanumeric character, such as a blank. An @ causes all executing JCWs to be set to $jcwvalue$ .
jcwvalue	16-bit unsigned integer by reference (required)
	Passes the value of the JCW.
jcwstatus	16-bit signed integer by reference (required)

Returns the execution status:

Value	Meaning
0	Successful
1	Error, jcwname greater than 255 characters
2	Error, jcwname does not start with an alpha character
3	Error, JCW table overflow (no JCW with this name exists in table and unable to create new entry)
4	Error, jcwname cannot be a valid JCW value
5	Error, cannot assign a value to a system-reserved JCW, or a read-only variable
6	Warning, standard variable reclassified as a JCW
7	Error, cannot reclassify predefined variable

# **Operation Notes**

If a JCW of the same name already exists in the table, only its value is entered. If no entry exists for this name, an entry is created and its value is entered.

There are three types of JCWs in the system:

- User-defined
- · System-defined

Chapter 9 585

# Command Definitions (MAIL-PUTJCW) **PUTJCW**

## System-reserved

An attempt to assign a value to a system-reserved JCW results in an error. The system-reserved JCWs are:

- HPDATE
- HPDAY
- HPHOUR
- HPMONTH
- HPMINUTE
- HPYEAR

# **Related Information**

Intrinsics FINDJCW, GETJCW, SETJCW

Commands SETJCW, SHOWJCW

Manuals Interprocess Communication Programmer's Guide and Command

Interpreter Access and Variables Programmer's Guide

# **10** Command Definitions (QUIT-ZSIZE)

This chapter continues the description of MPE/iX intrinsics, arranged alphabetically.

Throughout this chapter, paragraphs beginning with the following acronyms should be interpreted as follows:

(NM) For use in native mode programming only.

(CM) For use in compatibility mode programming only.

(KSAM) For use with KSAM files only.

(ASC) For use with asynchronous serial communications only.

(SPL) For use with SPL programming language only.

# **QUIT**

NM and CM callable.

Aborts the calling process.

# **Syntax**

```
I16V
QUIT(num);
```

#### **Parameters**

num

#### 16-bit signed integer by value (required)

Passes any integer value in the range -32767 to 32768. When executed, num is output as part of the abort message, as follows:

```
ABORT: PIN = pin: by QUIT; PARM = num
PROGRAM TERMINATED IN AN ERROR STATE
```

# **Operation Notes**

Aborts the calling process by:

- Transmitting an abort message to the list device of the calling process.
- Setting the job/session job control word (JCW) to indicate that the program terminated in an error state.
- Deleting the calling process and all of its descendants. All resources held by the deleted processes are released. Any remaining files opened by the deleted processes are closed and assigned the same disposition they had when opened.

In batch jobs, not using the CONTINUE command results in job termination.

This intrinsic affects the system job control word (JCW).

#### **Related Information**

Manual

Process Management Programmer's Guide

# **QUITPROG**

NM and CM callable.

Aborts the entire user process structure.

## **Syntax**

```
I16V
QUITPROG(num);
```

#### **Parameters**

num

#### 16-bit signed integer by value (required)

Passes any integer value in the range 0..16383. When executed, *num* is output as part of the abort message.

# **Operation Notes**

Aborts the entire user process structure (all children of the job/session main process) by:

- Transmitting an abort message to the list device of the job/session main process.
- Setting the job/session job control word (JCW) to indicate that the program terminated in an error state.
- Deleting all descendants of the job/session main process (the entire user program structure). All resources held by the deleted processes are released. Any remaining files opened by the deleted processes are closed and assigned the same disposition they had when opened.

In batch jobs, not using the CONTINUE command terminates the job.

This intrinsic affects the system job control word (JCW).

#### **Related Information**

Manual Process Management Programmer's Guide

#### **READ**

NM and CM callable.

Reads an ASCII string from \$STDIN into an array.

## **Syntax**

#### **Functional Return**

16-bit signed integer (assigned functional return)

The length of the ASCII string that was read. If msglength is positive, the length specified is in half words; if negative, the length specified is in bytes.

#### **Parameters**

message character array (required)

Returns the ASCII characters that were read.

msqlength 16-bit signed integer by value (required)

Returns the length of <code>message</code>. If <code>msglength</code> is positive, it specifies the length in half words; if negative, it specifies the length in bytes. When the record is read, the first <code>msglength</code> characters are input. If <code>msglength</code> is <code>>= record size</code> of <code>message</code>, the entire record is transmitted.

NOTE

Passing a value >message can cause user data corruption or a CCL (1) bounds violation if the system could be corrupted by the call.

# **Operation Notes**

Reads an ASCII string from \$STDIN into an array. This is similar to calling the FREAD intrinsic against the file \$STDIN. This intrinsic is limited; full capability of the file system is not available. For example, FILE commands are not allowed and some file intrinsics cannot be used because the filenum parameter, obtained from the FOPEN/HPFOPEN intrinsic, is not normally available to users of the READ intrinsic.

Basic line editing, such as cancellation of lines and backspacing, are performed automatically by the I/O driver. If the input device is a terminal in full-duplex mode with the ECHO facility on, or if the terminal is in half-duplex mode, the characters read are printed.

READ interprets the following to be end-of-file (EOF) markers when they begin in the fist column of a record:

- For sessions, a colon (:).
- For jobs, a colon (:) or the actual EOF.

When one of these indicators are encountered, CCG (0) is returned and no transfer occurs. If \$STDIN is redirected, only the file's actual EOF is interpreted as the valid EOF indicator.

#### **Condition Codes**

CCE (2)	Request granted.
---------	------------------

- CCG (0) Request granted. A record with a colon in the first column, signaling the end-of-data or a hardware end-of-file, was encountered.
- CCL (1) Request denied. A physical I/O error occurred. Further error analysis through the FCHECK intrinsic is not possible.

## **Related Information**

Manual Accessing Files Programmer's Guide

#### READX

NM and CM callable.

Reads an ASCII string from \$STDINX into an array.

## **Syntax**

#### **Functional Return**

16-bit signed integer (assigned functional return)

The length of the ASCII string that was read. If msglength is positive, the length specified is in half words; if negative, the length specified is in bytes.

#### **Parameters**

message character array (required)

Returns the ASCII characters that were read.

msqlength 16-bit signed integer by value (required)

Returns the length of <code>message</code>. If <code>msglength</code> is positive, it specifies the length in half words; if negative, it specifies the length in bytes. When the record is read, the first <code>msglength</code> characters are input. If <code>msglength</code> is <code>>= record size</code> of <code>message</code>, the entire record is transmitted.

NOTE

Passing a value >message can cause user data corruption or a CCL (1) bounds violation if the system could be corrupted by the call.

# **Operation Notes**

The READX intrinsic reads an ASCII string from \$STDINX into an array. This is similar to calling the FREAD intrinsic against the file \$STDINX. However, the READX intrinsic is limited in its usefulness in that the full capability of the file system is not available to you. For example, FILE commands are not allowed. Also, you cannot use certain file intrinsics because the filenum parameter, obtained from either the FOPEN/HPFOPEN intrinsic, is not normally available to users of the READX intrinsic.

Basic line editing, such as cancellation of lines and backspacing, are performed automatically by the I/O driver. If the input device is a terminal in full-duplex mode with the ECHO facility on, or if the terminal is in half-duplex mode, the characters read are printed.

READX interprets EOD, EOF, or in a job, EOJ, JOB, or DATA as an end-of-file indicator.

If \$STDIN is redirected, only the file's actual EOF is interpreted as the valid EOF indicator.

# **Condition Codes**

CCE (2)	Request granted.
CCG (0)	An EOD, EOF, or in a job, EOJ, JOB, or DATA command was encountered.
CCL (1)	Request denied. A physical I/O error occurred. Further error analysis through the FCHECK intrinsic is not possible.

## **Related Information**

Manual Accessing Files Programmer's Guide

# **RECEIVEMAIL**

NM and CM callable.

Receives mail from another process. Process handling (PH) capability is required.

# **Syntax**

```
U16 I16V UDS U16V mailstatus:=RECEIVEMAIL(pin,location,waitflag);
```

## **Functional Return**

mailstatus 16-bit unsigned integer (assigned functional return)

Returns one of the following values:

Value	Meaning
0	Mailbox empty and waitflag bit (15:1)=0.
1	No message collected, the mailbox contained outgoing mail from the receiving process.
2	Message collected successfully.
3	Error occurred because an invalid $pin$ was specified or a bounds check failed.
4	Request denied, waitflag specified that the receiving process wait for mail if the mailbox is empty, but the other process sharing the mailbox is already suspended, waiting for mail. If both processes were suspended, neither could activate the other, and they may be deadlocked.

## **Parameters**

pin	16-bit signed integer by value (required)		
	-	nding the mail. If you specify a child process, pin is the ication number (PIN) of that process. If you specify a parent zero.	
location	user-defined structure (required)		
	The buffer where the message is written.		
waitflag	16-bit unsigned integer by value (required)		
	The action to be taken if the mailbox is empty. This is determined by the setting of bit (15:1), which has the following settings:		
	Value	Meaning	
	0	Return immediately to the calling process.	

1 Wait until incoming mail is ready for collection.

# **Operation Notes**

The RECEIVEMAIL intrinsic lets a process collect mail transmitted to it by its parent or a child. If the mailbox for the receiving process is empty, the action taken depends on the <code>waitflag</code> parameter specified in the <code>RECEIVEMAIL</code> intrinsic call. If the mailbox is currently in use by another process, <code>RECEIVEMAIL</code> waits until the mailbox is free before accessing it.

#### **Condition Codes**

- CCE (2) Request granted. The mail was collected (value 2 is returned to mailstatus) or the mail was not collected because the mailbox contained outgoing mail from the receiving process (value 1 is returned to mailstatus).
- CCG (0) Request denied. An illegal pin parameter (value 3 is returned to mailstatus).
- CCL (1) Request denied. The <code>location</code> parameter does not allow write access on the stack address (value 3 is returned to <code>mailstatus</code>) or because both sending and receiving processes are waiting for incoming mail, causing a deadlock (value 4 is returned to <code>mailstatus</code>).

#### **Related Information**

Manual Interprocess Communication Programmer's Guide

## RESETCONTROL

NM and CM callable.

Reenables the subsystem break trap which allows a process to accept other subsystem break signals.

## **Syntax**

RESETCONTROL;

# **Operation Notes**

RESETCONTROL must be called to reenable the subsystem break trap after a user-written subsystem break trap handler, previously armed by XCONTRAP, has been invoked. It is recommended that RESETCONTROL be called from outside the user-written trap handler to eliminate recursive trap handler calls, due to multiple subsystem break signals.

## **Condition Codes**

CCE (2) Request granted.

CCG (0) Not returned.

CCL (1) Request denied. The trap handling procedure was not invoked or was not

armed by a call to XCONTRAP.

## **Related Information**

Intrinsics FCONTROL, FDEVICECONTROL, XCONTRAP

Manual Trap Handling Programmer's Guide

# **RESETDUMP**

NM and CM callable.

Disables the abort stack analysis facility. Only the current process is affected.

# **Syntax**

RESETDUMP;

# **Condition Codes**

CCE (2) Request granted.

CCG (0) The abort stack analysis facility was disabled prior to the RESETDUMP call

and remains disabled.

CCL (1) Not returned.

# **Related Information**

Intrinsics HPRESETDUMP, HPSETDUMP, SETDUMP

Commands RESETDUMP

Manual MPE/iX System Debug Reference Manual

## **SEARCH**

NM and CM callable (differences noted below).

Searches a specially-formatted array for a specified entry or name.

## **Syntax**

#### **Functional Return**

entrynum 16-bit signed integer (assigned functional return)

Returns the entry number of the name in dictionary that matches buffer. If the name specified in buffer is not found, a zero is returned.

#### **Parameters**

buffer	character array (required)
	Passes the name for which the search is to be performed.
length	16-bit signed integer by value (required)
	Passes the length, in characters, of the array buffer.
dictionary	character array (required)
	Passes the name of the specially formatted array that is to be searched for buffer.
definition	(NM) 32-bit address (optional)
	(CM) 16-bit address (optional)
	Returns the address of the command entry definition in dictionary.

# **Operation Notes**

The SEARCH intrinsic requires a specially formatted array of sequential entries. Each entry in the array is formatted in the following way:

byte 1	An integer that specifies the length (in bytes) of the entire entry. (The length includes this byte.)
byte 2	An integer that specifies the length (in bytes) of the name.
bytes 3 +	A string containing the name. (This name and the name length are checked against the search string for a match.)
bytes x +	An optional string containing a user-defined definition.

The last entry in the array is a zero, specifying the end of the array as an entry of zero length. The following model creates an array to expand abbreviated input (name) to its appropriate command (definition).

```
5,1,"I","IN",
6,1,"O","OUT",
7,1,"S","SKIP",
7,1,"E","EXIT",
0;
```

In this model, the first entry specifies that the entry's length is five bytes. The name ("I") is one byte and its definition is "IN". A 1 is returned in the <code>entrynum</code> signifying that the matching name was the first entry in the array. (If no matching entry is found, a 0 is returned.) The address of the definition, if specified, is returned in <code>definition</code> of the <code>SEARCH</code> intrinsic call.

Because a search is linear, the most frequently used names should appear at the beginning of the array to ensure efficient searching.

## **Related Information**

Intrinsics MYCOMMAND

## **SENDMAIL**

NM and CM callable.

Sends mail to another process. Process handling (PH) capability is required.

# **Syntax**

#### **Functional Return**

## mailstatus 16-bit unsigned integer (assigned functional return)

Returns one of the following values:

Value	Meaning
0	Mail transmitted successfully and mailbox contained no previous mail.
1	Mail was transmitted successfully and mailbox contained mail sent previously that was overwritten by the new mail, or contained previous incoming/outgoing mail that was cleared.
2	Mail not transmitted successfully; mailbox contained incoming mail to be collected by the sending process (regardless of the waitflag setting).
3	Error occurred; an illegal $pin$ parameter was specified or a bounds check failed.
4	Illegal wait request; produces a deadlock.
5	Request denied; <code>length</code> exceeded the maximum mailbox size allowed by the system.
6	Request denied; storage resources for the mail data segment were not available.

## **Parameters**

## pin 16-bit signed integer by value (required)

The process to receive the mail. If you specify a child process, pin is the process identification number (PIN) of that process. If a parent process is specified, pin is zero.

#### length 16-bit signed integer by value (required)

The length of the message, in half words, transmitted from the stack of the sending process. If 0 is specified, the mailbox is emptied of any incoming or

outgoing mail.

location user-defined structure (required)

The buffer containing the message.

waitflag 16-bit unsigned integer by value (required)

Action to be taken if the mailbox contains previously sent mail, as

specified in bit (15:1):

Bits	Value/Meaning
0	Cancel (overwrite) any mail sent previously with the current mail.
1	Wait until the receiving process collects the previous mail before sending current mail.

# **Operation Notes**

If the receiving process mailbox contains an uncollected message from the calling process, the action taken depends on the <code>waitflag</code> parameter specified in the <code>SENDMAIL</code> call. If the mailbox currently is being used by another process, <code>SENDMAIL</code> waits until the mailbox is free and then sends the mail.

## **Condition Codes**

CCE (2)	Request granted. The mail was sent (value 0 or 1 is returned to
	mailstatus), or the mail was not sent because the mailbox contained
	incoming mail to be collected by the sending process (value 2 is returned to
	mailstatus).

- CCG (0) Request denied. An illegal <code>length</code> parameter (value 5 is returned to <code>mailstatus</code>), an illegal <code>pin</code> parameter was specified (value 3 is returned to <code>mailstatus</code>), or storage for the mail data segment was not available (value 6 is returned to <code>mailstatus</code>).
- CCL (1) Request denied. The <code>length</code> or <code>location</code> parameter does not allow write access on the stack address (value 3 is returned to <code>mailstatus</code>), or both processes are waiting to send mail (value 4 is returned to <code>mailstatus</code>).

#### **Related Information**

Manual Interprocess Communication Programmer's Guide

#### **SETDUMP**

NM and CM callable.

Arms a call to the system debugger from a process abort.

## **Syntax**

```
I16V
SETDUMP(flags);
```

#### **Parameters**

flags

#### 16-bit unsigned integer (required)

This parameter is for backward compatibility with MPE V/E systems only. Any value passed in this parameter is ignored, but a full stack trace is always generated.

# **Operation Notes**

If the process aborts, Debug is called with a command string that results in a full stack trace of the CM and NM data stacks and a dump of the NM registers. This output is sent to the standard list device.

If the process that aborts is being run from a job, the process terminates after the stack trace and register dump are performed. If the process is being run from a session, after the stack trace and register dump have completed, Debug stops to accept interactive commands with I/O performed at the user terminal, provided the following conditions are met:

- The abort did not occur while in system code.
- The process entered the abort code through a native mode interrupt (typically caused by arithmetic and code-related traps).

When Debug accepts interactive input, the user is free to enter any Debug command. The user may choose to resume the process or have it terminate.

If the abort is from a stack overflow, the command list is ignored, and a stack trace is sent to the standard list device, and the process terminates. No interactive debugging is allowed.

The HPSETDUMP intrinsic is a more flexible version of this intrinsic.

## **Condition Codes**

CCE (2)	Request granted.
---------	------------------

CCG (0) Request denied. The abort stack analysis facility was already enabled

before the SETDUMP call.

CCL (1) Not returned.

# **Related Information**

Intrinsics HPRESETDUMP, HPSETDUMP, RESETDUMP, STACKDUMP

Commands SETDUMP

Manual MPE/iX System Debug Reference Manual

## **SETJCW**

NM and CM callable.

Sets bits in the system job control word (JCW).

## **Syntax**

```
U16V
SETJCW(jcword);
```

#### **Parameters**

jcword

#### 16-bit unsigned integer by value (required)

The user-defined bit contents of the system JCW for interprocess communication.

Bits	Value/Meaning
0:1	Reserved for the operating system
	If (0:1)=1, the system outputs the following message when the program terminates, either normally or due to an

```
PROGRAM TERMINATED IN ERROR STATE (CIERR 976)
```

In batch mode, the job is terminated unless the CONTINUE command is used. If JCW is set to exactly %140000 (bits (0:1)=1 and (1:1)=1 only), the CIERR 976 message is replaced by:

```
PROGRAM ABORTED PER USER REQUEST (CIERR 989)
```

1:15 Used for any purpose.

error:

# **Related Information**

Intrinsics FINDJCW, GETJCW, PUTJCW

Commands SETJCW, SHOWJCW

Manuals Interprocess Communication Programmer's Guide, Command Interpreter

Access and Variables Programmer's Guide, and MPE/iX Commands

Reference Manual.

#### **SORTEND**

NM and CM callable.

Closes the scratch file and restores the data stack to its original state.

## **Syntax**

SORTEND;

# **Operation Notes**

Signals the beginning of the SORT program if the SORTOUTPUT intrinsic is not called.

Required if SORTINIT is called. Call SORTEND either after all calls to the output file are completed by the SORTINIT intrinsic, or after all calls to the SORTOUTPUT intrinsic are completed.

**NOTE** If you are coding a CM application, you must call SORTEND in the same routine

in which you call the  ${\tt SORTINIT}$  intrinsic. This is not the case when you code an NM application.

#### **Condition Codes**

- CCE (2) Request granted. No error occurred during the SORT program. The value of the failure parameter of the SORTINIT intrinsic is set to false.
- CCG (0) Not returned.
- CCL (1) Request denied. An error occurred during the SORT program. The value of the failure parameter of the SORTINIT intrinsic is set to true.

#### **Related Information**

Intrinsics HPSORT, HPMERGE

Manual SORT-MERGE/XL Programmer's Guide

## **SORTERRORMESS**

NM and CM callable.

Retrieves and prints a message if a fatal error occurs during the SORT program.

# **Syntax**

I16V CA I16
SORTERRORMESS(errorcode, message, length);

#### **Parameters**

errorcode 16-bit signed integer by value

Returns the error number from SORTINIT in the errorparm parameter.

message character array

Returns the text of the error message. This parameter must be at least 80

characters long.

length 16-bit signed integer

Returns the length of the message parameter.

## **Related Information**

Intrinsics HPSORT, HPMERGE

Manual SORT-MERGE/XL Programmer's Guide

## **SORTINIT**

NM and CM callable.

Initiates the SORT program.

# **Syntax**

```
I16A
                   I16A
                            I16V
SORTINIT(inputfiles, outputfiles, outputoption,
          I16V
                  I32V
                         I16V I16A
        reclength, numrecs, numkeys, keys,
        I16A
                PROC
                        PROC
                                 I16A
        altseq, keycompare, errorproc, statistics,
                I16 I16
                                   I16A
        failure,errorparm,spaceallocation,charseq);
```

#### **Parameters**

#### inputfiles 16-bit signed integer array (optional)

Passes the file identification numbers of the input files to be sorted. The last element of this array should be set to zero. If the files are opened with either the NOBUF or MR (multirecord) access option (aoption), the SORT program performs the buffering and blocking/deblocking. \$NULL is not a valid input file.

#### outputfiles 16-bit signed integer array (optional)

Passes the file identification number of the output file. The second array element must be a zero, indicating the end of the array. If the files are opened with either the NOBUF or MR (multirecord) access option (aoption), the SORT program performs the buffering and blocking/deblocking.

#### outputoption 16-bit signed integer by value (optional)

Passes a value that determines the format of the output records:

Value	Meaning
0	Output record is the same as the input record (default).
1	Output record is a 32-bit integer whose value is the logical (relative) record number of the record.
2	Output record contains only the key fields, concatenated together with the major keys on the left, followed by the remaining keys.
3	Output record is the logical record number followed by the key fields. $ \\$

#### reclength 16-bit signed integer by value (optional)

Passes the maximum length of a record in characters. If you do not specify reclength, the record length is taken from the first file specified in the inputfiles parameter. If this parameter is not specified, the inputfiles parameter must be specified.

#### numrecs 32-bit signed integer by value (optional)

Passes the upper bound to the number of records to be sorted. If *numrecs* is not specified (or if all input files are not on the disk), the value of 10,000 (32-bit integer) is used. Otherwise, the value of this parameter is derived from the file label (the end of file number of the input files).

# numkeys 16-bit signed integer by value (optional)

Passes the number of keys used during the comparison of records. This parameter can be >= 1. If the <code>numkeys</code> parameter is specified, the <code>keys</code> parameter must be specified and the <code>keycompare</code> parameter cannot be specified. Together, <code>numkeys</code> and <code>keys</code> describe the way records are sorted.

## keys 16-bit integer array (optional)

Passes information about the keys used during comparison of records. If you specify the *keys* parameter, you must specify the *numkeys* parameter and must not specify *keycompare*. Together, *keys* and *numkeys* describe the way records are merged.

The first element gives the position of the first character of the key within the record. The second element gives the number of characters in the key. Bits (0:8) of the third element give the ordering sequence of the records (0 for ascending, 1 for descending). Bits (8:8) of the third element indicate the type of data according to the following convention:

Value	Meaning
0	8-bit unsigned integer
1	Twos complement (including 16-bit and 32-bit signed integer)
2	Floating-point (including real and long)
3	Packed decimal
4	Display trailing sign
5	Packed decimal with even number of digits
6	Display leading sign
7	Display leading sign separate
8	Display trailing sign separate
9	Character (using the collating sequence of charseq)
11	Short floating-point decimal
12	Floating-point decimal

			et be maintained throughout the SORT ter the SORTEND intrinsic has been called.	
altseq	16-bit signe	16-bit signed integer array (optional)		
	Passes an alternate collating sequence. Bits (0:8) of the first element are specified according to the following table, where the sequence comprises the columns and the data comprises the rows:			
excess space	above nonumbe	r table—>		
	ASCII	EBCDIC	ALTSEQ	
ASCII	chr(255)	chr(2)	chr(0)	
EBCDIC	chr(1)	chr(255)	undefined	
		Bits (8:8) of the first element specify one less than the total number of characters in the collating sequence (in this instance, chr(255) or %377).		
	The remaining array elements comprise the actual collating sequer responsible for the particular SORT operation.			
keycompare	procedure (	(reserved)		
	Do not specif	Do not specify this parameter, but maintain parameter position.		
errorproc	rorproc procedure (reserved)			
	Do not specif	Do not specify this parameter, but maintain parameter position.		
statistics	16-bit signed integer array (optional)			
	Returns information on the SORT operation, as follows:			
	Value	Meaning		
	1, 2	Number of record	ds sorted (32-bit integer)	
	3	Number of inter	nediate passes	
	4	Space available f	For sorting	
	5, 6	Number of comp	arisons (32-bit integer)	
	7,8	Number of scrate	ch file I/Os (32-bit integer)	
	9,10	CPU time used i	n milliseconds (32-bit integer)	
	11,12	Elapsed time in	milliseconds (32-bit integer)	
failure	16-bit signe	16-bit signed integer (optional)		
	value (0). Th		al error occurs; otherwise returns a false ach call to SORTINPUT and SORTOUTPUT. on codes.	
errorparm	16-bit signe	d integer (optiona	ıl)	
	Returns the	SORTLIB error nun	nber if an error occurs. Use the	

SORTERRORMESS intrinsic to obtain the error message text.

spaceallocation 16-bit signed integer (reserved)

Do not specify this parameter, but maintain parameter position.

charseq 16-bit signed integer array (optional)

Passes language information in a two-element array. Set the first element to 1. Set the second element to the language ID number of the native language whose collating sequence is to be used to sort keys of type 9 (character).

## **Condition Codes**

CCE (2) Request granted. No error occurred during the SORT program. The value of the failure parameter of the SORTINIT intrinsic is set to false.

CCG (0) Not returned.

CCL (1) Request denied. An error occurred during the SORT program. The value of the failure parameter of the SORTINIT intrinsic is set to true.

#### **Related Information**

Intrinsics HPSORT, HPMERGE

Manual SORT-MERGE/XL Programmer's Guide

## **SORTINPUT**

NM and CM callable.

Provides an alternative method of specifying how records are supplied to the SORT program.

## **Syntax**

```
CA I16V SORTINPUT(record, length);
```

#### **Parameters**

record 16-bit character array

Passes the next input data record.

length 16-bit signed integer

Passes the length of the *record* parameter value. This value should be long enough to contain all specified keys, but not longer than the record size specified in the *reclen* parameter of the SORTINIT intrinsic.

# **Operation Notes**

Use this intrinsic only if the <code>inputfiles</code> parameter in a call to the <code>SORTINIT</code> intrinsic was not used. <code>SORTINPUT</code> passes the input records, one at a time, to the <code>SORT</code> program. A call to <code>SORTINPUT</code> follows a call to <code>SORTINIT</code> and precedes all calls to the <code>SORTOUTPUT</code> and <code>SORTEND</code> intrinsics.

NOTE	If you are coding a CM application, you must call SORTEND in the same
	routine in which you call the SORTINIT intrinsic. This is not the case when
	you code an NM application.

#### **Condition Codes**

CCE (2) Request granted. No error occurred during the SORT pr	rogram.
---	---------

CCG (0) Not returned.

CCL (1) Request denied. An error occurred during the SORT program.

## **Related Information**

Intrinsics HPSORT, HPMERGE

Manual SORT-MERGE/XL Programmer's Guide

#### SORTOUTPUT

NM and CM callable.

Provides an alternative method of specifying how records are output from the SORT program.

## **Syntax**

```
CA I16 SORTOUTPUT(record,length);
```

#### **Parameters**

record 16-bit character array

Returns the next output record. The format of this record is specified in

the outputoption parameter of the SORTINIT intrinsic.

length 16-bit signed integer

Returns the length of the record parameter value. When no more records

remain, the value of this parameter is set to -1.

# **Operation Notes**

SORTOUTPUT signals the beginning of the SORT program and receives each output record from the SORT program into an array specified by the record parameter. SORTOUTPUT signals the end of the input process if SORTINPUT intrinsic is called. Use SORTOUTPUT only if the outputfiles parameter in a call to the SORTINIT intrinsic is not specified. If SORTINPUT is called, then SORTOUTPUT is called only after SORTINPUT has passed all records. A call to SORTOUTPUT always precedes a call to the SORTEND intrinsic.

NOTE	If you are coding a CM application, you must call SORTEND in the same
	routine in which you call the SORTINIT intrinsic. This is not the case when
	you code an NM application.

#### **Condition Codes**

CCE (2) Request granted. No error occurred during the SORT program.

CCG (0) Not returned.

CCL (1) Request denied. An error occurred during the SORT program.

#### **Related Information**

Intrinsics HPSORT, HPMERGE

Manual SORT-MERGE/XL Programmer's Guide

# **SORTSTAT**

NM and CM callable.

Prints the SORT program statistics on \$STDLIST. Call SORTSTAT after you have called the SORTEND intrinsic.

# **Syntax**

I16A
SORTSTAT(statistics);

#### **Parameters**

statistics 16-

16-bit signed integer array

Returns MERGE program statistics, such as the number of records, the number of intermediate passes, the space available in words, the number of compares, the number of scratch file I/O operations, the CPU time in minutes, and the elapsed time in minutes.

#### **Related Information**

Intrinsics HPSORT, HPMERGE

Manual SORT-MERGE/XL Programmer's Guide

# **SORTTITLE**

NM and CM callable.

Prints the version number and title of the SORTLIB segment on \$STDLIST.

# **Syntax**

SORTTITLE;

# **Operation Notes**

SORTTITLE prints the date and time from the DATELINE intrinsic. SORTTITLE can be called any time after the system intrinsics are declared.

# **Related Information**

Intrinsics HPSORT, HPMERGE

Manual SORT-MERGE/XL Programmer's Guide

#### **STACKDUMP**

NM and CM callable (differences noted below).

Calls the system debugger to send a stack trace to \$STDLIST or to the file specified in the formaldesig parameter. Control then returns to the calling procedure.

(NM and CM)

# **Syntax**

```
I16V
                               I16V I32
               CA
   STACKDUMP(formaldesig,idnumber,flags,selec);
(CM: SPL language only)
                        I16V
                               I16V I32
   STACKDUMP'(formaldesig,idnumber,flags,selec);
```

#### **Parameters**

formaldesig character array (optional)

Passes the file name of a new output file to be opened. The name is terminated by any nonalphanumeric character except a slash (/) or a period (.). The same restrictions for the formaldesig parameter in the FOPEN intrinsic apply to this parameter.

(CM: SPL language only) If the secondary entry point, STACKDUMP', is used, the first byte of formaldesig contains the file number that was successfully opened prior to the call to STACKDUMP'. In this case, the file is not closed before returning to the calling program. When a file number is passed, the record length must be between 64 bytes and 512 bytes and write access must be allowed for the file.

Default: Dump is sent to \$STDLIST.

idnumber 16-bit signed integer by value (optional)

> If the intrinsic fails due to a file system error, the file system specific error number of the failure is returned here. Any value passed into the intrinsic through this parameter is ignored.

16-bit unsigned integer by value (optional) flags

> This parameter is provided for compatibility with MPE V/E. If it is present, it is ignored and has no effect.

selec 32-bit integer array by reference (optional)

> This parameter is provided for compatibility with MPE V/E. If it is present in the intrinsic call, it is ignored and has no effect.

# **Condition Codes**

CCE (2) Request granted.

CCG (0) Request denied. An invalid address for the location of the formaldesig

parameter was detected.

CCL (1) Request denied. File system error occurred during opening, writing to, or

closing the file. The file error number is returned in idnumber.

# **Related Information**

Intrinsics DEBUG, HPDEBUG, HPRESETDUMP, HPSETDUMP, SETDUMP

Commands SETDUMP

Manual MPE/iX System Debug Reference Manual

#### **STARTSESS**

NM and CM callable.

Initiates a session on the specified terminal. Programmatic sessions (PS) capability is required.

## **Syntax**

```
I16V CA I16 I32 I16A STARTSESS(ldev,logonstring,jsid,jsnum,jsstatus);
```

#### **Parameters**

#### 1dev 16-bit signed integer by value (required)

The logical device number of the target terminal (the terminal on which the session is to be created). The target terminal must be a real physical device, free and available to the system, job-accepting, and hardwired. In addition, the target terminal must be configured as TYPE 16, and SUBTYPE 0 or SUBTYPE 4.

The target terminal must be set to the configured baud rate, since there is no baud rate sensing by STARTSESS.

## logonstring character array (required)

Passes the logon string required to initiate the session on the terminal specified by *1dev*. The first characters in the string should be the session name, if specified, or the user name if no session name is assigned.

Passwords must be supplied in *logonstring*. (There is no prompting for passwords on the target terminal.) If passwords are required but not supplied in *logonstring*, STARTSESS fails.

You must place a carriage-return character (%15) in the element following the last valid character of <code>logonstring</code>.

The *logonstring* parameter is a superset of the HELLO command syntax and includes a new option, nowait. The nowait option allows you to override the requirement of a **Return** key entered at the target terminal.

#### jsid 16-bit signed integer by reference (required)

Returns the value 1, indicating that <code>jsnum</code> is a session number.

#### jsnum 32-bit signed integer by reference (required)

Returns a number uniquely identifying the session that was created on the target terminal.

#### jsstatus 16-bit signed integer array (required)

Returns a two-element array containing status information. The second element is reserved for the operating system. The first element returns the

# status information.

Status Value	Meaning
0	Successful
1411	Logon failed due to IDD overflow
1412	Logon failed due to JMAT overflow
1424	Missing or invalid user name in logonstring
1426	Missing or invalid account name in logonstring
1431	Specified session user lacks interactive access (IA) capability
1436	No such group in the account
1437	No such account in the system
1438	No such user in the account
1439	User lacks a home group, and a group was not specified in <pre>logonstring</pre>
1444	Password required but not specified in logonstring
-1451	Ignored delimiter
-1452	Unknown parameter found in logonstring; ignored
-1458	Bad TERMTYPE specified in logonstring; default used
-1459	Invalid PRI specified in logonstring; default used
-1461	HIPRI then INPRI specified; INPRI used
-1462	INPRI too low; lowest valid INPRI used
-1463	INPRI too high; highest valid INPRI used
-1464	INPRI then HIPRI specified; HIPRI used
-1465	OUTCLASS specified; ignored
-1473	RESTART specified; ignored
-1479	Invalid time specified in <i>logonstring</i> ; no time limit is used
7000	The LDEV is out of range
7001	The LDEV must not be virtual
7002	The device specified by LDEV is not a terminal
7003	The LDEV is not free
7004	The LDEV is not job-accepting
7005	The LDEV is in diagnostic mode
7006	The LDEV terminal is down
7007	Down pending on LDEV

7008	ldev specified not a real device
7009	Caller requires programmatic sessions (PS) capability
7010	Semicolon (;) delimiter is missing
7011	The LDEV is not a valid integer
7012	The LDEV cannot be a negative number
7014	Session was aborted before logging on
7015	Logon failed because system is at its session limit
7016	Logon failed because the session's INPRI was <= system jobfence
7017	Logon failed because the system was unable to obtain a PCB entry for the system process
7018	Logon failed because the system was unable to obtain a DST entry for the session's data stack
7019	Logon failed because the system was unable to obtain a DST entry for the session's JIT
7020	Logon failed because the system was unable to obtain a DST entry for the session's JDT
7021	Logon failed because the system was unable to obtain a file DST entry
7022	Logon failed because the system was unable to obtain an entry for the session in the JPCNT table
7023	Logon failed because the system was unable to obtain the XDD entry for the output device
7024	Logon failed because the system was unable to obtain the XDD entry for the input device
7025	Unknown error occurred. This happens only in the case of an illegal call from one internal procedure to another internal procedure when passing the error number
7026	Unable to allocate \$STDIN, or logon failed because of a failure to open \$STDIN
7027	Unable to allocate $\mathtt{\$STDLIST},$ or logon failed because of a failure to open $\mathtt{\$STDLIST}$
7029	Logon failed because the session's account is out of CPU time
7030	Logon failed because the session's account is out of connect time
7032	Logon failed because account or user lacks IA capability
7033	Logon failed because the session's logon group is out of CPU time

	7034	Logon failed because the session's logon group is out of connect time
	7035	Logon string was not terminated with a carriage-return character (%15)
	7036	The LDEV has an invalid type and subtype for a programmatic session
	7039	Internal programmatic session error
	7040	Unable to allocate \$STDERR, or logon failed because of a failure to open \$STDERR
	7042	Group is not specified, and there is no default home group
NOTE	Interpreter e	ges with numbers in the 10000 range are generally Command rrors and should be looked up in the MPE/iX Error Message mes 1, 2 and 3.

# **Operation Notes**

The terminal on which the session is to be created must be available; no other user may be logged on. The target terminal is not speed-sensed, so it must be set at the configured baud rate.

When the session is created, nothing is printed to the terminal until you press the Return key on the selected terminal (unless you specify nowait). To override the need for a Return, you can enter the NOWAIT keyword parameter with the logon string when invoking the STARTSESS intrinsic. For example, passing the following logon string to STARTSESS starts a session and logon immediately without waiting for a Return:

MANAGER/password.SYS; NOWAIT

Never specify the NOWAIT option in the logon string without first ensuring that the target terminal is turned on and set at the default baud rate. If the target terminal is the system console and nowait is specified, then you must have system manager (SM) capability. All other valid terminals can be specified with only programmatic sessions (PS) capability.

#### **Related Information**

Manual Process Management Programmer's Guide

# **SUSPEND**

NM and CM callable.

Suspends a process. Process handling (PH) capability is required.

# **Syntax**

```
U16V I16V
SUSPEND(allow,rin);
```

#### **Parameters**

allow	16-bit unsigned integer by value (required)		
	Passes the anticipated source of the call and, later, reactivates the process as indicated by bits (14:1) and (15:1):		
Bits	Value/Meaning		
15:1	Parent activa	Parent activation bit:	
	0	Process does not expect to be activated by its parent	
	1	Process expects to be activated by its parent	
14:1	Child activation bit:		
	0	Process does not expect to be activated by one of its children	
	1	Process expects to be activated by one of its children	
NOTE	If the process is running with only process handling (PH) capability, at least one of these bits must = 1.		
	If (14:1)=1 and (15:1)=1, either the parent or a child can activate the suspended process.		
	Bits (0:14) are reserved for the operating system.		
rin	16-bit signe	d integer by value (optional)	
	Passes the resource identification number (RIN). If rin is specified, represents a local RIN that is locked by the process but is released within process is suspended. This facility can be used to synchronize processes within the same job.		

# **Operation Notes**

When SUSPEND is executed, the calling process relinquishes its access to the CPU until reactivated by an ACTIVATE intrinsic call. The calling process must specify the anticipated source of the ACTIVATE call (its parent or a child process). When the process is reactivated,

it begins execution with the instruction immediately following the  ${\tt SUSPEND}$  call.

# **Condition Codes**

CCE (2) Request granted.
CCG (0) Not returned.

CCL (1) Request denied. The allow parameter is not valid, the specified RIN is not

owned by this process, or the specified RIN was not locked.

# **Related Information**

Manual Process Management Programmer's Guide

## **SWITCHDB**

CM callable only.

Switches the DB register pointer. Privileged mode (PM) capability is required.

# **Syntax**

```
U16     O-P     U16V
logindex:=SWITCHDB(index)
```

### **Functional Return**

logindex 16-bit unsigned integer (assigned functional return)

Returns the logical index of the data segment indicated by the previous DB register setting, allowing this setting to be restored later. If the previous DB setting indicated the stack, a zero is returned.

#### **Parameters**

index 16-bit unsigned integer by value (required)

Passes the logical index of the data segment where the DB register is to be switched (obtained through the GETDSEG intrinsic). The value specified is checked to ensure that the process has acquired access to the segment previously. For an extra data segment, a positive, nonzero integer must be specified. To switch to the stack segment, a zero must be specified.

#### **Condition Codes**

CCE (2) Request granted.

CCG (0) Not returned.

CCL (1) Request denied. An illegal data segment was specified.

#### **Related Information**

Intrinsics GETDSEG

Manual Introduction to MPE XL for MPE V Programmers

# **TERMINATE**

NM and CM callable.

Releases all resources held by the process and its descendants are released. All remaining files, opened by the process and its descendants, are closed and assigned the same disposition they had when opened.

# **Syntax**

TERMINATE;

# **Related Information**

Manual Process Management Programmer's Guide

### **TIMER**

NM and CM callable.

Returns system timer information.

# **Syntax**

I32

count:=TIMER;

#### **Functional Return**

count

32-bit signed integer (assigned functional return)

The actual millisecond count since the midnight preceding the last system coldload.

# **Operation Notes**

The resolution of the system timer is one millisecond; readings taken within a one-millisecond period can be identical. The system timer is reset to zero every 24-days at 12:00 midnight. If using the TIMER intrinsic to compute elapsed time, correct for this condition by:

- Subtracting the current count from the previous count.
- If the result is negative, add 2,073,600,000 (number of milliseconds in 24 days).

#### **Related Information**

None

# **UNLOADPROC**

NM and CM callable.

Dynamically unloads a compatibility mode (CM) segmented library (SL) procedure.

# **Syntax**

```
I16V
UNLOADPROC(procid);
```

### **Parameters**

procid 16-bit signed integer by value (required)

Passes the procedure's identity number, which was obtained from the  ${\tt LOADPROC}$  call.

### **Condition Codes**

CCE (2) Request granted.

CCG (0) Not returned.

CCL (1) Request denied. An invalid procid was specified.

### **Related Information**

Manual Switch Programming Guide

# UNLOCKGLORIN

NM and CM callable.

The UNLOCKGLORIN intrinsic unlocks a global resource identification number (RIN) that was locked with the LOCKGLORIN intrinsic.

# **Syntax**

```
I16V
UNLOCKGLORIN(rinnum);
```

#### **Parameters**

rinnum 16-bit signed integer by value (required)

Passes the number of any RIN locked by the calling process. If rinnum does not specify a RIN locked by the calling process, no action is taken.

### **Condition Codes**

CCE (2) Request granted.

CCG (0) Request denied. This RIN was not locked by this process.

CCL (1) Request denied. The specified RIN was not allocated.

#### **Related Information**

Manual Resource Management Programmer's Guide

# UNLOCKLOCRIN

NM and CM callable.

The UNLOCKLOCRIN intrinsic unlocks a local resource identification number (RIN) that was locked by the LOCKLOCRIN intrinsic.

## **Syntax**

```
I16V
UNLOCKLOCRIN(rinnum);
```

#### **Parameters**

rinnum 16-bit signed integer by value (required)

Passes the locked RIN, designated by an integer from 1 to the value specified in the rincount parameter of the GETLOCRIN intrinsic call.

#### **Condition Codes**

CCE (2) Request granted.

CCG (0) Request denied. The RIN specified is not locked by the calling process.

CCL (1) Request denied. The specified RIN is not allocated to this process.

### **Related Information**

Manual Resource Management Programmer's Guide

# **WHO**

NM and CM callable.

Returns the access mode and attributes of the user calling the intrinsic.

# **Syntax**

```
U16 I32 I32 CA
WHO(mode,capability,localattr,username,
CA CA CA U16
groupname,acctname,homename,term);
```

#### **Parameters**

mode	16-bit unsigned integer by reference (optional)	
	Returns the current user's access mode. In this half word, the bits have the following meanings:	
Bits	Value/Meaning	
15:1	0	The job/session input file and job/session list file are not interactive.
	1	The job/session input file and job/session list file form an interactive pair. A person responding through the input device can establish a dialog with a program that displays information on the list device.
14:1	0	The job/session input file and job/session list file are not duplicative.
	1	The job/session input file and job/session list file form a duplicative pair. Images on the input device are duplicated automatically on the list device.
12:1	00	Not used.
	01	The user is accessing the system through a session.
	10	The user is accessing the system through a job.
	11	Not used.
0:12	Reserved for the operating system	
capability	32-bit signed integer by reference (optional)	

Returns the user's file access attributes, user attributes, and capability class attributes if the appropriate bit = 1. The high-order half word indicates file access attributes and user attributes; the low-order half word indicates possession of capability-class attributes. The significance of these bits is as follows:

	Bits	Value/Meaning
	0:1	System manager (SM)
	1:1	Account manager (AM)
	2:1	Account librarian (AL)
	3:1	Group librarian (GL)
	4:1	Diagnostician (DI)
	5:1	System supervisor (OP)
	6:1	Volume set creation (CV)
	7:1	Volume set usage (UV)
	8:1	User logging (LG)
	9:4	Reserved for the operating system
	13:1	Communications system (CS)
	14:1	Nonshareable devices (ND)
	15:1	Save files (SF)
	16:7	Reserved for the operating system
	23:1	Batch access (BA)
	24:1	Interactive access (IA)
	25:1	Privileged mode (PM)
	26:2	Reserved for the operating system
	28:1	Multiple RINs (MR)
	29:1	Reserved for the operating system
	30:1	Extra data segments (DS)
	31:1	Process handling (PH)
localattr	32-bit signed	integer by reference (optional)
	Returns the local attributes of the user, as defined by a user with the account manager attribute.	
username	character ar	ray (optional)
	Returns the user's name in an 8-character array.	
groupname	character array (optional)	
	Returns the na	ame of the user's logon group in an 8-character array.
acctname	character ar	ray (optional)
	Returns the na	ame of the user's logon account in an 8-character array.
homename	character ar	ray (optional)
	Returns the na	ame of the user's home group in an 8-character array. If a

home group is not assigned, this array is filled with blanks.

### term 16-bit unsigned integer by reference (optional)

Returns the logical device number of the job/session input device. If this is a spooled (STREAM) batch job, then the logical device number is the virtual device.

A virtual device simulates a spooling device. Users cannot own the actual spooling device, so the virtual device allows users access to spooling. Each virtual device is temporarily assigned a logical device number for the duration of the input or output spooling process. Since the same logical device number can be reassigned to another virtual device with different physical characteristics, such as page length, the virtual device is not permanently configured in the system configuration. You can also obtain the logical device number of the virtual device with FFILEINFO.

### **Related Information**

None

### WRITELOG

NM and CM callable.

Writes database and subsystem file records to the user logging file. User logging (LG) or system supervisor (OP) capability is required.

## **Syntax**

```
I32 U16A I16 I16 I16
WRITELOG(index,data,length,mode,logstatus);
```

#### **Parameters**

#### index 32-bit signed integer by reference (required)

Passes your access to the user logging system. This is the value returned in the index parameter of the <code>OPENLOG</code> intrinsic.

#### data 16-bit unsigned integer array (required)

Passes the information to be logged. A log record contains 128 half words of which 119 are available for writing data. The most efficient use of log file space is to structure arrays with lengths in multiples of 119 half words.

# 16-bit signed integer by reference (required)

Passes the length of the data in *data*. A positive value indicates half words; a negative value indicates bytes. If the length is greater than 119 half words or 238 bytes, the information in *data* is divided into two or more physical log records.

#### mode 16-bit signed integer by reference (required)

Passes a value indicating whether the user logging facility will suspend the process if it cannot complete the request for service immediately. If it is not possible to log the transaction and <code>mode</code> is set to nowait, the <code>WRITELOG</code> intrinsic indicates through <code>logstatus</code> that it could not complete the request.

Value	Meaning
0	Wait
1	Nowait
2	Write the logging buffer to the disk log file (disk logging) or the disk buffer file (serial logging) at the first opportunity.

#### *logstatus* **16-bit signed integer by reference (required)**

Returns one of the following values, indicating the success/failure of the call:

Value	Meaning
0	Successful
1	Nowait requested, user logging process busy
2	Parameter out of bounds
4	Incorrect index parameter passed
5	Incorrect mode parameter passed
9	Error occurred while writing
12	System out of disk space; user logging cannot proceed
14	Invalid access
15	End-of-file on user log file

# **Related Information**

Intrinsics BEGINLOG, ENDLOG

Manual User Logging Programmer's Guide

## **XARITRAP**

NM and CM callable (differences noted below).

Arms or disarms the user-written arithmetic trap handling procedure.

# **Syntax**

```
I*V I32V I32 I32
XARITRAP(mask,plabel,oldmask,oldplabel);
```

#### NOTE

By default, all traps except IEEE floating-point exceptions are enabled, and the system trap handler is armed. Many floating-point operations result in an inexact result. Most compiler libraries doing floating-point operations result in an inexact trap if the IEEE inexact result trap is enabled. Therefore, enable the IEEE inexact result trap only if absolutely necessary.

#### **Parameters**

mask

(NM) 32-bit signed integer by value (required)

(CM) 16-bit signed integer by value (required)

Determines which trap conditions, if enabled, invoke the user-written software trap handler, and which do not.

The bits and their associated arithmetic errors are:

(NM)

Bits	Value/Meaning
31:1	3000 mode floating-point divide by zero
30:1	Integer divide by zero
29:1	3000 mode floating-point underflow
28:1	3000 mode floating-point overflow
27:1	Integer overflow
26:1	3000 mode double-precision overflow
25:1	3000 mode double-precision underflow
24:1	3000 mode double-precision divide by zero
23:1	Decimal overflow
22:1	Invalid ASCII digit
21:1	Invalid decimal digit
19:2	Reserved for the operating system

18:1	Decimal divide by zero
17:1	IEEE floating-point inexact result
16:1	IEEE floating-point underflow
15:1	IEEE floating-point overflow
14:1	IEEE floating-point divide by zero
13:1	IEEE floating-point invalid operation
12:1	Range errors
11:1	Software-detected NIL pointer reference
10:1	Software-detected misaligned result of pointer arithmetic or error in conversion from long pointer to short pointer
9:1	Unimplemented condition traps
8:1	Paragraph stack overflow
7:1	3000 mode packed decimal error
1:6	Reserved for the operating system
0:1	Assertion trap
(CM)	
` '	
Bits	Value/Meaning
	Value/Meaning 3000 mode floating-point divide by zero
Bits	<b>o</b>
<b>Bits</b> 15:1	3000 mode floating-point divide by zero
Bits 15:1 14:1	3000 mode floating-point divide by zero Integer divide by zero
Bits 15:1 14:1 13:1	3000 mode floating-point divide by zero Integer divide by zero 3000 mode floating-point underflow
Bits 15:1 14:1 13:1 12:1	3000 mode floating-point divide by zero Integer divide by zero 3000 mode floating-point underflow 3000 mode floating-point overflow
Bits 15:1 14:1 13:1 12:1 11:1	3000 mode floating-point divide by zero Integer divide by zero 3000 mode floating-point underflow 3000 mode floating-point overflow Integer overflow
Bits 15:1 14:1 13:1 12:1 11:1 10:1	3000 mode floating-point divide by zero Integer divide by zero 3000 mode floating-point underflow 3000 mode floating-point overflow Integer overflow 3000 mode double-precision overflow
Bits 15:1 14:1 13:1 12:1 11:1 10:1 9:1	3000 mode floating-point divide by zero Integer divide by zero 3000 mode floating-point underflow 3000 mode floating-point overflow Integer overflow 3000 mode double-precision overflow 3000 mode double-precision underflow
Bits 15:1 14:1 13:1 12:1 11:1 10:1 9:1 8:1	3000 mode floating-point divide by zero Integer divide by zero 3000 mode floating-point underflow 3000 mode floating-point overflow Integer overflow 3000 mode double-precision overflow 3000 mode double-precision underflow 3000 mode double-precision divide by zero
Bits 15:1 14:1 13:1 12:1 11:1 10:1 9:1 8:1 7:1	3000 mode floating-point divide by zero Integer divide by zero 3000 mode floating-point underflow 3000 mode floating-point overflow Integer overflow 3000 mode double-precision overflow 3000 mode double-precision underflow 3000 mode double-precision divide by zero Decimal overflow
Bits 15:1 14:1 13:1 12:1 11:1 10:1 9:1 8:1 7:1 6:1	3000 mode floating-point divide by zero Integer divide by zero 3000 mode floating-point underflow 3000 mode floating-point overflow Integer overflow 3000 mode double-precision overflow 3000 mode double-precision underflow 3000 mode double-precision divide by zero Decimal overflow Invalid ASCII digit
Bits 15:1 14:1 13:1 12:1 11:1 10:1 9:1 8:1 7:1 6:1 5:1	3000 mode floating-point divide by zero Integer divide by zero 3000 mode floating-point underflow 3000 mode floating-point overflow Integer overflow 3000 mode double-precision overflow 3000 mode double-precision underflow 3000 mode double-precision divide by zero Decimal overflow Invalid ASCII digit Invalid decimal digit

# **NOTE** The following apply to the preceding trap conditions represented in the mask:

NM supports IEEE and 3000 mode formats. Both execute in NM, but 3000 mode performs Hewlett-Packard 3000 type manipulations. Since it is possible to use both formats during program execution, there are separate

bits in the mask for enabling/disabling traps of these formats.

- Some error conditions specified here are not strictly arithmetic traps (for example, range errors, nil pointers, and paragraph stack overflow).
   However, many arithmetic traps are caught by reserved instructions that raise the conditional traps. For this reason, all are enabled/disabled by XARITRAP.
- Some instructions that raise conditional traps are reserved to indicate the
  above trap conditions. A nonreserved instruction is one not generated by a
  compiler. If a nonreserved instruction causes a conditional trap, it is
  reported as an unimplemented condition trap. Only assembly language
  programmers can generate such a trap.

plabel (NM) 32-bit signed integer by value (required)

(CM) 16-bit signed integer by value (required)

Passes the address of the trap handling procedure. If the value is 0, the user-written arithmetic trap handler is disabled.

oldmask (NM) 32-bit signed integer by reference (required)

(CM) 16-bit signed integer by reference (required)

Returns the value of the previous mask.

oldplabel (NM) 32-bit signed integer by reference (required)

(CM) 16-bit signed integer by reference (required)

Returns the plabel of the process's previous arithmetic trap handler. If no plabel was previously configured, 0 is returned.

# **Operation Notes**

This trap can be armed for any combination of events; at any given time, there is only one user-written trap handler for all armed traps.

There is a difference between arming and enabling traps:

- Enabling a trap means that the occurrence of a trap condition is not ignored.
- Arming a trap is required so that, on a trap condition, a user-written routine is invoked and can take appropriate recovery actions.

The following summarizes what can occur when an arithmetic trap condition arises:

- If a trap is both enabled and armed, the user-written trap handler is invoked whenever a trap condition occurs.
- If a trap is enabled but not armed, one of two situations applies:
  - If a Pascal XL TRY statement is executed, control is passed to the RECOVER block by doing an ESCAPE.
  - If a Pascal XL TRY statement is executed, an error message is output and the process aborts.

• If a trap is disabled, irrespective of whether it is armed, the trap is ignored, and execution of the process continues without any interruption.

# **Condition Codes**

CCE (2) Request granted. The desired traps are now armed.

CCG (0) Request granted. All traps are now disarmed.

CCL (1) Not returned.

# **Related Information**

Manual Trap Handling Programmer's Guide

### **XCONTRAP**

NM and CM callable (difference noted below).

Arms or disarms user-written subsystem break trap handling procedure.

# **Syntax**

```
I*V I*
XCONTRAP(plabel,oldplabel);
```

#### **NOTE**

Any user trap handler cannot perform a GOTO out of that procedure. Performing an ESCAPE (Pascal) or completing the trap handling procedure are the only valid ways to return. The state of the process and the program results are not predictable after a non-local GOTO statement.

#### **Parameters**

plabel

(NM) 32-bit signed integer by value (required)

(CM) 16-bit signed integer by value (required)

The plabel of the subsystem break trap handling procedure. It can be either an NM or a CM plabel. If the value is 0, the subsystem break trap handler is disarmed for the process.

Obtaining external plabels for the NM trap handling procedure depends on the programming language. In Pascal/XL, for example, obtain the plabel by using the waddress function. Supply the name of your subsystem break trap handler as an argument to waddress.

- 1. Obtain the 16-bit external CM plabel of the CM subsystem break trap handler. One way to do this is by using the LOADPROC intrinsic.
- 2. Pass this 16-bit plabel in the following 32-bit format:

#### (NM)

Bits	Value/Meaning
31:1	Set to 1
30:1	Set to 0
29:1	Set to 1
16:13	Set to 0
0:16	16-bit external CM plabel
(CM)	

Value/Meaning

**Bits** 

0:16 16-bit external CM plabel

oldplabel (NM) 32-bit signed integer passed by reference (required)

(CM) 16-bit signed integer passed by reference (required)

Returns the plabel of the process's previous subsystem break trap handler. It can be either a CM or NM plabel, as described above. If no plabel was

previously configured, oldplabel returns 0.

# **Operation Notes**

Call XCONTRAP to arm a user-written subsystem break trap handling procedure. This trap handler is invoked when an enabled subsystem break signal is received during an interactive session. Calling XCONTRAP from a job results in an error.

On most terminals, transmit the subsystem break signal by pressing CTRLY (the default for sending a subsystem break signal). Subsystem break traps are also referred to as control-Y traps.

Only one process in a session can receive a subsystem break trap at any one time. The process that called XCONTRAP most recently receives the next subsystem break trap. Once a process has received a subsystem break trap, it cannot receive another until it calls the RESETCONTROL intrinsic to reenable the subsystem break trap. Only processes running in a session can enable subsystem break traps. The trap handler can be any procedure in the program or in the libraries to which the program is bound. The subsystem break trap handler has no parameters.

### **Condition Codes**

CCE (2) Request granted. Trap enabled.

CCG (0) Request granted. Trap disabled.

CCL (1) Request denied. An illegal plabel or XCONTRAP was called from a job.

#### **Related Information**

Intrinsics FCONTROL, FDEVICECONTROL, RESETCONTROL

Manual Trap Handling Programmer's Guide

### **XLIBTRAP**

NM and CM callable (differences noted below).

Enables or disables a user-written software library trap handling procedure.

# **Syntax**

```
I*V I*
XLIBTRAP(plabel, oldplabel);
```

#### **NOTE**

Any user trap handler cannot perform a GOTO out of that procedure. Performing an ESCAPE (Pascal) or completing the trap handling procedure are the only valid ways to return. The state of the process and the program results are not predictable after a non-local GOTO statement.

#### **Parameters**

plabel (NM) 32-bit signed integer by value (required)

(CM) 16-bit signed integer by value (required)

Passes the external-type label of the trap handling procedure. If the value

is 0, the trap handler is disabled.

oldplabel (NM) 32-bit signed integer by reference (required)

(CM) 16-bit signed integer by reference (required)

Returns the plabel of the process's previous software library trap handler.

If no plabel was previously configured, 0 is returned.

# **Operation Notes**

When a program begins execution, the user-written software library trap handler is disabled automatically. When enabled by the XLIBTRAP intrinsic, and subsequently activated by an error, the user-written software library trap handler assumes control.

This trap handler can be enabled or disabled by calling the XLIBTRAP intrinsic.

### **Condition Codes**

CCE (2) Request granted. Trap enabled.

CCG (0) Request granted. Trap disabled.

CCL (1) Request denied. An illegal plabel was specified.

#### **Related Information**

Manual Trap Handling Programmer's Guide

### **XSYSTRAP**

NM and CM callable (differences noted below).

Enables or disables a user-written system trap handling procedure.

# **Syntax**

```
I*V I*
XSYSTRAP(plabel,oldplabel);
```

#### **NOTE**

Any user trap handler cannot perform a GOTO out of that procedure. Performing an ESCAPE (Pascal) or completing the trap handling procedure are the only valid ways to return. The state of the process and the program results are not predictable after a non-local GOTO statement.

#### **Parameters**

plabel (NM) 32-bit signed integer by value (required)

(CM) 16-bit signed integer by value (required)

Passes the external-type label of the trap handling procedure. If the value

is 0, the trap handler is disabled.

oldplabel (NM) 32-bit signed integer by reference (required)

(CM) 16-bit signed integer by reference (required)

Returns the plabel of the process's previous software library trap handler.

If no plabel was previously configured, 0 is returned.

# **Operation Notes**

When a program begins execution, the user-written system trap handler is disabled automatically. When enabled by the XSYSTRAP intrinsic, and subsequently activated by an error, the user-written system trap handler assumes control.

The trap handler can be enabled or disabled by calling the XSYSTRAP intrinsic.

### **Condition Codes**

CCE (2) Request granted. Trap enabled.

CCG (0) Request granted. Trap disabled.

CCL (1) Request denied. An illegal plabel was specified.

#### **Related Information**

Manual Trap Handling Programmer's Guide

### **ZSIZE**

NM and CM callable.

Alters current DB to Z area of the compatibility mode (CM) stack.

# **Syntax**

#### **Functional Return**

newsize 16-bit signed integer (assigned functional return)

Passes the size, in half words (CM words) actually granted.

#### **Parameters**

size 16-bit signed integer by value (required)

Passes the desired register value of Z, relative to DB. This is the number of half words (CM words) from DB to Z. This value must be >=0.

# **Operation Notes**

When called from programs running in NM, only the CM stack is affected. Programmatic expansion and contraction of the NM stack is not necessary.

Allows an NM program to alter the size of the current DB to Z area of the CM stack by adjusting the register offset of the Z address from the DB address (DB to Z).

Increases the Z address (CM stack expands) or decreases the Z address (CM stack contracts). If the Z to DB area size requested exceeds the maximum size permitted for the DL to Z (CM stack) area, only the maximum size allowed is granted.

All changes to the DB to Z area are made in increments or decrements of 128 half words (CM words); the size granted may differ from the size requested.

#### **Condition Codes**

CCE (2) Request granted.

CCG (0) Request granted. The requested size exceeded the maximum limits of the DL to Z (CM stack) area. The maximum limit is granted, and the value is returned in newsize.

CCL (1) An illegal size parameter, less than (S - DB) + 64 half words was specified. The minimum value is assigned by default.

# **Related Information**

None

Command Definitions (QUIT-ZSIZE)

ZSIZE

A	Adjust directory space, 48
Abort calling process	Alignment, parameters, 20
QUIT, 588	Allocation to job, free local RINs
Abort entire user process structure	FREELOCRIN, 268
QUITPROG, 589	ALMANAC
Abort errors, 28	Return numeric date information, 50
Abort specified job/session	ALTDSEG
ABORTSESS, 44	Alter size of extra data segment, 52
Abort stack analysis facility, disable	Alter DB to Z area of compatibility mode stack
RESETDUMP, 597	ZSIZE, 642
ABORTSESS	Alter size of extra data segment
Abort specified job/session, 44	ALTDSEG, 52
Accept another CONTROL-Y signal	Altering files, 15
RESETCONTROL, 596	Application message catalog file, close
Access file, predefine characteristics	CATCLOSE, 64
FOPEN, 226	Application message catalog, open
Access file, terminate	CATOPEN, 65
FCLOSE, 118	Arithmetic trap handling procedure,
Access information returned, file	arm/disarm
FGETINFO, 192	XARITRAP, 634
Access job and session information	Arithmetic trap, enable/disable
JOBINFO, 477	ARITRAP, 54
Access message catalogs	HPENBLTRAP, 348
GENMESSAGE, 293	ARITRAP
Access message facility and output messages	Collectively enables/disables arithmetic traps,
CATREAD, 67	54
Access mode, control of files/devices	Arm system debugger call from process abort HPSETDUMP, 431
FSETMODE, 275	Arm system debugger from process abort
Access system services, 15	SETDUMP, 602
Access to process information	Arm/disarm arithmetic trap handling procedure
PROCINFO, 578	XARITRAP, 634
Access to User Logging facility OPENLOG, 570	Arm/disarm software library trap handling
Access, close user logging facility	procedure
CLOSELOG, 73	XLIBTRAP, 640
Access, establish for file on device	Arm/disarm subsystem break trap handling
HPFOPEN, 369	procedure
Accessing files, 15	XCONTRAP, 638
acquire local RINs	Arm/disarm system trap handling procedure
GETLOCRIN, 302	XSYSTRAP, 641
ACTIVATE	Array, search for specified entry/name
Activate new process, 46	SEARCH, 598
Activate suspended process, 46	ASCII
Activate new process	Convert 16-bit binary to numeric ASCII
ACTIVATE, 46	string, 57
Activate suspended process	ASCII string conversion to EBCDIC
ACTIVATE, 46	CTRANSLATE, 88
Activation call for process, return source	ASCII string number, convert to 32-bit binary DBINARY, 93
GETORIGIN, 303	ASCII string, convert from 32-bit binary
Adjust directory space	number
ADJUSTUSLE, 48	DASCII. 90
A 1 1 1 1 S 1 1 1 S 1 H	12112 C111 UU

ASCII string, convert to 16-bit binary	Privileged mode (PM), 21, 30
BINARY, 61	Process handling (PH), 30
ASCII string, read \$STDIN into array	Programmatic sessions (PS), 31
READ, 590	System supervisor (OP), 30
ASCII string, read \$STDINX into array	User logging (LG), 30
READX, 592	Capability checks, 29
Assign system-defined files and create process CREATEPROCESS, 83	Catalog file, close application message CATCLOSE, 64
Assign value of JCW in JCW table	CATCLOSE
PUTJCW, 585	Close specified application message catalog
Attribute, retrieve session-level	file, 64
HPCIGETVAR, 325	CATOPEN
	Open application message catalog, 65
В	CATREAD
	Access message facility and output messages,
BEGINLOG  Mank beginning of user legging transaction 50	67
Mark beginning of user logging transaction, 59	Cause return from interrupt procedure
BINARY	FINTEXIT, 204
Convert number from ASCII string to 16-bit	CAUSEBREAK
binary, 61	Place a session in break mode, 69
Binary conversion, 16-bit to numeric ASCII	Change DB register pointer
string	SWITCHDB, 623
ASCII, 57	Change length of USL file
Binary floating-point formats, convert data	EXPANDUSLF, 104
HPFPCONVERT, 398	Change priority of process
Break mode, place session in	GETPRIORITY, 304
CAUSEBREAK, 69	Character Handling
	NLFINDSTR, 523
C	NLJUDGE, 548
CALENDAR	NLSUBSTR, 563
Return calendar date, 63	Character string, print on listing device
Calendar date, format	PRINT, 573
FMTCALENDAR, 223	Character string, print on system console
FMTDATE, 225	PRINTOP, 575
Call description, intrinsic, 21	Character string, print on system console/reply
Calling process, abort	PRINTOPREPLY, 576
QUIT, 588	Character strings, compare
Calling process, delete	NLCOLLATE, 512
TERMÎNATE, 624	NLCOLLATE2, 514
Calling process, set condition code	Character strings, scan and move
HPSETCCODE, 430	NLSCANMOVE, 560
Calling process, suspend for specified time	Characters of string, replace nondisplayable
PAUSE, 572	NLREPCHAR, 558
Calls	Child of calling process
Errors, intrinsic, 25	CREATE, 77
Capabilities required by intrinsics, 29	Child process, delete
Capability	KILL, 483
Data segment management (DS), 30	Child process, return PIN
Intrinsic, 29	GETPROCID, 307
Multiple resource identification number (MR),	Child process, return status
30	GETPROCINFO, 308
Nonshareable device (ND), 30	CLEANUSL
	1100 <u>-</u>

FSETMODE, 275 Delete inactive entries from USL file, 70 CLOCK Control device Return system time, 72 HPDEVCONTROL, 342 Close a file Control operation, on a file or device FCLOSE, 118 FCONTROL, 124 Close access to user logging facility Control operations for a printer CLOSELOG, 73 FDEVICECONTROL, 144 Close scratch file and restore data stack Control operations for a spooled device file SORTEND, 605 FDEVICECONTROL, 144 Close specified application message catalog file CONTROL-Y signal, accept another CATCLOSE, 64 RESETCONTROL, 596 **CLOSELOG** Conversion and format information, return NLNUMSPEC, 556 Close access to user logging facility, 73 CM from NM, mixed-mode execution Conversion, 16-bit binary to numeric ASCII HPSWITCHTOCM, 445 string CM plabel, get for switch to CM ASCII, 57 HPLOADCMPROCEDURE, 403 Convert 16-bit binary to numeric ASCII string Code, condition, 25 ASCII, 57 Coding procedures Convert 32-bit binary number to ASCII string Intrinsic, 17 DASCII, 90 Collectively enables/disables arithmetic traps Convert ASCII string number to 32-bit binary ARITRAP, 54 DBINARY, 93 **COMMAND** Convert character string, phonetic to screen NLSWITCHBUF, 566 Execute command programmatically, 75 Convert character string, screen to phonetic Command image, parse user defined MYCOMMAND, 507 NLSWITCHBUF, 566 Command, execute programmatically Convert data between binary floating-point HPCICOMMAND, 322 formats Command, programmatic execution HPFPCONVERT, 398 COMMAND, 75 Convert date from character string to numeric Compare language dependent character strings NLCONVCUSTDATE, 518 NLCOLLATE, 512 Convert native language numbers NLCOLLATE2, 514 NLCONVNUM, 520 Compare string to pattern from Convert number from ASCII string to 16-bit NLMATCHINIT binary NLMATCH, 552 BINARY, 61 Compare strings of different length Convert string from ASCII to EBCDIC NLKEYCOMPARE, 550 CTRANSLATE, 88 Compatibility mode SL procedure, unload Convert string from EBCDIC to ASCII UNLOADPROC, 626 CTRANSLATE, 88 Compatibility mode stack, alter DB to Z area Convert string from EBCDIK to JIS CTRANSLATE, 88 ZSIZE, 642 Compatibility mode stack, expand/contract Convert string from JIS to EBCDIK DLSIZE, 96 CTRANSLATE, 88 Concatenate file name and language number Convert string to specified native format NLAPPEND, 511 NLFMTNUM, 535 Convert time format, character string to Condition code, 25 Condition code, set for calling process numeric HPSETCCODE, 430 NLCONVCLOCK, 516 Contract/expand compatibility mode stack Converting dates, 331 DLSIZE, 96 Copy data area to extra data segment Control access mode of files/devices DMOVOUT, 100

Copy data from extra data segment	SORTEND, 605
DMOVIN, 98	Data stack, restore and end merging
CPU time, return for process	MERGEEND, 498
PROCTIME, 584	Data type conversion, 17
CREATE	Data types
Create a process, 77	Mapping, 22
Create a process	date
CREATE, 77	calendar display, 321
Create extra data segment GETDSEG, 297	Date and time, return DATELINE, 92
Create file on shareable device	Date conversion, 331
HPFOPEN, 369	date difference, 334
Create process and assign system-defined files	date formats, 335
CREATEPROCESS, 83	date formatting, 368
CREATEPROCESS	Date information returned, numeric
Create process and assign system-defined	ALMANAC, 50
files, 83	date offset, 338
Creates pipe file type object	date validation, 339
HPPIPE, 423	Date, convert from character string to numeric
Creating link files, 344	NLCONVCUSTDATE, 518
CTRANSLATE	Date, format
Convert string from EBCDIC to ASCII, 88	FMTDATE, 225
Current date and time returned	Date, format calendar
DATELINE, 92	FMTCALENDAR, 223
Current record, mark	Date, format numeric as character string
FREMOVE, 271	NLFMTCUSTDATE, 529
Current VUF, return	Date, format through language dependent
HP32208, 312	template
T.	NLFMTCALENDAR, 525
D	NLFMTDATE, 531 Date, format through long calendar format
DASCII	NLFMTLONGCAL, 533
Convert 32-bit binary number to ASCII string,	Date, return calendar
90	CALENDAR, 63
Data alignment, 17	DATELINE
Data area, copy to extra data segment	Return current date and time, 92
DMOVOUT, 100 Data conversion, binary floating point formats	Day, format time
Data conversion, binary floating-point formats HPFPCONVERT, 398	FMTCLOCK, 224
Data reference, 17	DBINARY
Data segment management (DS)	Convert ASCII string number to 32-bit binary,
Capability, 30	93
Data segment, alter size	Deactivate a relative I/O record
ALTDSEG, 52	FDELETE, 143
Data segment, copy data from	DEBUG
DMOVIN, 98	Invoke debug facility, 95
Data segment, create extra	Debug commands, execute defined system
GETDSEG, 297	HPDEBUG, 340
Data segment, release extra	Debug facility, invoke
FREEDSEG, 266	DEBUG, 95
Data stack, read from direct access disk file	Decrease length of USL file EXPANDUSLF, 104
FREADDIR, 261	Default parameters, 17
Data stack restore and close scratch file	Delagit parameters, 17

Define	FREADSEEK, 265
Itemnum and item pair options, 22	disk file, move record pointer
Define file and establish access	FSPACE, 278
FOPEN, 226	disk file, remove
Define parameter bit setting, 21	FRENAME, 272
Delete calling process	disk file, set logical record pointer
TERMINATE, 624	FPOINT, 250
Delete child process	disk file, update logical record
KILL, 483	FUPDATE, 281
Delete entry from session-level variable table HPCIDELETEVAR, 324	Display system catalog error message HPERRMSG, 353
Delete inactive entries from USL file	displaying dates, 321
CLEANUSL, 70	DLSIŽE
Description	Expand/Contract compatibility mode stack, 96
Functional return, 24	DMOVIN
Determine Byte Size of Character	Copy data from extra data segment, 98
NLJUDGE, 548	DMOVOUT
Determine if file pair is inactive/duplicative	Copy data area to extra data segment, 100
FRELATE, 269	Duplicative/inactive, determine file pair
Determine process PIN that locked local RIN	FRELATE, 269
LOCRINÓWNER, 490	Dynamically enter privileged mode
Device control	GETPRIVMODE, 306
HPDEVCONTROL, 342	Dynamically load native mode library procedure HPGETPROCPLABEL, 401
Device, perform control operation FCONTROL, 124	Dynamically return program to nonprivileged
Devices/files, control access mode	mode
FSETMODE, 275	GETUSERMODE, 310
Direct access disk file, read logical record	Dynamically unload compatibility mode SL
FREADDIR, 261	procedure
Disable abort stack analysis facility	UNLOADPROC, 626
RESETDUMP, 597	Dynamically unlock file
Disable arithmetic trap	FUNLOCK, 280
ARITRAP, 54	
Disable arithmetic traps	E
HPENBLTRAP, 348	EBCDIC string conversion to ASCII
Disable/enable software interrupts	CTRANSLATE, 88
FINTSTATE, 205	EBCDIC, translate string from/to
Disarm system debugger from process abort	NLTRANSLATE, 568
HPRESETDUMP, 425	EBCDIK string conversion to JIS
Disarm/arm arithmetic trap handling procedure	CTRANSLATE, 88
XARITRAP, 634	Enable arithmetic trap
Disarm/arm software library trap handling procedure	ARITRAP, 54
XLIBTRAP, 640	Enable/disable software interrupts
Disarm/arm subsystem break trap handling	FINTSTATE, 205
procedure	Enables arithmetic traps
XCONTRAP, 638	HPENBLTRAP, 348
Disarm/arm system trap handling procedure	End merge and release work area
XSYSTRAP, 641	HPMERGEEND, 408
Disk file file label information returned	End merging and restore data stack
FLABELINFO, 207	MERGEEND, 498 End sort operation, release work area
disk file record, move to buffer	HPSORTEND, 433

ENDLOG	Extra data segment, copy from data area
Mark end of user logging transaction, 102 Enter privileged mode, dynamically	DMOVOUT, 100 Extra data segment, create
GETPRIVMODE, 306	GETDSEG, 297
Entries, clean inactive from USL file CLEANUSL, 70	Extra data segment, release FREEDSEG, 266
Entry, delete from variable table	Extract Bytes
HPCIDELETEVAR, 324	NLSUBSTR, 563
Entry, search array for specified	
SEARCH, 598	F
Error	Facility access, close user logging
Abort, 28	CLOSELOG, 73
Condition codes, 25	Fatal error message, retrieve
Status parameter, 25	HPMERGEERRORMESS, 409
Error information for file I/O errors, return	HPSORTERRORMESS, 435
FCHECK, 107	Fatal error, retrieve and print message
Error message, get/display for system catalog HPERRMSG, 353	SORTERRORMESS, 606
	Fatal error, retrieve message
Error message, retrieve if fatal HPMERGEERRORMESS, 409	MERGEERRORMESS, 499
HPSORTERRORMESS, 435	FATHER
Error stack, return depth of process	Request PIN of parent process, 106
HPERRDEPTH, 351	FCHECK
Error, read from process stack	Return error information for file I/O errors,
HPERREAD, 356	107
Establish access for file on device	FCHECK error number returned
HPFOPEN, 369	FERRMSG, 165
Exception condition	FCLOSE
file, 426	Close a file, 118 FCONTROL
Exclusive use, lock file	Perform control operation on a file or device,
FLOCK, 219	124
Execute command programmatically	FDELETE
COMMAND, 75	Deactivate a relative I/O record, 143
HPCICOMMAND, 322	FDEVICECONTROL
Execute defined system debug commands	Control operations for printer or spooled
HPDEBUG, 340	device file   , 144
Execute full stack trace	FERRMSG
STACKDUMP, 615	Returns message corresponding to FCHECK
Execution errors, 25	error number, 165
Execution of NM to CM, mixed-mode	FFILEINFO
HPSWITCHTOCM, 445	Returns information about a file, 166
Execution privileges, 15	FFINDBYKEY
Expand/contract compatibility mode stack	Position record pointer, 188
DLSIZE, 96 EXPANDUSLF	FFINDN
	Position record pointer, 190
Change length of USL file, 104 Extensibility without source code changes, 17	FGETINFO
External declarations	Return access and status information for file
Data checking, 17	192
External routines, 17	FGETKEYINFO
Extra data segment, copy data from	Intrinsic, 200
DMOVIN, 98	Request KSAM access information, 200 Request KSAM status information, 200

Status information for KSAM file, 200 Return information from file label, disk file, File access FOPEN, 226 Floating-point formats, convert binary File access, terminate HPFPCONVERT, 398 FCLOSE, 118 FLOCK File designator, parse and validate Lock file for exclusive use, 219 FPARSE, 247 Flush contents, User Logging memory buffer File display, print on list device FLUSHLOG, 222 PRINTFILEINFO, 574 FLUSHLOG File has exception condition Flush contents, User Logging memory buffer, HPSELECT, 426 222 File I/O errors, error information returned **FMTCALENDAR** FCHECK, 107 Format calendar date, 223 File information returned **FMTCLOCK** Format time of day, 224 FFILEINFO, 166 **FMTDATE** File information returned, access FGETINFO, 192 Format calendar date and time of day, 225 File information returned, status **FOPEN** FGETINFO, 192 Define file and establish access, 226 File label information, disk file returned **Format** FLABELINFO, 207 Intrinsic syntax, 21 File label, read Format and conversion information, return FREADLABEL, 263 NLNUMSPEC, 556 File name of first library, return Format calendar date HPFIRSTLIBRARY, 366 FMTCALENDAR, 223 File name, concatenate Format calendar date and time of day NLAPPEND, 511 FMTDATE, 225 File pair, determine if inactive/duplicative Format date through language dependent FRELATE, 269 template NLFMTCALENDAR, 525 File ready to perform read HPSELECT, 426 Format date through long calendar format File ready to perform write NLFMTLONGCAL, 533 HPSELECT, 426 Format date/time through language dependent File, create on shareable device template HPFOPEN, 369 NLFMTDATE, 531 File, lock for exclusive use Format numeric date as character string FLOCK, 219 NLFMTCUSTDATE, 529 File, perform control operation Format numeric time as character string FCONTROL, 124 NLFMTCLOCK, 527 File, read logical record to stack Format time of day FREAD, 252 FMTCLOCK, 224 File, unlock dynamically formatting dates, 335 FUNLOCK, 280 **FPARSE** Files/devices, control access mode Parse and validate file designator, 247 FSETMODE, 275 **FPOINT FINDJCW** Intrinsic, 250 Search JCW table and return value, 202 Set logical record pointer for disk file, 250 **FINTEXIT** FREAD Read logical record from file to stack, 252 Cause return from interrupt procedure, 204 **FINTSTATE FREADBACKWARD** Enable/disable software interrupts, 205 Read reverse capability, 255 **FLABELINFO FREADBYKEY** 

Logical record, read randomly, 257	HPLOADCMPROCEDURE, 403
Read logical record randomly to data stack, 257	Get session-level variable value/attribute HPCIGETVAR, 325
FREADC	Get system catalog error message
Logical record, read chronologically, 259	HPERRMSG, 353
Read logical record chronologically to data	GETDSEG
stack, 259	Create extra data segment, 297
FREADDIR	GETINFO
Read logical record from direct access disk file, 261	Return user-supplied information, 299 GETJCW
FREADLABEL	Return system defined JCW value, 301
Read user file label, 263	GETLOCRIN
FREADSEEK	acquire local RINs, 302
Move record from disk file to buffer, 265	GETORIGIN
Free local RINs from allocation to job	Return source of activation call for process, 303
FREELOCRIN, 268	GETPRIORITY
FREEDSEG	Change priority of process, 304
Release extra data segment, 266	GETPRIVMODE
FREELOCRIN Free local RINs from allocation to job, 268	Dynamically enter privileged mode, 306 GETPROCID
FRELATE	Return PIN of child process, 307
Determine if file pair is inactive/duplicative,	GETPROCINFO
269	Return status for parent/child process, 308
FREMOVE	GETUSERMODE
Current record, mark, 271	Dynamically return program to nonprivileged
Mark current record, KSAM file, 271	mode, 310
FRENAME	,
Remove disk file, 272	Н
FSETMODE	HP32208
Control access modes of files/devices, 275	Current VUF, return, 312
FSPACE	Return current VUF, 312
Move record pointer on tape/disk file, 278	HPACDINFO
Full stack trace, execute	List security information from ACD, 313
STACKDUMP, 615	HPACDPUT
Functional return description, 24	Intrinsic, 317
Functional returns, intrinsic, 15	Manipulate security information in ACD, 317
FUNLOCK Demonstrative unlock file 200	HPCICOMMAND
Dynamically unlock file, 280 FUPDATE	Execute command programmatically, 322
Update logical record in disk file, 281	HPCIDELETEVAR
FWRITE	Remove entry from session-level variable
Write logical/physical record from stack to file,	table, 324
283	HPCIGETVAR
FWRITEDIR	Get session-level variable value/attribute, 325
Write logical record from stack to disk file, 289	T
FWRITELABEL	I
Write user file label, 291	I/O record, deactivate FDELETE, 143
G	I/O request, initiate completion for
GENMESSAGE	IODONTWAIT, 473
Access message catalogs, 293	IOWAIT, 475
Get CM plabel for switch to CM	Implementation

Mapping data types, 22	Syntax, 21
Inactive entries, clean from USL file	Intrinsic mechanism, 17
CLEANUSL, 70	Intrinsic trap, 28
Inactive/duplicative, determine file pair FRELATE, 269	Invoke debug facility DEBUG, 95
Increase length of USL file	Invoke NM procedure
EXPANDUSLF, 104	HPSWTONMNAME, 447
Information about open User Logging file	HPSWTONMPLABEL, 449
LOGINFO, 491	Invoke routines
LOGSTATUS, 493	Intrinsic mechanism, 17
Information, return user-supplied	IODONTWAIT
GETINFO, 299	Initiate completion for I/O request, 473
Initialize MERGE subsystem	IOWAIT
HPMERGEINIT, 411	Initiate completion for I/O request, 475
MERGEINIT, 500	Itemnum and item pairs
Initialize the SORT subsystem	define options, 22
HPSORTINIT, 436	
Initialize USL file to empty state	J
INITUSLF, 471	JCW table search, return value
Initiate completion for I/O request	FINDJCW, 202
IODONTWAIT, 473	JCW value, assign to JCW table
IOWAIT, 475 Initiate session on specified terminal	PUTJCW, 585
STARTSESS, 617	JCW value, return system defined
Initiate SORT program	GETJCW, 301
SORTINIT, 607	JCW, set bits in stream
Interface	SETJCW, 604
Intrinsic, 17	JIS string conversion to EBCDIK CTRANSLATE, 88
Inter-Language calls, 17	Job information, access
Interrupt procedure, cause return from	JOBINFO, 477
FINTEXIT, 204	JOBINIO, III
Interrupts, enable/disable software	K
FINTSTATE, 205	KILL
Intrinsic	Delete child process, 483
Call errors, 25	Delete tillia process, 405
Capability, 29	L
Coding procedures, 17	
Data type conversion, 17 FGETKEYINFO, 200	Label, write user file
FPOINT, 250	FWRITELABEL, 291 Language dependent character strings, compare
Functional returns, 15	NLCOLLATE, 512
HPACDPUT, 317	NLCOLLATE2, 514
Interface, 17	Language dependent information, return
Mechanism, 17	NLINFO, 541
Mnemonic, 21	Language ID, return current
Parameters, 15	NĽGETLANG, 539
Procedure body, 15	Language number, concatenate
Procedure header, 15	NLAPPEND, 511
TERMINATE, 624	Library, return file name of first
UNLOCKGLORIN, 627	HPFIRSTLIBRARY, 366
UNLOCKLOCRIN, 628	List security information from ACD
Intrinsic call description	HPACDINFO, 313

Load compatibility mode SL procedure LOADPROC, 484	Manipulate security information in ACD HPACDPUT, 317
Load native mode library procedure HPGETPROCPLABEL, 401	Mapping
LOADPROC	Data types, 22 Mark beginning of user logging transaction
Load compatibility mode SL procedure, 484	BEGINLOG, 59
Local RINs, acquire GETLOCRIN, 302	Mark current record, KSAM file FREMOVE, 271
Local RINs, free from allocation to job FREELOCRIN, 268	Mark end of user logging transaction ENDLOG, 102
Lock file for exclusive use	Mechanism
FLOCK, 219	Intrinsic, 17
Lock global RIN	Invoke routines, 17
LOCKGLORIN, 486	Memory buffer, flush contents
Lock local RIN	FLUSHLOG, 222
LOCKLOCRIN, 488	MERGE program, specify output
Lock global DIN 496	MERGEOUTPUT, 504 MERCE statistics, print on SSTDLIST
Lock global RIN, 486 LOCKLOCRIN	MERGE statistics, print on \$STDLIST MERGESTAT, 505
Lock local RIN, 488	MERGE subsystem, initialize
LOCRINOWNER	HPMERGEINIT, 411
Determine process PIN that locked local RIN,	MERGEINIT, 500
490	MERGE, retrieve records from
Logical record pointer for disk file, set	HPMERGEOUTPUT, 415
FPOINT, 250	MERGEEND
Logical record, read chronologically	Restore data stack and end merging, 498
FREADC, 259	MERGEERRORMESS
Logical record, read from current record pointer FREADBACKWARD, 255	Retrieve message if fatal error, 499 MERGEINIT
Logical record, read from file to stack	Initialize MERGE subsystem, 500
FREAD, 252	MERGEOUTPUT
Logical record, read randomly FREADBYKEY, 257	Specify record output from MERGE program, 504
Logical record, update in disk file	MERGESTAT
FUPDATE, 281	Print MERGE statistics on \$STDLIST, 505
Logical record, write from stack to disk file FWRITEDIR, 289	MERGETITLE Print version number and title on \$STDLIST,
Logical record, write from stack to file	506
FWRITE, 283	Message catalog file, close
LOGINFO	CATCLOSE, 64
Information about open User Logging file, 491	Message catalog, open
LOGSTATUS	CATOPEN, 65
Information about open User Logging file, 493	Message catalogs, access GENMESSAGE, 293
M	Message facility access and output messages
MAIL	CATREAD, 67
Test mailbox status, 496	Message returned, corresponds to FCHECK FERRMSG, 165
Mail, send to another process	Message, retrieve if fatal error
SENDMAIL, 600	MERGEERRORMESS, 499
Mailbox status, test	Mixed-mode execution for NM to CM
MAIL, 496 Manage processes, 15	HPSWITCHTOCM, 445
manage processes, 10	•

Mnemonic	NLFMTNUM
Intrinsic, 21	Convert string to specified native format, 535
Mnemonic, meaning, 21	NLGETLANG
mode	Return current language ID, 539
Option Privileged, 21	NLINFO
Move and scan character strings NLSCANMOVE, 560	Return language dependent information, 541 NLKEYCOMPARE
Move record from disk file to buffer FREADSEEK, 265	Compare strings of different length, 550 NLMATCH
Move record pointer on tape/disk file FSPACE, 278	Compare string to pattern from NLMATCHINIT, 552
Multiple resource identification number (MR)	NLNUMSPEC
Capability, 30	Return format and conversion information,
MYCOMMAND	556
Parse user defined command image, 507	NLREPCHAR Replace nondisplayable characters of string,
N	558
Name translation	NLSCANMOVE
Case-insensitive languages, 17	Move and scan character strings, 560
Name, search array for specified	NLSWITCHBUF Convert character string, phonetic to screen,
SEARCH, 598	566
Native mode library procedure, load	Convert character string, screen to phonetic,
HPGETPROCPLABEL, 401 NLAPPEND	566
Concatenate file name and language number,	NLTRANSLATE
511	Translate string from/to EBCDIC, 568
NLCOLLATE	NM to CM, mixed-mode execution
Compare language dependent character	HPSWITCHTOCM, 445
strings, 512	NonPrivileged mode, return program
NLCOLLĂTE2	GETUSERMODE, 310
Compare language dependent character	Nonshareable device (ND)
strings from a COBOL program, 514	Capability, 30 Number, convert to native format
NLCONVCLOCK	NLFMTNUM, 535
Convert time format, character string to	Numbers, convert native language
numeric, 516 NLCONVCUSTDATE	NLCONVNUM, 520
Convert date from character string to numeric,	Numeric date information, returned
518	ALMANAC, 50
NLCONVNUM	
Convert native language numbers, 520	0
NLFMTCALENDAR	offsetting dates, 338
Format date through language dependent template, 525	Open application message catalog CATOPEN, 65
NLFMTCLOCK	Open User Logging file, information
Format numeric time as character string, 527 NLFMTCUSTDATE	LOGINFO, 491 LOGSTATUS, 493
Format numeric date as character string, 529	OPENLOG
NLFMTDATE	Access to User Logging facility, 570
Format date/time through language	Option
dependent template, 531	Itemnum and item pairs, 22
NLFMTLONGCAL 1	Using parameter bit setting, 21
Format date through long calendar format, 533	Ontion privileged, 21

Output messages and access message facility CATREAD, 67	Print SORT statistics on \$STDLIST HPSORTSTAT, 442
P	Print version and title for SORT on \$STDLIST HPSORTTITLE, 444
- Parameter	Print version and title on \$STDLIST
Status error, 25	HPMERGETITLE, 418
Parameter alignment, 20	Print version number and title on \$STDLIST
Parameter bit setting, 21	MERGETITLE, 506
Parameter checking, 27	Print version number/title on \$STDLIST
Parameters, intrinsic, 15	SORTTITLE, 614
	Printer, control operations
Parent process, request PIN of FATHER, 106	FDEVICECONTROL, 144
	PRINTFILEINFO
Parent process, return status GETPROCINFO, 308	Print file display on list device, 574
	PRINTOP
Parse and validate file designator	Print character string on system console, 575
FPARSE, 247	PRINTOPREPLY
Parse user defined command image	Print character string on system console/reply,
MYCOMMAND, 507	576
Pass records to SORT	Priority of process, change
HPSORTINPUT, 440	GETPRIORITY, 304
PAUSE	Privileged mode (PM)
Suspend calling process for time specified, 572	Capability, 21, 30
Perform control operation on a file or device	Privileged mode (PM), enter dynamically
FCONTROL, 124	GETPRIVMODE, 306
Phonetic to screen, convert character string	Procedure body
NLSWITCHBUF, 566	Intrinsic, 15
Physical record, write from stack to file	Procedure header
FWRITE, 283	Intrinsic, 15
PIN, return for child process	Procedure, arm/disarm system trap handling
GETPROCID, 307	XSYSTRAP, 641
Place a session in break mode	Procedure, arm/disarm trap handling
CAUSEBREAK, 69	XARITRAP, 634
Position record pointer	XCONTRAP, 638
FFINDBYKEY, 188	XLIBTRAP, 640
FFINDN, 190	Procedure, invoke NM
Predefine characteristics of file and access	HPSWTONMNAME, 447
FOPEN, 226 PRINT	HPSWTONMPLABEL, 449
	Procedure, unload
Print character string on listing device, 573	HPUNLOADCMPROCEDURE, 451
Print character sting on system console	Process abort, arm system debugger
PRINTOP, 575	SETDUMP, 602
Print character string on listing device	Process abort, arm system debugger call from
PRINT, 573	HPSETDUMP, 431
Print character string on system console/reply	Process abort, disarm system debugger
PRINTOPREPLY, 576	HPRESETDUMP, 425
Print file display on list device	Process calling, abort
PRINTFILEINFO, 574	QUIT, 588
Print MERGE statistics on \$STDLIST	Process creation
HPMERGESTAT, 416	CREATE, 77
MERGESTAT, 505 Print SORT program statistics on \$STDLIST	CREATEPROCESS, 83
SORTSTAT, 613	Process error stack, return depth
~~~~~~~~~~~~~~~~~~~~~~~~~~~~~~~~~~~~~~~	•

HPERRDEPTH, 351	R
Process handling (PH)	
Capability, 30	READ
Process information, provide access	Read \$STDIN ASCII string into array, 590
PROCINFO, 578	Read \$STDIN ASCII string into array
Process stack, read error	READ, 590 Read SETDINY ASCII string into arrow
HPERREAD, 356	Read \$STDINX ASCII string into array READX, 592
Process structure, abort entire user	Read error from process stack
QUITPROG, 589	HPERREAD, 356
Process, accept another CONTROL-Y signal	Read file
RESETCONTROL, 596	ready, 426
Process, change priority	Read logical record chronologically to data stack
GETPRIORITY, 304	FREADC, 259
Process, delete calling	Read logical record from current record pointer
TERMINATE, 624	FREADBACKWARD, 255
Process, receive mail from another	Read logical record from direct access disk file
RECEIVEMAIL, 594	FREADDIR, 261
Process, request PIN of parent	Read logical record from file to stack
FATHER, 106	FREAD, 252
Process, return CPU time	Read logical record randomly to data stack
PROCTIME, 584	FREADBYKEY, 257
Process, return source of activation	Read reverse capability
GETORIGIN, 303	FREADBACKWARD, 255
Process, send mail to another SENDMAIL, 600	Read user file label
Process, suspend	FREADLABEL, 263
SUSPEND, 621	READX
Process, suspend for specified time	Read \$STDINX ASCII string into array, 592
PAUSE, 572	Receive mail from another process
Processes, manage, 15	RECEIVEMAIL, 594 RECEIVEMAIL
PROCINFO	Receive mail from another process, 594
Access to process information, 578	Record output form MERGE program, specify
PROCTIME	MERGEOUTPUT, 504
Return CPU time for process, 584	Record pointer, move on tape/disk file
Program execution, capability check, 29	FSPACE, 278
Program, return to nonprivileged mode	Record, move from disk file to buffer
GETUSERMODE, 310	FREADSEEK, 265
Programmatic execution of command	Record, retrieve from SORT
COMMAND, 75	HPSORTOUTPUT, 441
HPCICOMMAND, 322	Record, write to User Logging
Programmatic sessions (PS)	WRITELOG, 632
Capability, 31	Records, how output from SORT program
Programming languages	SORTOUTPUT, 612
Mapping, 22	Records, how supplied to SORT program
PUTJCW Assign value of ICW in ICW table 707	SORTINPUT, 611
Assign value of JCW in JCW table, 585	Records, pass to SORT
0	HPSORTINPUT, 440
Q	Records, retrieve from MERGE
QUIT	HPMERGEOUTPUT, 415
Abort calling process, 588	Relative I/O record, deactivate
QUITPROG	FDELETE, 143
Abort entire user process structure, 589	Release extra data segment

Return error information for file I/O errors FREEDSEG, 266 Release SORT work area and end sort operation FCHECK, 107 HPSORTEND, 433 Return file label information of disk file Release work area and end merge FLABELINFO, 207 HPMERGEEND, 408 Return file name of first library Remove disk file HPFIRSTLIBRARY, 366 FRENAME, 272 Return format and conversion information Replace nondisplayable characters of string NLNUMSPEC, 556 NLREPCHAR, 558 Return from interrupt procedure Request KSAM access information FINTEXIT, 204 FGETKEYINFO, 200 Return information about user Request KSAM status information WHO, 629 FGETKEYINFO, 200 Return language dependent information Request PIN of parent process NLINFO, 541 FATHER, 106 Return numeric date information Request utility functions, 15 ALMANAC, 50 Required capabilities for intrinsic use, 29 Return PIN of child process RESETCONTROL GETPROCID, 307 Accept another CONTROL-Y signal, 596 Return plabel, NM procedure RESETDUMP HPLOADNMPROC, 405 Disable abort stack analysis facility, 597 Return program file name being executed Resources, system access, 15 HPMYPROGRAM, 421 Restore data stack and close scratch file Return program file name that called intrinsic SORTEND, 605 HPMYFILE, 419 Restore data stack and end merging Return program to nonprivileged mode MERGEEND, 498 GETUSERMODE, 310 Retrieve and print message if fatal error Return source of activation call for process SORTERRORMESS, 606 GETORIGIN, 303 Retrieve error message if fatal Return status for parent/child process HPMERGEERRORMESS, 409 GETPROCINFO, 308 Return system defined JCW value Retrieve error message if fatal error HPSORTERRORMESS, 435 GETJCW, 301 Retrieve message if fatal error Return system time MERGEERRORMESS, 499 CLOCK, 72 Retrieve record from SORT Return system timer information HPSORTOUTPUT, 441 TIMER, 625 Retrieve records from MERGE Return user-supplied information HPMERGEOUTPUT, 415 GETINFO, 299 Return access and status information for file Return volume information HPVOLINFO, 453 FGETINFO, 192 Return calendar date Return, Functional, 24 Returns information about a file CALENDAR, 63 Return CPU time for process FFILEINFO, 166 PROCTIME, 584 Returns message corresponding to FCHECK Return current date and time error number DATELINE, 92 FERRMSG, 165 Return current language ID RIN, determine process PIN that locked local LOCRINOWNER, 490 NLGETLANG, 539 Return current VUF RIN, lock global HP32208, 312 LOCKGLORIN, 486 Return depth of process error stack RIN. lock local HPERRDEPTH, 351 LOCKLOCRIN, 488

RIN, unlock global	SL procedure, unload compatibility mode
UNLOCKGLORIN, 627	UNLOADPROC, 626
RIN, unlock local	Software events, 28
UNLOCKLOCRIN, 628	Software interrupts, enable/disable
RINs, acquire local	FINTSTATE, 205
GETLOCRIN, 302	Software library trap handling procedure,
RINs, free from allocation to job	arm/disarm
FREELOCRIN, 268	XLIBTRAP, 640
Routine header, 17	Software traps, 28
	SORT operation end, release work area
S	HPSORTEND, 433
Scan and move character strings NLSCANMOVE, 560	SORT program, how records are output SORTOUTPUT, 612
Scratch file, close and restore data stack SORTEND, 605	SORT program, how records are supplied SORTINPUT, 611
SEARCH	SORT program, initiate
Search array for specified entry/name, 598	SORTINIT, 607
Search array for specified entry/name	SORT program, print statistics on \$STDLIST
SEARCH, 598	SORTSTAT, 613
Search JCW table and return value	SORT subsystem, initialize
FINDJCW, 202	HPSORTINIT, 436
Search String	SORT, pass records to
NLFINDSTR, 523	HPSORTINPUT, 440
Send mail to another process	SORT, retrieve record from
SENDMAIL, 600	HPSORTOUTPUT, 441
SENDMAIL	SORTEND
Send mail to another process, 600	Close scratch file and restore data stack, 605 SORTERRORMESS
Session information, access	
JOBINFO, 477	Retrieve and print message if fatal error, 606 SORTINIT
Session, initiate on specified terminal	Initiate SORT program, 607
STARTSESS, 617	SORTINPUT
Session, place in break mode	Specify how records are supplied to SORT
CAUSEBREAK, 69	program, 611
Set bits in stream JCW	SORTOUTPUT
SETJCW, 604	Specify how records are output from SORT
Set condition code for calling process HPSETCCODE, 430	program, 612
Set logical record pointer for disk file	SORTSTAT
FPOINT, 250	Print SORT program statistics on \$STDLIST
Set value of session-level variable	613
HPCIPUTVAR, 328	SORTTITLE
SETDUMP	Print version number/title on \$STDLIST, 614
Arm system debugger from process abort, 602	Source code extensibility, 17
SETJCW	Source of activation call for process, return
Set bits in stream JCW, 604	GETORIGIN, 303
Setting, define parameter bit, 21	Specify how records are output from SORT
shareable device, create file	program
HPFOPEN, 369	SORTOUTPUT, 612
Size, alter data segment	Specify how records are supplied to SORT
ALTDSEG, 52	program
SL procedure, load compatibility mode	SORTINPUT, 611
LOADPROC, 484	Specify record output from MERGE program

MERGEOUTPUT, 504	Syntax
Spooled device file, control operations	Format, 21
FDEVICECONTROL, 144	Intrinsic call description, 21
Stack trace, execute full	System access, services, 15
STACKDUMP, 615	System catalog error message, get or display
Stack, read logical record from file	HPERRMSG, 353
FREAD, 252	System debugger, arm call from process abort
STACKDUMP Evenue full stock trace 615	HPSETDUMP, 431
Execute full stack trace, 615 STARTSESS	System debugger, arm from process abort SETDUMP, 602
Initiate session on specified terminal, 617	System debugger, disarm from process abort
Statistics for SORT, print on \$STDLIST	HPRESETDUMP, 425
HPSORTSTAT, 442	System defined JCW value, return
Statistics, print MERGE on \$STDLIST	GETJCW, 301
HPMERGESTAT, 416	System resources, accessing, 15
Status for parent/child process, return	System supervisor (OP)
GETPROCINFO, 308	Capability, 30
Status information for KSAM file	System time, return
FGETKEYINFO, 200	CLOCK, 72
Status information returned, file	System timer information, return
FGETINFO, 192	TIMER, 625
Status parameter error, 25	System trap handling procedure, arm/disarm
String conversion, ASCII to EBCDIC	XSYSTRAP, 641
CTRANSLATE, 88	System-defined files, assign and create process
String conversion, EBCDIC to ASCII	CREATEPROCESS, 83
CTRANSLATE, 88	System-supplied procedures, 15
String conversion, EBCDIK to JIS CTRANSLATE, 88	Т
String conversion, JIS to EBCDIK	
CTRANSLATE, 88	Table search, return JCW value
String, convert ASCII to 16-bit binary	FINDJCW, 202
BINARY, 61	Tape file, move record pointer
String, translate from/to EBCDIC	FSPACE, 278 Tape, read logical record
NLTRANSLATE, 568	FREADBACKWARD, 255
Strings, compare of different length	Terminal, initiate specified session
NLKEYCOMPARE, 550	STARTSESS, 617
substracting dates, 334	TERMINATE
Subsystem break trap handling procedure,	Delete calling process, 624
arm/disarm	Intrinsic, 624
XCONTRAP, 638	Terminate access to a file
SUSPEND Sugmend a process CO1	FCLOSE, 118
Suspend a process, 621	Test mailbox status
Suspend a process SUSPEND, 621	MAIL, 496
Suspend calling process for time specified	Time and date, return
PAUSE, 572	DATELINE, 92
Switch register pointer	Time of day, format
SWITCHDB, 623	FMTCLOCK, 224
Switch to CM, get plabel	FMTDATE, 225 Time convert from character string to numeric
HPLOADCMPROCEDURE, 403	Time, convert from character string to numeric NLCONVCLOCK, 516
SWITCHDB	Time, format numeric as character string
Change DB register pointer, 623	NLFMTCLOCK 527

Time, format through language dependent	Capability, 30
template	User Logging facility, access OPENLOG, 570
NLFMTDATE, 531	
Time, return actual system	user logging facility, close access
CLOCK, 72	CLOSELOG, 73
TIMER	User Logging file, provide information
Return system timer information, 625	LOGINFO, 491
Title information, print on \$STDLIST	LOGSTATUS, 493
HPMERGETITLE, 418	User Logging memory buffer, flush contents
Title, print on \$STDLIST HPSORTTITLE, 444	FLUSHLOG, 222
	user logging transaction, mark beginning
MERGETITLE, 506	BEGINLOG, 59
SORTTITLE, 614 Transaction, mark beginning of user legging	user logging transaction, mark end
Transaction, mark beginning of user logging	ENDLOG, 102
BEGINLOG, 59 Translate string from/to EPCDIC	User Logging, write record
Translate string from/to EBCDIC	WRITELOG, 632
NLTRANSLATE, 568	User, return information about
Trap handling procedure, arm/disarm	WHO, 629
XARITRAP, 634	User-supplied information, return
XCONTRAP, 638	GETINFO, 299
XLIBTRAP, 640	Using
Trap, enable/disable HPENBLTRAP, 348	Itemnum and item pairs, 22
	USL file, change length
Trap, intrinsic error, 28	EXPANDUSLF, 104
TI	USL file, delete inactive entries CLEANUSL, 70
U	USL file, initialize to empty state
Unload target procedure	INITUSLF, 471
HPUNLOADCMPROCEDURE, 451	Utility functions, request, 15
UNLOADPROC	Othicy functions, request, 13
Dynamically unload compatibility mode SL procedure, 626	V
Unlock file, dynamically	Validate and parse file designator
FUNLOCK, 280	FPARSE, 247
Unlock global RIN	validating dates, 339
UNLOCKGLORIN, 627	Value of session-level variable, set
Unlock local RIN	HPCIPUTVAR, 328
UNLOCKLOCRIN, 628	Value returned, search JCW table
UNLOCKGLORIN	+INDJCW, 202
Intrinsic, 627	Value, retrieve session-level
Unlock global RIN, 627	HPCIGETVAR, 325
UNLOCKLOCRIN	Value, return system defined JCW
Intrinsic, 628	GETJCW, 301
Unlock local RIN, 628	Variable table, delete entry
Update logical record in disk file	HPCIDELETEVAR, 324
FUPDATE, 281	Variable value, retrieve
User defined command image, parse	HPCIGETVAR, 325
MYCOMMAND, 507	Variable, set value
User file label, read	HPCIPUTVAR, 328
FREADLABEL, 263	Version number, print on \$STDLIST
User file label, write	HPMERGETITLE, 418
FWRITELABEL, 291	MERGETITLE, 506
User logging (LG)	SORTTITLE, 614

Version, print on \$STDLIST HPSORTTITLE, 444

#### W

WHO
Return information about user, 629
Work area, release and end merge
HPMERGEEND, 408
Write file
ready, 426
Write logical record from stack to disk file
FWRITEDIR, 289
Write logical/physical record from stack to file
FWRITE, 283
Write record to User Logging file
WRITELOG, 632
Write user file label
FWRITELABEL, 291
WRITELOG

Write record to User Logging file, 632

#### X

### **XARITRAP**

Arm/disarm arithmetic trap handling procedure, 634
XCONTRAP
Arm/disarm subsystem break trap handling procedure, 638
XLIBTRAP
Arm/disarm software library trap handling procedure, 640
XSYSTRAP
Arm/disarm system trap handling procedure,

### Z

### **ZSIZE**

Alter DB to Z area of compatibility mode stack,  $642\,$